

# Hydraulic Hoist Model: APE-16

OMSU-160 205 bar PN: 681920

#### Introduction ► Feature

Rated line lift:	1,600 kg (3,527 lb ) single line at the top layer of rope
Line speed:	43 mpm / 141 fpm single line at the top layer of rope
Operation pressure:	205 bar ( 2,973 psi )with maximum back pressure on return line of 5 bar
Brake:	Multi-disc brake and counterbalance valve providing full 100% braking
Recommended wire rope:	10 mm ( 3/8" ) x 57 m ( 187' ) 1,960 N/mm² grade a minimum breaking strength of 69.8 KN required
Hydraulic system:	PTO/power take off unit driven pump

#### Unpacking

• Assembly	1pc
Counterbalance valve	1pc

#### Read this manual carefully

You should carefully read and understand this manual before operating it. Careless operation may result in personal injury hazards or property damage.

Information requesting or parts ordering

Please specify the followings information:


- · PN
- · Part description
- · Serial number
- Replacement part number
- $\cdot$  Quantity for each part

# **Installation**

Before using the winch, make sure all components have no corrosion or damaged; the environment should be clear and dry.

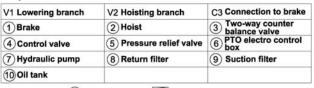
#### Mounting

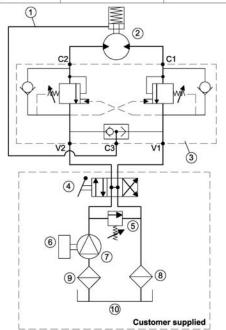
- · Hoist shall be mounted on a flat and hard surface.
- Hoist should be mounted as closed to center and as perpendicular as possible to the direction of the line pull.
- Wire rope shall be wound in an under-wound orientation only.



• Four (4) M12 , 8.8 grade w/76 N-m torque setting (maximum) high tensile steel bolts must be used in order to sustain the loads imposed on the winch mounting.

### ► Hydraulic System





#### <u>Warning</u>

- The rated line pull and speed are based on the first layer of rope on the drum.
- The rope winding on the drum shall remain 5 wraps from the drum.

# <u>Warranty</u>

Comeup Industries Inc. takes the responsibility for all parts and components to be free from defects in materials and workmanship appearing under normal use for one year from the date of purchase.

# Parts List

Item No.	Description	Part No.	Qty
1	Hydraulic motor kit for OMSU-160	882898	1
2	Motor fix plate kit	882903	1
3	Multi-disc brake kit	882905	1
4	Drum bushing	882931	2
5	Metallic gasket	882932	2
6	Drum kit	882909	1
7	Thimble	882934	1
8	1 <sup>st</sup> pinion kit	882911	1
9	1 <sup>st</sup> ring gear kit	882913	1
10	Gearbox fix plate kit	882914	1
11	Base plate kit	882915	2
12	Tie bar kit	882917	2

# **Assembly**

