

PARTS CATALOGUE EXPORT EDITION



NOVEMBER 2023 VERSION 1

WWW.TOUGHDOG.COM.AU



| TABLE OF CONTENTS | 2 |
|-------------------------------|----|
| LIMITED WARRANTY | 6 |
| TERMS & CONDITIONS | 6 |
| OUR HISTORY | 8 |
| BUILD & BUY ONLINE | 9 |
| AIR ASSIST | 13 |
| AIR BAGS | 13 |
| AIR BAG COMPONENTS | 14 |
| GVM UPGRADES | 20 |
| | |
| ASIA MOTORS | |
| ROCSTA | |
| DAEWOO | |
| MUSSO | |
| DAIHATSU | |
| F10, F20, F50, F60. INC. SCAT | |
| F25, F55, F65 | |
| FEROZA II | |
| FEROZA II | |
| F77, F87 PICK UP & TRAYBACK | |
| F70, F75/F80, F85/F77,F87 | |
| F73, F78 (COIL SPRINGS) | |
| FORD | |
| EVEREST | |
| UA | |
| UAII | 36 |
| UB EVEREST | 38 |
| EXPLORER | |
| BRONCO | 41 |
| F150 | 42 |
| F250 | |
| - 2003-2006 - 2016-2020 | |
| COURIER | |
| | |

| RANGER | 46 |
|-------------------------------------|----|
| PJ & PK, 2.5L & 3.0L | 46 |
| PX - PXII | |
| PXIII | |
| GVM UPGRADE | 52 |
| PXIII RAPTOR | 53 |
| P703 RANGER | |
| GVM UPGRADE | 56 |
| GREAT WALL | 57 |
| WINGLE, SAILOR | 57 |
| HOVER, SAFE, HAVAL | 58 |
| STEED | 59 |
| CANNON / P-SERIES | 60 |
| TANK | 62 |
| HOLDEN | 64 |
| FRONTERA | 64 |
| MB & MX | 64 |
| JACKAROO, ISUZU TROOPER | 65 |
| UBS13, 16, 52, 52l | |
| UBS16, 17, 52, 55 | 66 |
| JACKAROO, MONTEREY | 67 |
| UBS25, 26, 69, 73 | 67 |
| RODEO | 68 |
| KB4, KBD4 | 68 |
| TFS17, 54, 55, TFS25, 77 | 69 |
| RODEO & COLORADO | 70 |
| RA-RC | 70 |
| COLORADO | 72 |
| RG | |
| - 07/2012-06/2016 - 06/2016-2023 | |
| COLORADO 7 | |
| TRAILBLAZER | |
| | |
| HYUNDAI | |
| TERRACAN | |
| HP | 18 |



| ISUZU80 | LDV |
|---------------------------------------|-----------------------------------|
| D-MAX80 | D90 |
| RA, RC MY09-MY1180 | T60 |
| RT MY1282 | T60 MAX |
| - 05/2012-04/2016 & 4/2016-8/202082 | |
| RG MY1984 | MAHINDRA |
| - 4X2 MODEL86 | |
| GVM UPGRADE88 | THAR |
| MU-X90 | MAZDA |
| - 08/2014-07/202190 - 07/2021 ON92 | B2500, B2600, B4 |
| JEEP94 | PC, PD, PE, PG, PH |
| CHEROKEE94 | BT-50 |
| XJ LIMITED, SPORT94 | B2500, B3000 |
| GRAND CHEROKEE95 | UP, UR |
| WG, WJ & ZG95 | TF |
| WK296 | - 4X2 MODEL GVM UPGRADE |
| - 2011-201596 | GVM UPGRADE |
| WRANGLER97 | MERCEDES-BENZ |
| TJ97 | X-CLASS UTE |
| JK98 | MITSUBISHI |
| JL (EX RUBICON)99 | CHALLENGER |
| JT100 | PA |
| | LEAF REAR |
| LANDROVER101 | PA II (COIL REAR) |
| 80, 88 SWB, 109 LWB101 | CHALLENGER/PAJ |
| SERIES I, II, IIA & III101 | L200 4WD |
| DEFENDER 102 | MA, MB, MC, MD |
| 110 COUNTY102 | L300 4WD |
| 90 SERIES104 | SC, SD, SE, SF, SG, |
| 110, 130 SERIES106 | PAJERO/MONTER |
| DISCOVERY 108 | LEAF REAR |
| SERIES I108 | COIL REAR |
| SERIES II & III110 | |
| RANGE ROVER111 | NM-NX |
| CLASSIC111 | QE, QF |
| - NON AIR SUSPENSION111 | TRITON |
| - WITH AIR SUSPENSION112 | ME-MK |
| LADA113 | ML-MN |
| | мQ |
| | MR |

| D90 | 114 |
|---------------------------------|-----|
| T60 | 116 |
| T60 MAX | 118 |
| MAHINDRA | 120 |
| SCORPIO N | 120 |
| THAR | 121 |
| MAZDA | 123 |
| B2500, B2600, B4000 | |
| PC, PD, PE, PG, PH | 123 |
| BT-50 | 124 |
| B2500, B3000 | 124 |
| UP, UR | 126 |
| TF | |
| - 4X2 MODEL | |
| | |
| MERCEDES-BENZ | |
| X-CLASS UTE | 134 |
| MITSUBISHI | 136 |
| CHALLENGER | |
| PA | |
| LEAF REAR | |
| PA II (COIL REAR) | 137 |
| CHALLENGER/PAJERO SPORT. | 138 |
| L200 4WD | 140 |
| MA, MB, MC, MD | 140 |
| L300 4WD | 141 |
| SC, SD, SE, SF, SG, SH | 141 |
| PAJERO/MONTERO | |
| LEAF REAR | |
| COIL REAR | 143 |
| NM-NX | 144 |
| QE, QF | 146 |
| TRITON | |
| ME-MK | |
| ML-MN | 150 |
| мQ | |
| MR | |
| - 4X2 MODEL | 156 |



| NISSAN 158 | SSANGY |
|---|--------|
| NAVARA 158 | MU: |
| D21, D22158 | SUZUKI |
| D40 - 2.5L, 4.0L160 | JIM |
| D40 - 3.0L STX-550 V6162 | S |
| NP300164 | J |
| - COIL REAR | 0 |
| - COIL REAR (S5)166 - LEAF REAR168 | L |
| - 4X2 MODEL170 | S |
| PATHFINDER172 | |
| WNYD21, WHYD21172 | _ |
| R50173 | S |
| R51 2.5L, 4.0L174 | Μ |
| R51 3.0L V6175 | VITA |
| PATROL | II |
| MQ, MK176 | TOYOTA |
| GQ (Y60) 2" LIFT178 | FOR |
| GU (Y61) 2" LIFT WAGON180 | |
| GVM UPGRADE182 | 4RU |
| GQ, GU (Y60, Y61)184 | II |
| - 3" LIFT184 | II |
| - 4", 5", 6" LIFT186 | HIL |
| GQ/GU CAB CHASSIS188 | L |
| - (LEAF/LEAF)188 - (COIL/COIL)190 | - |
| - (COIL/LEAF)192 | Т |
| Y62194 | |
| - WITHOUT HBMC194 - WITH HBMC196 | • |
| TERRANO II | K |
| | G |
| RAM198 | |
| 1500 | |
| DS SERIES | 0 |
| | R |
| DT SERIES - NON AIR SUSPENSION200 GVM UPGRADE201 | INN |
| | IIVIN |
| 2500 SERIES202 | |

| SANGYONG | 204 |
|--|-----|
| MUSSO (INC SPORT UTE) | 204 |
| UZUKI | 206 |
| JIMNY | 206 |
| SN413 (JB33, 43, 48) | |
| JB74 | 208 |
| GVM UPGRADE | 210 |
| LJ50, LJ80, LJ81 | 214 |
| SIERRA SJ40 | 214 |
| MARUTI MG410 (NARROW TRACK) | 214 |
| SIERRA SJ50, SJ51, SJ70 | 215 |
| MARUTI MG410 (WIDE TRACK) | 215 |
| VITARA | 216 |
| INC GRAND VITARA & XL7 | |
| OYOTA | 217 |
| FORTUNER | |
| - 2004-12/2015 | |
| - 2015 ON | |
| 4RUNNER | |
| IFS/LEAF REAR | 220 |
| IFS/COIL REAR | 221 |
| HILUX | 222 |
| LEAF/LEAF | 222 |
| - 04/1979-1997 | 222 |
| TORSION BAR FRONT | |
| - 10/1988-1997 - 10/1997-2005 | |
| KUN26, GGN25R | |
| GUN125R, GUN126R, GGN125R | |
| - 4X4 | |
| - 4X4 | |
| - WORKMATE 4X2 HI RIDER GVM UPGRADE | |
| - 2WD WORKMATE | |
| ROGUE WIDEBODY | |
| INNOVA | |
| | |



| LANDCRUISER240 |
|-------------------------------------|
| 40, 42 SERIES240 |
| 45, 47 SERIES242 |
| 60, 61, 62 SERIES244 |
| 70 SERIES BUNDERA246 |
| 71, 74 SERIES247 |
| (HZJ71 & HZJ74)247 |
| 70, 73, 74 SERIES248 |
| 75 SERIES250 |
| 76 SERIES252 |
| 77 SERIES254 |
| 78 SERIES256 |
| - (WITH COIL SPRING)256 |
| 78, 79 SERIES258 |
| - (SINGLE CAB)258 |
| - (DUAL CAB) |
| |
| 80 & 105 SERIES266 |
| - (2") |
| - (4", 5", 6")270 |
| 100 SERIES272 |
| - (IFS)272 |
| 200 SERIES274 |
| - GX, GXL, VX274 |
| - SAHARA276 GVM UPGRADE 278 |
| 300 SERIES280 |
| - VX, GXL, GX, SAHARA, SAHARA ZX280 |
| - GR SPORT282 |
| GVM UPGRADE284 |
| PRADO286 |
| 95 SERIES286 |
| 120 SERIES288 |
| 150 SERIES290 |
| FJ CRUISER294 |
| RAV 4296 |
| TUNDRA297 |
| LICK LIPK LISK 55 56 297 |

| UAZ | 298 |
|----------------------|-----|
| UAZ, HUNTER, PATRIOT | 298 |
| VOLKSWAGEN | 299 |
| AMAROK | 299 |
| - 2010-2022 | |
| - 10/2022 ON | |
| ROCK DOG | 302 |
| PROMOTIONAL ITEMS | 304 |
| FITTING SHEET | 306 |
| CLAIM FORM | 307 |
| DISCLAIMER FORM | 308 |
| PURCHASE ORDER FORM | 309 |

LIMITED WARRANTY

TERMS & CONDITIONS



THIS WARRANTY IS PROVIDED BY 4 WAY SUSPENSION PRODUCTS PTY LTD, OF 14 DARLING STREET MARSDEN PARK, NSW, 2765, AUSTRALIA THROUGH ITS DEALERS AND AGENTS IN THE RELEVANT TERRITORY.

TERMS & CONDITIONS

Our goods come with guarantees that cannot be excluded under the Australian Consumer Law. You are entitled to a replacement or refund for a major failure and compensation for any other reasonably foreseeable loss or damage. You are also entitled to have the goods repaired or replaced if the goods fail to be of acceptable quality and the failure does not amount to a major failure.

The benefits under our limited warranty are in addition to other rights and remedies under applicable law in relation to the product. At 4 Way Suspension Products Pty Ltd, we want you to have complete confidence in each and every 4 Way product you own. That's why we back our products with a manufacturer's warranty.

ACCOUNTS

Account applications that are approved must comply with the following Term & Conditions.

- 1. All export orders must be prepaid before shipment.
- 2. Credit terms are 30 days from the end of the trading month.
- Credit will be suspended if payment is not made within the trading terms.
- 4. Unpaid accounts at 30 days will be placed on stop supply
- 5. If no credit arrangement exists, all goods must be prepaid before leaving 4 Way Suspension premises.
- If the applicant is a company, the Director's Guarantee must be completed by all relevant parties.

FREIGHT & INSURANCE

All prices are quoted Ex-Warehouse and do not include freight. Ownership of the goods passes to the buyer at the time they leave the 4 Way Suspension Premises, providing that payment has been made according to the applicable account terms. Unless specified otherwise, freight will be added to the total cost of goods using the Supplier's preferred freight company.

CREDIT & WARRANTY RETURNS

Goods for credit or exchange must be returned within fourteen (14) days of invoice date accompanied by a completed **Returns Form.** Goods returned for the purpose of warranty claim must also be accompanied by the returns form along with a copy of the customer invoice. Freight for returned goods can be arranged by the returning party or by 4 Way Suspension, but in both cases, the associated costs remain the responsibility of the returning party.

15% OF THE TOTAL VALUE OF THE RETURNED GOODS WILL
BE CHARGED IN THE EVENT THAT REPACKAGING IS REQUIRED

WARRANTY EXCLUSIONS

- 1. Parts that have been incorrectly installed.
- 2. Struts that have been assembled with the use of any tool other than hand tools (no rattle guns or impact tools)
- 3. Load bearing strut bushes that have been tightened while hanging. Strut bushes must be tightened while the vehicle is on the ground supporting its own weight.
- Interference between shock absorber and other suspension components.
- 5. Parts that have been involved in a motor vehicle accident or have been bent or have been physically damaged by impact of any kind.
- 6. Parts showing evidence of improper tightening of the mounting bolts causing parts to wear or bend.
- 7. Gripping tool marks (vice grips or multi grips) or any other tool made marks on the polished chrome section of the shock absorber shaft.
- 8. All parts subjected to abuse.
- 9. All parts used in racing or competition events of any description
- Fair wear & tear components (including bushings warranted for 12 months from date of purchase as a component of the shock absorber)
- Any special-order parts (in which case the warranty is limited to manufacturing defects)*
- 12. Parts fitted to vehicles weighing more than original GVM or the revised GVM specified by a Tough Dog GVM upgrade.

*Please Note: Any components built to a special order or specification outside the catalogue listings is covered by warranty limited to manufacturing defects. The manufacturer is unable to guarantee the suitability of components for an application for which has not been tested. Failure arising as a result of the application is excluded.

PROOF OF PURCHASE

A copy of proof of purchase by the retail customer must be attached to the claim including the kilometre reading at the time of fitment (if applicable). Each 4WD Suspension fitted must have a fitting sheet completed and kept on file by either the vehicle owner or the fitment centre performing the work. Failure to produce the fitting sheet may affect the warranty of the product. Warranty is limited to coverage of the original purchaser and is not transferrable with transfer of ownership of the vehicle.

LIMITED WARRANTY



TERMS & CONDITIONS

THIS WARRANTY IS PROVIDED BY 4 WAY SUSPENSION PRODUCTS PTY LTD, OF 14 DARLING STREET MARSDEN PARK, NSW, 2765, AUSTRALIA THROUGH ITS DEALERS AND AGENTS IN THE RELEVANT TERRITORY.

WARRANTY PERIODS

| PRODUCT | RECREATIONAL WTY | COMMERCIAL WTY |
|--------------------------------|----------------------------------|----------------------------------|
| 50MM RALPH & 45MM ADJUSTABLE | 4 Year/Unlimited KM | 3 Year/Unlimited KM |
| 35MM NITRO GAS SHOCKS | 3 Year/Unlimited KM | Not Applicable |
| FOAM CELL & 40MM ADJUSTABLE | 4 Year/Unlimited KM | 3 Year/Unlimited KM |
| RTC/EXT/SV DAMPERS | 4 Year/Unlimited KM | 3 Year/Unlimited KM |
| LEAF SPRINGS | 4 Year/Unlimited KM | 3 Year/Unlimited KM |
| COIL SPRINGS (UP TO 2") | 4 Year/Unlimited KM | 3 Year/Unlimited KM |
| COIL SPRINGS (ABOVE 2") | 3 Year/Unlimited KM | 3 Year/Unlimited KM |
| UPPER CONTROL ARMS | 4 Year/Unlimited KM | 3 Year/Unlimited KM |
| AIR ASSIST PRODUCTS | 4 Year/Unlimited KM | 3 Year/Unlimited KM |
| WIRELESS AIR ASSIST | 3 Year/Unlimited KM | 2 Year/Unlimited KM |
| GVM UPGRADES | 4 Year/Unlimited KM | 3 Year/Unlimited KM |
| RECOVERY EQUIPMENT | 3 Year material & manufacture | 3 Year material & manufacture |



DIY suspension fitment does not affect the warranty application or term as long as the following conditions are adhered to:

- 1. A fitting sheet is completed prior to the suspension being fitted and filed for later reference.
- 2. The above fitment sheet accurately and clearly includes bottom of rim to wheel arch measurements for all four corners of the vehicle both before and after fitment, as well as at the 500km check service.
- U-Bolts must be replaced at the time of fitment.
 U-Bolts are a 'stretch fit' item, and should not be torqued to tightness twice. Re-using U-Bolts puts the vehicle and occupants at risk.

WARRANTY LIMITS

4 Way Suspension Products Pty Ltd provides this product warranty which is limited to the repair or replacement of defective or faulty parts and does not include any costs incurred in labour for the removal or re-fitment of parts or damage incurred as a result of the product's fitment.









MAKING TRACKS SINCE 1985

Tough Dog has been "making tracks across the world" since 1985, and have grown rapidly as a result of the excellent reputation their quality gear commands. Today, Tough Dog products are sought after the world over, and the distribution network spans 41 countries around the world. With some of the harshest conditions right here in Australia to test out products, the gear that makes it to the market is a cut above the rest.

In 2018, Tough Dog took up residence in the new Headquarters in Marsden Park. Featuring dedicated spaces for Research & Development, Design & Manufacture, and Bulk Production, the new home of Tough Dog marks the beginning of a new chapter in our international story. Our efforts in the export market were also recognised, with 3 runner-up positions and a win in the WSABE Excellence in Export category.



BUILD & BUY ONLINE



HOW TO USE KIT BUILDER

STEP 1

SELECT YOUR 4WD

Find the right Tough Dog suspension kit for any application has never been easier than with our Online kit builder. Head to **www.toughdog.com.au/Kit-Builder**

Just choose the vehicle, accessories, and shock choice that you need, and the suitable kits will be displayed! It could not be easier. If you're in Australia, you can even order your kit online, and collect it from your local authorised Tough Dog Dealer.

WHATS YOUR 4WD?

MAKE

TOYOTA

MODE

HILUX

SERIE!

GUN125R

YEAR

2021

FRONT SETUP

BULL BAR + WINCH



STEP 2

SELECT WHAT IS YOUR REAR LOAD



LIGHT LOAD



MEDIUM LOAD



HEAVY LOAD

STEP 3

SELECT YOUR SHOCK



FOAM CELL



BIG BORE RALPH



ADJUSTABLE



BIG BORE ADJUSTABLE

STEP 4

ADD OPTIONAL ACCESSORIES



UPPER CONTROL ARMS



AIR ASSIST - AIR BAGS

STEP 5

FIND YOUR NEAREST DEALER

ENTER YOUR POSTCODE

2765

Your complete kit will be delivered to your local dealer.

SHOCK ABSORBER



FOAM CELL SHOCK



ADJUSTABLE SHOCK





SPECIFICATIONS

Bore Size: 40mm Rod Size: 18mm Outer Casing: 60mm

FEATURES

- Foam cell technology
- Twin tube design
- Hydraulic rebound stop
- High temperature all weather oil
- Reinforced welded mounting points
- Multi stage velocity sensitive valving

FEATURES

- 9 Stage adjustable settings
- Twin tube design
- Hydraulic rebound stop
- High temperature all weather oil
- Reinforced welded mounting points
- · Adjustable internal bypass with foam cell sleeve



BIG BORE ADJUSTABLE SHOCK

BIG BORE RALPH SHOCK







SPECIFICATIONS

Bore Size: 50mm Rod Size: 20mm Outer Casing: 70mm

FEATURES

- Foam cell technology
- Twin tube design
- Hydraulic rebound stop
- High temperature all weather oil
- Reinforced welded mounting points • Multi stage velocity sensitive valving

FEATURES

- 9 Stage adjustable settings
- Twin tube design
- Hydraulic rebound stop
- High temperature all weather oil
- Reinforced welded mounting points
- · Adjustable internal bypass with foam cell sleeve



YOU CAN COUNT ON!

COIL SPRINGS

Tough Dog Coil Springs are designed and manufactured in Australia to exacting standards to stand up to some of the harshest conditions found anywhere in the world.

Made from X5K spring steel, our coils are designed with less material while maintaining superior ride quality & load carrying characteristics. The spring retains its original memory even after heavy loading.

THE RESULT? A lighter, tougher coil that can handle just about anything you can throw at it.

- Shot Peened, Scragged and Load Tested for maximum durability
- Hot formed on precision mandrels to maintain spring memory
- Huge range of heights and load carrying options for most 4WD vehicles





LEAF SPRINGS

Designed in Australia, Tough Dog leaf springs offer a spring pack for just about any application you might require. Our springs are a proven performer in any situation.

Tough Dog leaf springs are a truly progressive rate leaf spring. Each leaf is set slightly higher than the leaf above so there is contact along the whole length of each leaf.

There are single stage and two stage springs available for different applications. Primary and secondary stage leaves ensure that the vehicle's ride remains uncompromised. As the spring is compressed under load, the heavier second stage leaves come into play to prevent excessive sag & remove high stresses from the primary stage.





VARYING LOAD? NO WORRIES!

Tough Dog airbags are designed to exacting standards to stand Up to some of the harshest conditions found anywhere in the world. If your load changes all the time, an 'Air Assist' suspension system could be for you. 'Air Assist' springs are specifically designed to level out and control the rear ride height of your vehicle.

- Eliminates Sway & Body Roll
- Guards Against Excessive Compression When Loaded
- Laser Cut & Powder Coated Brackets
- Zinc Plated Roll Plates Top & Bottom
- No Drill Fitting (most applications)
- 4 Year / Unlimited Kilometre Warranty





HEAVY DUTY RUBBER



5-100 PSI (Bellows) 5-60 PSI (Coil Insert)



NO DRILL FITTING



SUITS TOWING



SUITS HEAVY LOAD

BELLOW AIRBAGS

Tough Dog 'Air Assist' rubber bellow airbags are designed for leaf spring vehicles where the load constantly varies. Made from heavy duty rubber bellows with crimped end caps, these bellows will withstand the harshest environments found anywhere in the world.





COIL INSERT AIRBAGS

Tough Dog 'Air Assist' high density polyurethane airbags are designed for coil sprung vehicles to assist with varying loads and towing applications. The heavy duty polyurethane bags can handle up to 60psi of pressure.









| PART NO | QTY | DESCRIPTION | RRP |
|----------|-----|---|---------|
| | | AIR ASSIST COMPONENTS | |
| TDAP-001 | 1 | Bellow Hard Airline | \$70.00 |
| TDAP-002 | 1 | Poly Kit Soft Airline (5m) | \$35.00 |
| TDAP-003 | 1 | Split tubing for airline (5m) | \$20.00 |
| TDAP-004 | 1 | Poly Kit Bag of Parts | \$40.00 |
| TDAP-005 | 1 | Bellow Kit Bag of Parts | \$40.00 |
| TDAP-006 | 1 | Bellow Push to Connect Elbows | \$25.00 |
| TDAP-007 | 1 | Airline Mounting Bracket to Trailer Plug (Left) | \$20.00 |
| TDAP-008 | 1 | Airline Mounting Bracket to Trailer Plug (Right) | \$20.00 |
| TDAP-009 | 1 | Exhaust Heat Shield Kit | \$25.00 |
| TDAP-010 | 1 | Upper Spacer 25mm Spacer for Prado, MU-X, FJ, etc. | \$30.00 |
| TDAP-011 | 1 | GU, GQ Patrol / 80, 100, 200 Series LandCruiser / 50mm LS / Convert SH to Raised | \$30.00 |
| TDAP-012 | 1 | 79 Series LandCruiser - convert STD to raised (TDAA-121) | \$65.00 |
| TDAP-015 | 1 | Replacement Bag For TDAA-001, 021, & 031 (Bag #46183) | \$180.0 |
| TDAP-016 | 1 | Replacement Bag For TDAA-002 (Bag #46159) | \$140.0 |
| TDAP-017 | 1 | Replacement Bag For TDAA-003 & 019 (Bag #48181) | \$180.0 |
| TDAP-018 | 1 | Replacement Bag For TDAA-004, 008, 011, 014, & 017 (Bag #46176) | \$180.0 |
| TDAP-019 | 1 | Replacement Bag For TDAA-005 (Bag #46185) | \$180.0 |
| TDAP-020 | 1 | Replacement Bag For TDAA-006 (Bag #46186) | \$180.0 |
| TDAP-021 | 1 | Replacement Bag For TDAA-007, 016, 022, 023 (Bag #46178) | \$180.0 |
| TDAP-022 | 1 | Replacement Bag For TDAA-009 (Bag #46187) | \$180.0 |
| TDAP-023 | 1 | Replacement Bag For TDAA-010 (Bag #46184) | \$180.0 |
| TDAP-024 | 1 | Replacement Bag For TDAA-012 (Bag #46188) | \$180.0 |
| TDAP-025 | 1 | Replacement Bag For TDAA-013 (Bag #46182) | \$180.0 |
| TDAP-026 | 1 | Replacement Bag For TDAA-015 & 030 (Bag #46189) | \$180.0 |
| TDAP-027 | 1 | Replacement Bag For TDAA-018 (Bag #46161) | \$140.0 |
| TDAP-028 | 1 | Replacement Bag For TDAA-020 (Bag #46181) | \$180.0 |
| TDAP-029 | 1 | Replacement Bag For TDAA-101-113, 126, & 131 (Bag #58437) | \$380.0 |
| TDAP-030 | 1 | Replacement Bag For TDAA-114, 116, & 130 (Bag #58439) | \$380.0 |
| TDAP-031 | 1 | Replacement Bag For TDAA-115 & 121 (Bag #58343) | \$440.0 |
| TDAP-032 | 1 | Replacement Bag For TDAA-117, 118, 119, 120, 122, 123, 124, 125, & 134 (Bag #58407) | \$380.0 |
| TDAP-033 | 1 | Airline Mounting Bracket to Trailer Plug (universal mount) | \$25.00 |
| TDAP-034 | 1 | 50mm upper Spacer - OD 104mm x ID20mm x L50mm | \$30.00 |
| TDAP-035 | 1 | Replacement Bag For TDAA-024, 025 (Bag #48179) | \$190.0 |
| TDAP-036 | 1 | Upper/Lower spacer to suit TDAA-025, 024, 023, 022, 014, & 004 | \$40.00 |
| TDAP-037 | 1 | Replacement Bag For TDAA-027, 028 (Bag #48178) | \$190.0 |
| TDAP-038 | 1 | Replacement Wireless Air Control Unit | \$430.0 |





TDAP-001Bellows Hard Airline



TDAP-002 5m Soft Airline Poly Kit



TDAP-003 5m Splittubing for Airline



TDAP-007Left Airline Mounting
Bracket to Trailer Plug



TDAP-033 Universal Airline Mounting Bracket to Trailer Plug



TDAP-008Right Airline Mounting
Bracket to Trailer Plug



TDAP-036 Spacer



TDAP-034 50mm Spacer



TDAP-011 Spacer



TDAP-009 Exhaust Shield



TDAP-012 Bracket for LC79 Convert STD to Raised (TDAA-121)



TDAP-031Bellow
Replacement Bag
for TDAA-115 &121



TDAP-015Coil
Replacement Bag
for TDAA-001 & 021

ACCESSORIES



TORSION BARS

Tough Dogs Performance 4WD Torsion Bars offer a spring rate that is aproximately 30% higher than OEM torison bars. Optimise your 4WD's ride and handling characteristics with quality torsion bars from Tough Dog.



PANHARD RODS

Adjustable panhard rods allow the axle to be re-centred under the vehicle after the height has been modified. Tough Dog panhard rods are bent from a single solid bar for strength, and are adjustable to cover a broad range of vehicle heights.



PINS & SHACKLES



Greasable pins and shackles help protect the bushes from premature wear because of the ingress of dirt and grit. Greasable components are particularly important to vehicles exposed to outback dust or high salt level environments like boat ramps and beach driving.

U-BOLT KITS





When U-bolts are tightened to secure the leaf pack in the vehicle from factory, the metal is stretched as a normal part of this process. It is important that U-bolts be replaced when a suspension system is changed, as a stretched U-bolt has lost its integral strength. Tough Dog U-bolts are manufactured using high tensile steel & are designed with the correct length of thread for larger, heavy duty leaf spring packs.

URETHANE BUSHES & SPACERS




Tough Dog urethane is stronger than rubber components and has greater longevity and resistance to deterioration from chemical exposure. Urethane bushes respond well to greasing during operation, and are created to retain flexibility for ride comfort.

Replacement urethane bushes are available for all Tough Dog leaf springs as well as for a range of other suspension bushing locations in vehicles.

ACCESSORIES





BRAKE HOSES

Extended brake lines become a requirement for larger lift vehicles to prevent damage from stretching the existing lines. Tough Dog offer a brake line solution in both a tradition rubber style as well as a steel braided line for improved brake pedal response and feel.

STRUT TOPS

Strut Tops are available separately for most modern vehicles. These units are suitable for use with Tough Dog product and with original manufacturers struts as well.



FITTING KITS

Tough Dog pays close attention to the fit and finish of every complete solution. We have a range of fitting brackets and vehicle specific components. Check out our complete catalogue listing for components to suit your vehicle.



TDSP-008 TDSK-021 TDSP-004-2

STEERING DAMPERS



Quality steering components go a huge way to alleviating driver fatigue. Rough and unforgiving road surfaces can transfer through the wheels and Up to the steering wheel.

If you're constantly fighting to keep the vehicle on track, eventually that effort will take its toll. Tough Dog Steering Dampers are on your side when it comes to taming steering shimmy and shake.




EXT

The Tough Dog EXT Steering Damper is our affordable, heavy duty replacement damper. Featuring a 35mm internal bore and our Foam Cell insert, this damper will give you control and feeling back in your steering set up.



RTC

The 'Return-to-Centre' damper is designed to re-centre your steering and help reduce shimmy and shake caused by rough road surfaces, reducing driver fatigue and increasing vehicle control.



XHD RTC

These dampers are designed for vehicles with greater than 100mm of lift running large diameter or aggressive tyres. These dampers come with all necessary brackets.



SV

The 'SV' damper offers users the ability to adjust the damping force to suite driving style and vehicle requirements. Available for most live axle vehicles, and Up to 150mm lift in some applications.





UPPER CONTROL ARMS

Tough Dog front upper control arms have been designed to restore OEM wheel alignment targets and cam-bolt settings for both camber and caster.

- Fixed length and position design guards against accidental misalignment during offroad use.
- Slimline tube design and ball joint housing to maximize clearance.
- Chromoly steel ball joint
- 1020 Grade Forged Bushing & Ball Joint Housings for high strength.
- Heavy Duty, High flex style bushing design requires no lubrication and maximizes bushing life.

- Factory brake line mounting locations included.
- Designed to accept OEM components as replacements if needed.





IMPROVED CLEARANCE



HEAVY DUTY
HIGH FLEX BUSHING



1020 GRADE FORGED HOUSING



CHROMOLY BALL JOINTS



CORRECTS CASTER & CAMBER

CASTOR CORRECTION

Castor is the angle to which the steering pivot axis is tilted forward or rearward from vertical, as viewed from the side. When a vehicle is lifted, the castor angle is adversely affected because of the change in the angles of the front radius arms.

Tough Dog provide a range of products to adjust camber from two degrees through to seven degrees to ensure a reliable straight steering feel is maintained at any lift height provided in the Tough Dog range.



Camber adjustment on live axle LandCruisers and Patrols can require an offset camber pin to be fitted. Available in 0.5, 0.75, and 1 degree of offset, these pins can help eliminate excessive and uneven tyre wear.





GVM UPGRADES



CARRY MORE - SAFELY & LEGALLY



The allowable payload on most modern 4WDs seems great on paper, but gets quickly eaten up when accessories, gear and passengers get loaded in.

Remaining under the vehicles Gross Vehicle Mass (GVM) can seem like an impossible feat.

Tough Dog Suspension is a recognised Second Stage Manufacturer (SSM) which allows us to develop and federally certify components to increase your vehicle's GVM. Maximise your allowable payload without risking your roadworthiness!

Each complete GVM kit has been extensively tested to ensure ADR compliance is maintained.



PRE-REGISTRATION

Certification of your GVM upgrade will occur on either a Federal or State level, depending on whether the vehicle has been registered or not.



When the GVM upgrade is completed prior to the first registration, the certification is done at a Federal level, and remains constant regardless of where in Australia the vehicle is registered. When you collect and drive your new vehicle for the first time - it will be recognised as a Tough Dog upgraded vehicle.

VS

POST-REGISTRATION

Both Pre-Registration and Post-Registration kits must be supplied and installed through an authorised Tough Dog GVM installer.



If your vehicle is already registered, you're still able to take advantage of our GVM upgrade kits - Post Registration kits contain the same components as their pre-registration brothers, but require an additional signoff by a state engineer. Your local Tough Dog GVM approved dealer can help with certification.



SAFETY & PERFORMANCE BY DESIGN

Federal approval for GVM upgrades requires rigorous testing to ensure that the vehicle performs as well or better than when it left the original manufacturer. You can be sure that your Tough Dog GVM will stop and handle well, even with the increased load on board. Depending on the vehicle, testing is required for:

- **1. Finite Element Analysis (FEA) testing:** A check of the maximum load carrying capacity of the vehicle's axles.
- **2. Brake Testing:** Laden and Unladen brake testing as well as testing under partial system failure to comply with ADR35/06.
- **3. ESC Testing:** If required, this test ensures that the ESC system's response is the same or better than the original vehicle.









Every GVM kit comes complete with everything required, including necessary certification paperwork.

4 YEAR WARRANTY*

- Specially Appointed Installers
- Complete Peace of Mind

FIND YOUR NEAREST DEALER AT WWW.TOUGHDOG.COM.AU/DEALERLOCATOR

CONTACT OUR DEDICATED TEAM: ENQUIRY@4WAYSUSPENSION.COM.AU



GVM UPGRADES



GVM UPGRADES CAN ONLY BE ORDERED THROUGH A TOUGH DOG APPROVED GVM DEALER PORTAL

WHAT IS A GVM UPGRADE?

The GVM, or Gross Vehicle Mass of any vehicle is the weight in kg that the manufacturer has specified as being the maximum that the vehicle can weigh when fully loaded. Tough Dog GVM upgrades allow a vehicle to be certified to carry a greater amount than the original manufacturer, without breaching applicable ADRs or laws.

GVM upgrades for new vehicles are undertaken at the Second Stage of Manufacture (SSM) to the vehicle (after the First Stage of Manufacture) and are only certifiable by the Federal Government via the Department of Infrastructure, Transport, Regional Development and Communications.



VEHICLE & ACCESSORIES



CARGO



DRIVER & PASSENGERS



GROSS VEHICLE MASS

FEDERAL OR STATE APPROVAL

PRE OR POST REGISTRATION

You can upgrade the GVM of a vehicle using either Federal approval or state based approval, depending on whether the vehicle has been registered or not. If the vehicle has never been registered, Federal approval can be applied, the GVM kit comes complete with an additional compliance plate which will be fixed to the vehicle.

If the vehicle is already registered, the evidence used in Federal compliance is used in conjunction with a vehicle inspection by an authorised state engineer to certify the vehicle. Federal compliance cannot be achieved on a vehicle that has already been registered.

SAFETY FIRST NEVER OVERLOAD YOUR VEHICLE

YOU MUST NOT EXCEED THE MAXIMUM CERTIFIED GVM

ALWAYS BE AWARE OF:

Fitment of a GVM Kit MUST be carried out by an Authorised Tough Dog fitting facility.

DIY fitment or fitment by a non-authorised fitting station will result in the kit not achieving certification.

FRONT & REAR AXLE LOADS:

The maximum load applied to the individual axles must not be exceeded. Tough Dog GVM kits specify the maximum axle loading in both the front and rear acles, the owner or operator is responsible to ensure the vehicle so as not to exceed the maximum rating per axle.

TYRE LOAD RATINGS:

Tyres fitted to the vehicles MUST meet or exceed the original tyre load ratings to remain compliant. Compliance is the responsibily of the owner or operator.

MINIMUM PAYLOAD

Some Tough Dog GVM kits specify a minimum payload that the vehicle must achieve. This is a requirement of the kit. Compliance testing is carried out to a minimum (unladen) and maximum (laden) weights.

The weight of the vehicle must fall within that window to remain compliant.





ASIA MOTORS

07/1993-2000 NO SPRING AVAILABLE



| FRONT | | | | | | |
|----------------------------------|-------------|-----|----------|----|----|--|
| CONTENT | DESCRIPTION | QTY | PART NO | R | RP | |
| NITROGEN GAS - SHOCK ABSORBER | | | | | | |
| • | OE Height | 2 | BD1102T | \$ | Ea | |
| | 50mm Lift | 2 | BD1104T | \$ | Ea | |
| 40MM ADJUSTABLE - SHOCK ABSORBER | | | | | | |
| | OE Height | 2 | BM401102 | \$ | Ea | |
| 8 | 50mm Lift | 2 | BM401104 | \$ | Ea | |

| REAR | | | | | |
|----------------------------------|-------------|-----|----------|-----|----|
| CONTENT | DESCRIPTION | QTY | PART NO | RRP | |
| NITROGEN GAS - SHOCK ABSORBER | | | | | |
| 0 | OE Height | 2 | BD1364T | \$ | Ea |
| | 50mm Lift | 2 | BD1366T | \$ | Ea |
| 40MM ADJUSTABLE - SHOCK ABSORBER | | | | | |
| | OE Height | 2 | BM401364 | \$ | Ea |
| 8 | 50mm Lift | 2 | BM401366 | \$ | Ea |

| STEERING DAMPER | | | | | |
|-----------------|-----------------|---|--------|----|----|
| | Steering Damper | 1 | SD5700 | \$ | Ea |

| FRONT INDIVIDUAL COMPONENTS | | | | | | |
|-----------------------------|------------------------------|---|----------|----|----|--|
| | Urethane shackle bush kit | 1 | TDUK-001 | \$ | Kt | |
| \cap | U-Bolt Kit | 2 | TDUB-001 | \$ | Kt | |

| REAR INDIVIDUAL COMPONENTS | | | | | | | |
|----------------------------|------------------------------|---|----------|----|----|--|--|
| | Urethane shackle bush kit | 1 | TDUK-001 | \$ | Kt | | |
| \bigcap | U-Bolt Kit | 2 | TDUB-001 | \$ | Kt | | |

| FRONT REPLACEMENT BUSHES (QTY PER SHOCK) | | | | | | | | |
|--|---------------------|---|--------|----|----|--|--|--|
| | Fits top pin | 2 | TW959 | \$ | Ea | | | |
| | Fits bottom eyering | 1 | 404702 | \$ | Ea | | | |

| REAR REPLACEMENT BUSHES (QTY PER SHOCK) | | | | | |
|---|------------------------------|---|--------|----|----|
| | Fits top & bottom eyering | 2 | 404702 | \$ | Ea |





07/1998-2002 EST. LIFT FRONT: 35MM | REAR: 35MM

| FRONT | | | | | | | | | |
|---------|--|-----|-------------|----|-----|--|--|--|--|
| CONTENT | DESCRIPTION | QTY | PART NO | | RRP | | | | |
| NI | ROGEN GAS - S | НО | CK ABSORBER | | | | | | |
| | Up to 35mm Lift | 2 | BD2057T | \$ | Ea | | | | |
| BD20 | BD2057T Is to be fitted to all applicationswhere a gas or adjustable shock is fitted to the rear | | | | | | | | |

| REAR | | | | | | | | |
|----------|----------------|-----|-----------------|----|-----|--|--|--|
| CONTENT | DESCRIPTION | QTY | PART NO | F | RRP | | | |
| NIT | ROGEN GAS - SI | 100 | CK ABSORBER | | | | | |
| <u> </u> | OE Height | 2 | BD1104T | \$ | Ea | | | |
| | 35mm Lift | 2 | BD1105T | \$ | Ea | | | |
| | 40MM ADJUSTA | ABI | LE - SHOCK ABSC | RB | ER | | | |
| | OE Height | 2 | BM401104 | \$ | Ea | | | |
| 8 | 35mm Lift | 2 | BM401105 | \$ | Ea | | | |

| TORSION BARS | | | | | | | |
|--------------|---|-------------|--|----|----|--|--|
| | 26mm/1040mm | 1 | 4WTB-1800 | \$ | Pr | | |
| - Er | Adjust Torsion Bars ansure an minium of 60m | fter m c | fitting shocks Iroop is maintained. | | | | |

| COIL SPRINGS | | | | | | |
|--------------|---------------------|---|---------|----|----|--|
| MIAAAA | 0-300kg load | 1 | TDC100 | \$ | Pr | |
| | CONSTANT 300kg load | 1 | TDC100H | \$ | Pr | |

| FRONT REPLACEMENT BUSHES (QTY PER SHOCK) | | | | | | | |
|--|---------------------|---|--------|----|----|--|--|
| | Fits top pin | 2 | TW959 | \$ | Ea | | |
| | Fits bottom eyering | 1 | 412772 | \$ | Ea | | |

| REAR REPLACEMENT BUSHES (QTY PER SHOCK) | | | | | | | | |
|---|---------------------|---|--------|----|----|--|--|--|
| | Fits top pin | 2 | TW959 | \$ | Ea | | | |
| | Fits bottom eyering | 1 | 404702 | \$ | Ea | | | |



DAIHATSUF10, F20, F50, F60. INC. SCAT

08/1975-1984 NO SPRING AVAILABLE



| FRONT | | | | | | | | | |
|-------------------------------|-------------|-----|----------------|-----|----|--|--|--|--|
| CONTENT | DESCRIPTION | QTY | PART NO | R | RP | | | | |
| NITROGEN GAS - SHOCK ABSORBER | | | | | | | | | |
| <u> </u> | OE Height | 2 | BD1364T | \$ | Ea | | | | |
| | 50mm Lift | 2 | BD1366T | \$ | Ea | | | | |
| | 40MM ADJUST | ABI | E - SHOCK ABSO | RBI | ER | | | | |
| | OE Height | 2 | BM401364 | \$ | Ea | | | | |
| 8 | 50mm Lift | 2 | BM401366 | \$ | Ea | | | | |

| REAR | | | | | | | |
|----------|----------------|------------|----------------|-----|----|--|--|
| CONTENT | DESCRIPTION | QTY | PART NO | RF | RP | | |
| NIT | ROGEN GAS - SI | 100 | CK ABSORBER | | | | |
| a | OE Height | 2 | BD1366T | \$ | Ea | | |
| | 50mm Lift | 2 | BD1382T | \$ | Ea | | |
| • | 40MM ADJUSTA | 4BI | E - SHOCK ABSC | RBE | R | | |
| | OE Height | 2 | BM401366 | \$ | Ea | | |
| 8 | 50mm Lift | 2 | BM401382 | \$ | Ea | | |

| FRONT INDIVIDUAL COMPONENTS | | | | | | |
|-----------------------------|---|---|----------|----|----|--|
| | Urethane shackle bush kit excluding F50 | 1 | TDUK-019 | \$ | Kt | |
| | Urethane shackle bush kit -F50 only | 1 | TDUK-020 | \$ | Kt | |
| \bigcap | U-Bolt kit | 2 | TDUB-027 | \$ | Kt | |

| REAR INDIVIDUAL COMPONENTS | | | | | | |
|----------------------------|---|---|----------|----|----|--|
| | Urethane shackle bush kit excluding F50 | 1 | TDUK-019 | \$ | Kt | |
| | Urethane shackle bush kit - F50 only | 1 | TDUK-020 | \$ | Kt | |
| \bigcap | U-Bolt kit | 2 | TDUB-027 | \$ | Kt | |

| FRONT RI | EPLACEMENT BU | SH | ES (QTY PER SHO | OCK) | |
|----------|---------------------------|----|-----------------|------|----|
| | FIts top & bottom eyering | 2 | 404702 | \$ | Ea |

| REAR RE | PLACEMENT BUS | SHE | ES (QTY PER SHO | CK) | |
|---------|---------------------------|-----|-----------------|-----|----|
| | FIts top & bottom eyering | 2 | 404702 | \$ | Ea |





| FRONT | | | | | | | |
|----------|----------------|-----|----------------|----|----|--|--|
| CONTENT | DESCRIPTION | QTY | PART NO | R | RP | | |
| NI | TROGEN GAS - S | HO | CK ABSORBER | | | | |
| <u> </u> | OE Height | 2 | BD1366T | \$ | Ea | | |
| | 50mm Lift | 2 | BD1382T | \$ | Ea | | |
| | 40MM ADJUST | ABI | E - SHOCK ABSO | RB | ER | | |
| | OE Height | 2 | BM401366 | \$ | Ea | | |
| 8 | 50mm Lift | 2 | BM401382 | \$ | Ea | | |

| REAR | | | | | | | | |
|--------------|-------------------------------|-----|----------------|------|----|--|--|--|
| CONTENT | DESCRIPTION | QTY | PART NO | RRP | | | | |
| NIT | NITROGEN GAS - SHOCK ABSORBER | | | | | | | |
| & | OE Height | 2 | BD1400T | \$ | Ea | | | |
| | 50mm Lift | 2 | BD1441T | \$ | Ea | | | |
| • | 40MM ADJUST | ABI | E - SHOCK ABSC | RBER | 2 | | | |
| | OE Height | 2 | BM401400 | \$ | Ea | | | |
| 8 | 50mm Lift | 2 | BM401441 | \$ | Ea | | | |

| FRONT INDIVIDUAL COMPONENTS | | | | | |
|-----------------------------|------------------------------|---|----------|----|----|
| | Urethane shackle bush kit | 1 | TDUK-002 | \$ | Kt |
| \cap | U-Bolt kit | 2 | TDUB-027 | \$ | Kt |

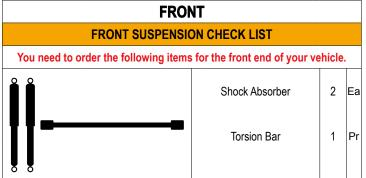
| REAR INDIVIDUAL COMPONENTS | | | | | |
|----------------------------|------------------------------|---|----------|----|----|
| | Urethane shackle bush kit | 1 | TDUK-023 | \$ | Kt |
| \bigcap | U-Bolt kit | 2 | TDUB-027 | \$ | Kt |

| FRONT RE | EPLACEMENT BU | SH | ES (QTY PER SHO | DCK) | |
|----------|---------------------------|----|-----------------|------|----|
| | Fits top & bottom eyering | 2 | 404702 | \$ | Ea |

| REAR REPLACEMENT BUSHES (QTY PER SHOCK) | | | | | |
|---|------------------|---|--------|----|----|
| | Fits top eyering | 1 | 404702 | \$ | Ea |
| | Fits bottom pin | 2 | TW959 | \$ | Ea |







| FRONT SUSPENSION CHECK LIST | | | | | | |
|--|-------------|----------------|-----|----|--|--|
| You need to order the following items for the front end of your vehicle. | | | | | | |
| | | Shock Absorber | 2 | Ea | | |
| | - | Torsion Bar | 1 | Pr | | |
| CONTENT | DESCRIPTION | E PART NO | RRF | • | | |
| | | | | | | |

| CONTENT | DESCRIPTION | QTY | PART NO | RRI | P | | | |
|-------------------------------|--|-----|---------|-----|----|--|--|--|
| NITROGEN GAS - SHOCK ABSORBER | | | | | | | | |
| | 40mm Lift | 2 | BD2057T | \$ | Ea | | | |
| BD205 | BD2057T Is to be fitted to all applicationswhere a gas or adjustable shock is fitted to the rear | | | | | | | |

| REAR | | | | | | | |
|---|-------------------|---|----|--|--|--|--|
| REAR SUSPENSION CHECK LIST | | | | | | | |
| You need to order the following items for the rear end of your vehicle. | | | | | | | |
| | Shock Absorber | 2 | Ea | | | | |
| | Leaf Spring | 2 | Ea | | | | |
| | Urethane Bush kit | 1 | Kt | | | | |
| | U-Bolt | 2 | Kt | | | | |
| - - ! ! | | | | | | | |

| CONTENT | DESCRIPTION | QTY | PART NO | RRP | | | |
|-------------------------------|--------------|-----|----------------|-----|----|--|--|
| NITROGEN GAS - SHOCK ABSORBER | | | | | | | |
| <u> </u> | OE Height | 2 | BD1102T | \$ | Ea | | |
| | 40mm Lift | 2 | BD1104T | \$ | Ea | | |
| | 40MM ADJUSTA | BI | E - SHOCK ABSO | RBE | R | | |
| | OE Height | 2 | BM401102 | \$ | Ea | | |
| 8 | 40mm Lift | 2 | BM401104 | \$ | Ea | | |

| TORSION BARS | | | | | | |
|---|-------------|---|-----------|----|----|--|
| | 26mm/1093mm | 1 | 4WTB-0197 | \$ | Pr | |
| Adjust Torsion Bar after fitting shocks - Ensure a minimum of 60mm droop is maintained. | | | | | | |

| LEAF SPRINGS | | | | | | | |
|--------------|---|---|-----|----|----|--|--|
| | 0-300kg load | 2 | T67 | \$ | Ea | | |
| | Check width of leaf springs when ordering. T67 Leaf Springs have a width of 60mm | | | | | | |

| REAR INDIVIDUAL COMPONENTS | | | | | | |
|----------------------------|------------------------------|---|----------|----|----|--|
| | Urethane Shackle bush kit | 1 | TDUK-003 | \$ | Kt | |
| \cap | U-Bolt kit | 2 | TDUB-027 | \$ | Kt | |

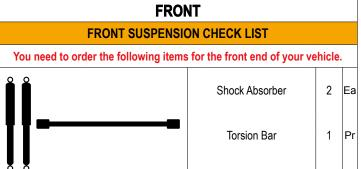
| FRONT REPLACEMENT BUSHES (QTY PER SHOCK) | | | | | | |
|--|---------------------|---|--------|----|----|--|
| | Fits top pin | 2 | TW959 | \$ | Ea | |
| | Fits bottom eyering | 1 | 412772 | \$ | Ea | |

| REAR REPLACEMENT BUSHES (QTY PER SHOCK) | | | | | |
|---|---------------------|---|--------|----|----|
| | Fits top pin | 2 | TW959 | \$ | Ea |
| | Fits bottom eyering | 1 | 404702 | \$ | Ea |



FRONT: 40MM | REAR: 40MM

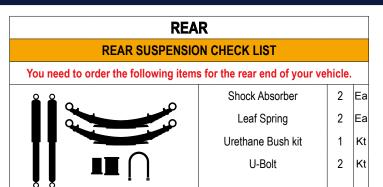




| CONTENT | DESCRIPTION | QTY | PART NO | RF | RP | | | |
|-------------------------------|---|-----|---------|----|----|--|--|--|
| NITROGEN GAS - SHOCK ABSORBER | | | | | | | | |
| | Up to 40mm Lift | 2 | BD2057T | \$ | Ea | | | |
| BD205 | BD2057T Is to be fitted to all applicationswhere a gas or adjustable shock is fitted to the rear | | | | | | | |

| CONTENT | DESCRIPTION | QTY | PART NO | R | RRP | | | |
|-------------------------------|-----------------|-----|---------|----|-----|--|--|--|
| NITROGEN GAS - SHOCK ABSORBER | | | | | | | | |
| | Up to 40mm Lift | 2 | BD2057T | \$ | Ea | | | |

| TORSION BARS | | | | | | |
|--------------|---|---|-----------|----|----|--|
| | 26mm/1093mm | 1 | 4WTB-0197 | \$ | Pr | |
| - En | Adjust Torsion Bar after fitting shocks - Ensure a minimum of 60mm droop is maintained. | | | | | |



| CONTENT | DESCRIPTION | QTY | PART NO | RR | P | | |
|-------------------------------|--------------|-----|----------------|------|----|--|--|
| NITROGEN GAS - SHOCK ABSORBER | | | | | | | |
| ٥ | OE Height | 2 | BD1005T | \$ | Ea | | |
| | 40mm Lift | 2 | BD1007T | \$ | Ea | | |
| | 40MM ADJUSTA | BI | E - SHOCK ABSO | RBEI | R | | |
| | OE Height | 2 | BM401005 | \$ | Ea | | |
| 8 | 40mm Lift | 2 | BM401007 | \$ | Ea | | |

| LEAF SPRINGS | | | | | | |
|---|--------------|---|-----|----|----|--|
| | 0-300kg load | 2 | T76 | \$ | Ea | |
| Check width of leaf springs when ordering. T76 Leaf Springs have a width of 70mm | | | | | | |

| REAR INDIVIDUAL COMPONENTS | | | | | | | |
|----------------------------|------------------------------|---|----------|----|----|--|--|
| | Urethane Shackle bush kit | 1 | TDUK-022 | \$ | Kt | | |
| \cap | U-Bolt kit | 2 | TDUB-027 | \$ | Kt | | |

| FRONT REPLACEMENT BUSHES (QTY PER SHOCK) | | | | | |
|--|---------------------|---|--------|----|----|
| | Fits top pin | 2 | TW959 | \$ | Ea |
| | Fits bottom eyering | 1 | 412772 | \$ | Ea |

| REAR REPLACEMENT BUSHES (QTY PER SHOCK) | | | | | |
|---|-----------------------|---|-------|----|----|
| | Fits top & bottom pin | 4 | TW959 | \$ | Ea |



DAIHATSU ROCKY F77, F87 PICK UP & TRAYBACK 11/86-93 EST. LIFT FRONT: NO SPRING AVAILABLE



| FRONT | | | | | | | |
|-------------------------------|-------------|-----|----------------|-----|----|--|--|
| CONTENT | DESCRIPTION | QTY | PART NO | R | RP | | |
| NITROGEN GAS - SHOCK ABSORBER | | | | | | | |
| <u> </u> | OE Height | 2 | BD1102TB | \$ | Ea | | |
| | 40mm Lift | 2 | BD1104TB | \$ | Ea | | |
| | 40MM ADJUST | ABI | E - SHOCK ABSO | RBI | ĒR | | |
| | OE Height | 2 | BM401102 | \$ | Ea | | |
| 8 | 40mm Lift | 2 | BM401104 | \$ | Ea | | |

| REAR | | | | | | | | |
|-------------------------------|--------------|-----|----------------|----|-----|--|--|--|
| CONTENT | DESCRIPTION | QTY | PART NO | ŀ | RRP | | | |
| NITROGEN GAS - SHOCK ABSORBER | | | | | | | | |
| <u> </u> | OE Height | 2 | BD1400T | \$ | Ea | | | |
| | 40mm Lift | 2 | BD1441T | \$ | Ea | | | |
| | 40MM ADJUSTA | ABI | E - SHOCK ABSO | RB | ER | | | |
| | OE Height | 2 | BM401400 | \$ | Ea | | | |
| 8 | 40mm Lift | 2 | BM401441 | \$ | Ea | | | |

| FRONT INDIVIDUAL COMPONENTS | | | | | | |
|-----------------------------|---|---|----------|----|----|--|
| | Urethane Shackle bush kit | 1 | TDUK-002 | \$ | Kt | |
| Λ | U-Bolt kit D/S (1 kit req. exc F77, F87 - 2 kits req) | 1 | TDUB-002 | \$ | Kt | |

| F | REAR INDIVIDUAL | C | OMPONENTS | |
|---|---|---|-----------|----------|
| | Urethane Shackle bush kit exc. F77, F87 | 1 | TDUK-003 | \$ Kt |

| FRONT REPLACEMENT BUSHES (QTY PER SHOCK) | | | | | | | |
|--|---------------------|---|--------|----|----|--|--|
| | Fits top pin | 2 | TW959 | \$ | Ea | | |
| | Fits bottom eyering | 1 | 404702 | \$ | Ea | | |

| REAR REPLACEMENT BUSHES (QTY PER SHOCK) | | | | | | |
|---|------------------|---|--------|----|----|--|
| | Fits bottom pin | 2 | TW959 | \$ | Ea | |
| | Fits top eyering | 1 | 404702 | \$ | Ea | |



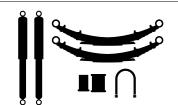
ROCKY F70, F75/F80, F85/F77,F87 06/1984-1993 - F70, F75 | 06/1984-1989 - F80, F85



FRONT

FRONT SUSPENSION CHECK LIST

You need to order the following items for the front end of your vehicle.



| • | | | |
|------------------------------|---|----|--|
| Shock Absorber | 2 | Ea | |
| Leaf spring | 2 | Ea | |
| Urethane Bush kit | 1 | Kt | |
| U-Bolt (Depending on Series) | 2 | Kt | |
| | | | |

| CONTENT | DESCRIPTION | QTY | PART NO | RRP | | | | |
|----------|-------------------------------|-----|----------------|------|---|--|--|--|
| NIT | NITROGEN GAS - SHOCK ABSORBER | | | | | | | |
| <u> </u> | OE Height | 2 | BD1102TB | \$ E | а | | | |
| | 40mm Lift | 2 | BD1104TB | \$ E | а | | | |
| | 40MM ADJUSTA | λBI | E - SHOCK ABSC | RBER | | | | |
| | OE Height | 2 | BM401102 | \$ E | а | | | |
| ŏ | 40mm Lift | 2 | BM401104 | \$ E | а | | | |

| LEAF SPRINGS (LWB) | | | | | |
|--|--------------------------|----|---------|----|----|
| مر يه | 40mm Lift | 1 | T65-LH | \$ | Ea |
| | - Except F77, F8 | 1 | T65-RH | \$ | Ea |
| Please note 1 left hand & right hand side leaf spring pack should be ordered | | | | | |
| | LEAF SPRIN | GS | (SWB) | | |
| مر به | 40mm Lift | 1 | T65C-LH | \$ | Ea |
| | - Except F77, F8 -SWB | 1 | T65C-RH | \$ | Ea |
| Please note 1 left hand & right hand side leaf spring pack should be ordered | | | | | |

| FRONT INDIVIDUAL COMPONENTS | | | | | | |
|-----------------------------|---|---|----------|----|----|--|
| | Urethane Shackle bush kit | 1 | TDUK-002 | \$ | Kt | |
| \cap | U-Bolt kit D/S (1 kit req. exc F77, F87 - 2 kits req) | 1 | TDUB-002 | \$ | Kt | |
| \cap | U-Bolt kit P/S (1 kit req, exc F77,F87 - Not req) | 1 | TDUB-027 | \$ | Kt | |

| FRONT REPLACEMENT BUSHES (QTY PER SHOCK) | | | | | | |
|--|---------------------|---|--------|----|----|--|
| | Fits top pin | 2 | TW959 | \$ | Ea | |
| | Fits bottom eyering | 1 | 404702 | \$ | Ea | |

| REAR | | | | | | | | |
|---|-------------------|---|----|--|--|--|--|--|
| REAR SUSPENSION CHECK LIST | | | | | | | | |
| You need to order the following items for the rear end of your vehicle. | | | | | | | | |
| | Shock Absorber | 2 | Ea | | | | | |
| | Leaf spring | 2 | Ea | | | | | |
| | Urethane Bush kit | 1 | Kt | | | | | |
| | U-Bolt | 2 | Kt | | | | | |

| CONTENT | DESCRIPTION | QTY | PART NO | RR | Р | | |
|---------|----------------------------------|-----|----------|----|----|--|--|
| NIT | NITROGEN GAS - SHOCK ABSORBER | | | | | | |
| ٥ | OE Height | 2 | BD1400T | \$ | Ea | | |
| | 40mm Lift | 2 | BD1104T | \$ | Ea | | |
| | 40MM ADJUSTABLE - SHOCK ABSORBER | | | | | | |
| | OE Height | 2 | BM401400 | \$ | Ea | | |
| 8 | 40mm Lift | 2 | BM401104 | \$ | Ea | | |

| LEAF SPRIN | GS | (LWB) | |
|---|----|-------|----------|
| 0-300kg Loa - Except F77, F8 -LWB | 2 | T64 | \$ Ea |

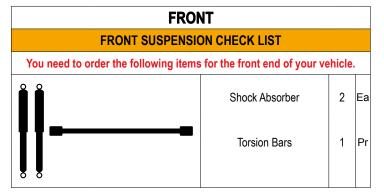
| LEAF SPRIN | GS | (SWB) | |
|--|----|-------|----------|
| 0-300kg load - Except F77, F8 -SWB | 2 | T64M | \$ Ea |

| REAR INDIVIDUAL COMPONENTS | | | | | | |
|----------------------------|---|---|----------|----|----|--|
| | Urethane Shackle bush kit exc. F77, F87 | 1 | TDUK-003 | \$ | Kt | |
| \cap | U-Bolt kit | 2 | TDUB-027 | \$ | Kt | |

| REAR REPLACEMENT BUSHES (QTY PER SHOCK) | | | | | | |
|---|------------------|---|--------|----|----|--|
| | Fits bottom pin | 2 | TW959 | \$ | Ea | |
| | Fits top eyering | 1 | 404702 | \$ | Ea | |







| REAR | | | | | | |
|---|----------------|---|----|--|--|--|
| REAR SUSPENSION CHECK LIST | | | | | | |
| You need to order the following items for the rear end of your vehicle. | | | | | | |
| ii 33 | Shock Absorber | 2 | Ea | | | |
| | Coil Springs | 1 | Pr | | | |
| 88 | | | | | | |

| CONTENT | DESCRIPTION | QTY | PART NO | RR | Р |
|--|-----------------|-----|----------|----|----|
| ı | FOAM CELL - SHO | Ck | ABSORBER | | |
| | 40mm Lift | 2 | FC42019B | \$ | Ea |
| Adjust Torsion Bar after fitting shocks - Ensure a minimum of 60mm droop is maintained. | | | | | |

| CONTENT | DESCRIPTION | QTY | PART NO | RRP |
|---------|----------------|-----|----------------|-------|
| F | OAM CELL - SHO | Ck | ABSORBER | |
| | 40mm Lift | 2 | FC41184 | \$ Ea |
| | 40MM ADJUSTA | ABI | E - SHOCK ABSO | RBER |
| 8 | 40mm Lift | 2 | BM401184 | \$ Ea |

| TORSION BARS | | | | | | |
|--|-------------|---|-----------|----|----|--|
| | 26mm/1093mm | 1 | 4WTB-0198 | \$ | Pr | |
| Adjust Torsion Bar after fitting shocks - Ensure a minimum of 60mm droop is maintained. | | | | | | |

| COIL SPRINGS | | | | | | |
|--------------|--------------|---|--------|----|----|--|
| | 0-300kg load | 1 | TDC066 | \$ | Pr | |

| FRONT REPLACEMENT BUSHES (QTY PER SHOCK) | | | | | | |
|--|---------------------|---|--------|----|----|--|
| | Fits top pin | 2 | TW959 | \$ | Ea | |
| | Fits bottom eyering | 1 | 412772 | \$ | Ea | |

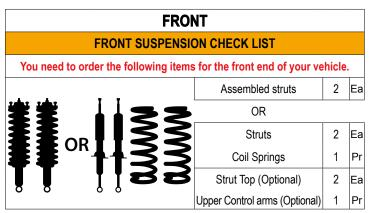
| REAR REPLACEMENT BUSHES (QTY PER SHOCK) | | | | | | |
|---|---------------------|---|--------------|----|----|--|
| | Fits top pin | 2 | TW959 | \$ | Ea | |
| | Fits bottom eyering | 2 | 4W-SPF420-02 | \$ | Ea | |



THIS PAGE IS INTENTIONALLY BLANK







| REAR | | | | | | | |
|--------------------------------------|--------------------------------|--------|----|--|--|--|--|
| REAR SUSPENSION | REAR SUSPENSION CHECK LIST | | | | | | |
| You need to order the following item | s for the rear end of your ve | hicle. | | | | | |
| ii >> | Shock Absorber | 2 | Ea | | | | |
| | Coil Springs | 1 | Pr | | | | |
| | Coil Insert Airbags (Optional) | 1 | Kt | | | | |
| | >- | | | | | | |

| CONTENT | DESCRIPTION | QTY | PART NO | RRP | | | |
|------------------------------|------------------------------------|------|------------------------------|-------------|--|--|--|
| ASSEMBLED STRUTS - FOAM CELL | | | | | | | |
| Assemble | ed struts are made up of | :1 x | strut, 1 x coil 1 x strut to | р | | | |
| | Un to Ctool har | 1 | MAZ-007-LH | s Ea | | | |
| | Up to Steel bar | 1 | MAZ-007-RH | Ф Еа | | | |
| _ | With bar & winch | 1 | MAZ-008-LH | -\$ Ea | | | |
| * | | 1 | MAZ-008-RH | \$ Ea | | | |
| 3 | ASSEMBLED STRUTS - 40MM ADJUSTABLE | | | | | | |
| • | Assembled struts are m | nade | up of: 1 x strut, 1 x coil 1 | x strut top | | | |
| | Un to Ctool har | 1 | MAZ-005-LH | s Ea | | | |
| ŭ | Up to Steel bar | 1 | MAZ-005-RH | Ф Еа | | | |
| | With har 9 winch | 1 | MAZ-006-LH | ¢ | | | |
| | With bar & winch | 1 | MAZ-006-RH | \$ Ea | | | |

| CONTENT | DESCRIPTION | QTY | PART NO | RRP | | | | |
|---------|----------------------------|-----|----------------|-------|--|--|--|--|
| F | FOAM CELL - SHOCK ABSORBER | | | | | | | |
| ° | Up to 40mm Lift | 2 | FC43013 | \$ Ea | | | | |
| | 40MM ADJUSTA | BI | E - SHOCK ABSO | RBER | | | | |
| 8 | Up to 40mm Lift | 2 | BM403013 | \$ Ea | | | | |

| STRUT - FOAM CELL | | | | | | |
|-------------------|---|-------------------------|----------|------|----|--|
| I | Up to 40mm Lift - Strut Only/ No Coil/ No Strut top | 2 | FC404500 | \$ E | Ēa | |
| I | STRUT - | STRUT - 40MM ADJUSTABLE | | | | |
| | Up to 40mm Lift - Strut Only/ No Coil/ No Strut top | 2 | BM404500 | \$ E | Ēa | |

| COIL SPRINGS | | | | | | |
|--------------|------------------|---|----------|----|----|--|
| MILLAAA | Up to Steel bar | 1 | TDC452 | \$ | Pr | |
| | With bar & winch | 1 | TDC452HL | \$ | Pr | |

| COIL SPRINGS | | | | | |
|--------------|---------------------|---|---------|----|----|
| MIAAAA | 0-300kg load | 1 | TDC453 | \$ | Pr |
| | CONSTANT 300kg load | 1 | TDC453L | \$ | Pr |





TDAS-002

\$

Κt

| FRONT | | | | | | | |
|-------------------|--------------------|-----|----------|-----|----|--|--|
| CONTENT | DESCRIPTION | QTY | PART NO | RRP | | | |
| UPPER CONTOL ARMS | | | | | | | |
| UU | Upper Control Arms | 1 | TDCA-003 | \$ | Pr | | |

Fitment of Tough Dog Upper Control arms to vehicles that have lifts fitted greater than 50mm may suffer from premature ball joint failure due to droop lengths. The use of strut spacers may also affect the performance and longevity of the UCA ball joint due to the limitations of the spherical bearing housing being breached or bound at full suspension droop. There will be no warranty either expressed or implied if the vehicle is used out of legal driving conditions that will include, but is not limited to, jumping of the vehicle.

| REAR | | | | | | | |
|--|---------------------------------------|-----|----------|----|----|--|--|
| CONTENT | DESCRIPTION | QTY | PART NO | R | RP | | |
| | AIR ASSIST - COIL INSERT | | | | | | |
| | Coil Insert Bag - OEM Height | 1 | TDAA-014 | \$ | Kt | | |
| | Coil Insert Bag - 40mm Lift Height | 1 | TDAA-004 | \$ | Kt | | |
| Note: Separate Air Assist components can be viewed on page 14. | | | | | | | |

AIR ASSIST - COIL INSERT WIRELESS AIR SYSTEM

Wireless Air System

Suits Coil Insert Airbags

| UPPER CONTROL ARMS - REF | L/ | ACEMENT COMPO | NE | NTS |
|--|----|---------------|----|-----|
| Bush Kit to fit one UCA - for TDCA-003 | 1 | TDSK-003 | \$ | Ea |
| Ball joint kit to fit one UCA - for TDCA-003 | 1 | TDSK-004 | \$ | Ea |

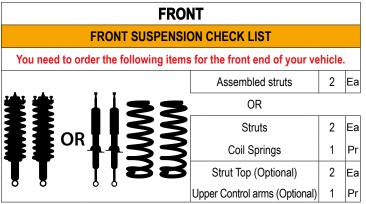
| FRONT INDIVIDUAL COMPONENTS | | | | | |
|-----------------------------|-----------|---|----------|----|----|
| ·F·O | Strut Top | 2 | MAZ-4051 | \$ | Ea |

| FRONT REPLACEMENT BUSHES (QTY PER SHOCK) | | | | | | |
|--|---------------------|---|----------|----|----|--|
| | Fits bottom eyering | 1 | ADJ00305 | \$ | Ea | |

| REAR REPLACEMENT BUSHES (QTY PER SHOCK) | | | | | |
|---|---------------------|---|----------|----|----|
| | Fits bottom eyering | 1 | ADJ00312 | \$ | Ea |







| CONTENT | DESCRIPTION | QΤΥ | PART NO | RRP | | | | |
|--|------------------------|-----|------------------------------|--------------|--|--|--|--|
| ASSEMBLED STRUTS - FOAM CELL | | | | | | | | |
| Assembled struts are made up of: 1 x strut, 1 x coil 1 x strut top | | | | | | | | |
| | No Assessaries | 1 | FOR-007-LH | ¢ 5- | | | | |
| | No Accessories | 1 | FOR-007-RH | -\$ Ea | | | | |
| _ | With bar / bar & winch | 1 | FOR-008-LH | ф Г - | | | | |
| | | 1 | FOR-008-RH | \$ Ea | | | | |
| 3 | ASSEMBLED ST | RU | TS - 40MM ADJUS | STABLE | | | | |
| • | Assembled struts are m | ade | up of: 1 x strut, 1 x coil 1 | x strut top | | | | |
| | No Assessment | 1 | FOR-005-LH | -\$ Ea | | | | |
| Č | No Accessories | 1 | FOR-005-RH | -\$ Ea | | | | |
| | Mith has / has 9 winsh | 1 | FOR-006-LH | e 5- | | | | |
| | With bar / bar & winch | 1 | FOR-006-RH | \$ Ea | | | | |

| | STRUT - FO | ΑN | I CELL | | |
|---|---|----|----------|----|----|
| I | Up to 40mm Lift - Strut Only/ No Coil/ No Strut top | 2 | FC404520 | \$ | Ea |
| | STRUT - 40MM ADJUSTABLE | | | | |
| | Up to 40mm Lift - Strut Only/ No Coil/ No Strut top | 2 | BM404520 | \$ | Ea |

| | COIL SPE | RIN | IGS | |
|-----|--|-----|---------|----------|
| | 40mm Lift-No Accessories | 1 | TDC1006 | \$ Pr |
| WWW | 40mm Lift with Steel Bar or bar & Winch | 1 | TDC1007 | \$ Pr |

| REAR | | | | | | | |
|---------------------------------------|------------------------------|-------|----|--|--|--|--|
| REAR SUSPENSION CHECK LIST | | | | | | | |
| You need to order the following items | for the front end of your ve | hicle | | | | | |
| ii >> | Shock Absorber | 2 | Ea | | | | |
| | Coil Springs | 1 | Pr | | | | |
| Coil Insert Airbags (Optional) | | | | | | | |

| CONTENT | DESCRIPTION | QTY | PART NO | RRP | | | |
|----------------------------|-----------------|-----|----------------|-------|--|--|--|
| FOAM CELL - SHOCK ABSORBER | | | | | | | |
| ٥ | Up to 40mm Lift | 2 | FC43013 | \$ Ea | | | |
| . | 40MM ADJUSTA | λBI | E - SHOCK ABSC | RBER | | | |
| 8 | Up to 40mm Lift | 2 | BM403013 | \$ Ea | | | |

| COIL SPRINGS | | | | | | |
|--------------|---------------------|---|---------|----|----|--|
| MIAAAA | 0-300kg load | 1 | TDC453 | \$ | Pr | |
| | CONSTANT 300kg load | 1 | TDC453L | \$ | Pr | |





| FRONT | | | | | | | | | | |
|---------|--------------------|------|----------|----|-----|--|--|--|--|--|
| CONTENT | DESCRIPTION | QTY | PART NO | | RRP | | | | | |
| | UPPER CONTOL | . AF | RMS | | | | | | | |
| UU | Upper Control Arms | 1 | TDCA-003 | \$ | Pr | | | | | |

Fitment of Tough Dog Upper Control arms to vehicles that have lifts fitted greater than 50mm may suffer from premature ball joint failure due to droop lengths. The use of strut spacers may also affect the performance and longevity of the UCA ball joint due to the limitations of the spherical bearing housing being breached or bound at full suspension droop. There will be no warranty either expressed or implied if the vehicle is used out of legal driving conditions that will include, but is not limited to, jumping of the vehicle.

| REAR | | | | | | | | | |
|------------|--|------|----------|-------|--|--|--|--|--|
| CONTENT | DESCRIPTION | QTY | PART NO | RRP | | | | | |
| | AIR ASSIST - COII | _ IN | SERT | | | | | | |
| | Coil Insert Bag - Standard Height | 1 | TDAA-014 | \$ Kt | | | | | |
| | Coil Insert Bag - 40mm lift | 1 | TDAA-004 | \$ Kt | | | | | |
| Note: Sepa | Note: Separate Air Assist components can be viewed on page 14. | | | | | | | | |

AIR ASSIST - COIL INSERT WIRELESS AIR SYSTEM

| UPPER CON | TROL ARMS - REPLA | CEI | MENT COMP | ONENTS |
|-----------|---|-----|-----------|--------|
| | Bush Kit to fit one UCA - for TDCA-003 | 1 | TDSK-003 | \$ Ea |
| | Ball joint kit to fit one UCA - for TDCA-003 | 1 | TDSK-004 | \$ Ea |

| F | RONT INDIVIDUAL CO | OMI | PONENTS | |
|----------|--------------------|-----|----------|----------|
| 1 | Strut Top | 2 | FOR-4520 | \$ Ea |
| | Bump Stop & Boot | 2 | DB170/B | \$ Ea |

Note: Purchasing the Strut Top (FOR-4520) will require use of the original bumpstop and boot or purchase of a replacement bumpstop and boot (DB170/B) Contact 4Way Suspension to discuss.

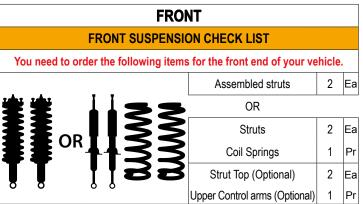
| Bush Kit to fit one UCA - for TDCA-003 | 1 | TDSK-003 | \$ Ea | a | Wireless Air System | 1 | TDAS-002 | ¢ | Kt |
|---|---|----------|-------|---|---------------------------|---|----------|---|----|
| Ball joint kit to fit one UCA - for TDCA-003 | 1 | TDSK-004 | \$ Ea | a | Suits Coil Insert Airbags | ' | 1DA3-002 | φ | Κί |
| | | | | | | | | | |

| FRONT REPLACEMENT BUSHES (QTY PER SHOCK) | | | | | | |
|--|---------------------|---|----------|----|----|--|
| Ì | Fits bottom eyering | 1 | ADJ00306 | \$ | Ea | |

| REAR RE | PLACEMENT BUSHE | S (| QTY PER SHO | OCK) | |
|---------|---------------------|-----|-------------|------|---|
| | Fits bottom eyering | 1 | ADJ00312 | \$ E | а |







| | | Up | per Control arms (Optiona | al) 1 | Pr | | | | | |
|----------|--------------------------|-------|-------------------------------|---------|-----|--|--|--|--|--|
| CONTENT | DESCRIPTION | QΤΥ | PART NO | RR | Р | | | | | |
| A | SSEMBLED STRU | TS | - FOAM CELL | | | | | | | |
| Assemble | ed struts are made up of | : 1 x | strut, 1 x coil 1 x strut to | р | | | | | | |
| | No Accessories | 1 | FOR-021 | \$ | Ea | | | | | |
| | Steel Bar | 1 | FOR-013 | \$ | Ea | | | | | |
| | Bar & Winch | 1 | FOR-014 | \$ | Ea | | | | | |
| 3 | 40MM ADJUSTABLE | | | | | | | | | |
| • | Assembled struts are m | ade | up of: 1 x strut, 1 x coil, 1 | x strut | top | | | | | |
| | No Accessories | 1 | FOR-022 | \$ | Ea | | | | | |
| O | Steel Bar | 1 | FOR-009 | \$ | Ea | | | | | |
| | Bar & Winch | 1 | FOR-010 | \$ | Ea | | | | | |

| | STRUT - FOAM CELL | | | | | | | | |
|---|---|-----|---------------|----|----|--|--|--|--|
| I | Up to 40mm Lift - Strut Only/ No Coil/ No Strut top | 2 | FC404934 | \$ | Ea | | | | |
| I | STRUT - | 40I | MM ADJUSTABLE | | | | | | |
| | Up to 40mm Lift - Strut Only/ No Coil/ No Strut top | 2 | BM404934 | \$ | Ea | | | | |

| COIL SPI | RIN | IGS | |
|-------------------------------------|-----|---------|----------|
| 40mm Lift - No Accessories | 1 | TDC1067 | \$ Pr |
| 40mm Lift with Steel Bar | 1 | TDC1063 | \$ Pr |
| 40mm Lift with Steel Bar & Winch | 1 | TDC1064 | \$ Pr |

| REAR | | | | | | | | | |
|---------------------------------------|--------------------------------|--------|----|--|--|--|--|--|--|
| REAR SUSPENSION | REAR SUSPENSION CHECK LIST | | | | | | | | |
| You need to order the following items | for the front end of your ve | hicle. | | | | | | | |
| ii >> | Shock Absorber | 2 | Ea | | | | | | |
| | Coil Springs | 1 | Pr | | | | | | |
| iiss | Coil Insert Airbags (Optional) | 1 | Kt | | | | | | |

| CONTENT | DESCRIPTION | QTY | PART NO | RRP |
|---------|-----------------|-----|-----------------|-------|
| F | FOAM CELL - SHO | Ck | ABSORBER | |
| | Up to 40mm Lift | 2 | FC43048 | \$ Ea |
| | 40MM ADJUSTA | ABI | LE - SHOCK ABSO | RBER |
| 8 | Up to 40mm Lift | 2 | BM403048 | \$ Ea |

| COIL SPRINGS | | | | | | | | |
|--------------|---------------------|---|---------|----|----|--|--|--|
| MILLAAA | 0-300kg load | 1 | TDC1080 | \$ | Pr | | | |
| | CONSTANT 300kg load | 1 | TDC1081 | \$ | Pr | | | |





TDAS-002

Κt

| FRONT | | | | | | | | | | |
|---------|--------------------|------|----------|-------|--|--|--|--|--|--|
| CONTENT | DESCRIPTION | QTY | PART NO | RRP | | | | | | |
| | UPPER CONTOL | . AF | RMS | | | | | | | |
| UU | Upper Control Arms | 1 | TDCA-013 | \$ Pr | | | | | | |

Fitment of Tough Dog Upper Control arms to vehicles that have lifts fitted greater than 50mm may suffer from premature ball joint failure due to droop lengths. The use of strut spacers may also affect the performance and longevity of the UCA ball joint due to the limitations of the spherical bearing housing being breached or bound at full suspension droop. There will be no warranty either expressed or implied if the vehicle is used out of legal driving conditions that will include, but is not limited to, jumping of the vehicle.

| | REAR | | | | | | | | |
|------------|--|-----|----------|-------|--|--|--|--|--|
| CONTENT | DESCRIPTION | QTY | PART NO | RRP | | | | | |
| | AIR ASSIST - COIL INSERT | | | | | | | | |
| 4 | Coil Insert Bag - Standard Height | 1 | TDAA-032 | \$ Kt | | | | | |
| | Coil Insert Bag - 40mm lift 1 TDAA-033 \$ K | | | | | | | | |
| Note: Sepa | Note: Separate Air Assist components can be viewed on page 14. | | | | | | | | |

| UPPER CON | TROL ARMS - REPLA | CEI | MENT COMP | ONENTS |
|-----------|---|-----|-----------|--------|
| | Bush Kit to fit one UCA - for TDCA-013 | 1 | TDSK-028 | \$ Ea |
| | Ball joint kit to fit one UCA - for TDCA-013 | 1 | TDSK-029 | \$ Ea |

| F | FRONT INDIVIDUAL COMPONENTS | | | | | | | | |
|--------------------------------|-----------------------------|---|---------|----|----|--|--|--|--|
| Strut Top 2 FOR-4934 \$ | | | | | | | | | |
| | Bump Stop & Boot | 2 | DB190/B | \$ | Ea | | | | |

Note: Purchasing the Strut Top (FOR-4934) will require use of the original bumpstop and boot or purchase of a replacement bumpstop and boot (DB190/B) - Contact 4Way Suspension to discuss.

AIR ASSIST - COIL INSERT WIRELESS AIR SYSTEM

Wireless Air System

Suits Coil Insert Airbags

| REAR RE | REPLACEMENT BUSHES (QTY PER SHOCK) | | | | | |
|---------|------------------------------------|---|----------|----|----|--|
| | Fits bottom eyering | 1 | ADJ00312 | \$ | Ea | |





| FRONT | | | | | | REAR | | | | | | |
|---------|-----------------|-----|----------|----|-----|------|---------|-----------------|-----|------------|----|-----|
| CONTENT | DESCRIPTION | QTY | PART NO | F | RRP | | CONTENT | DESCRIPTION | QTY | PART NO | F | RRP |
| ı | FOAM CELL - SHO | оск | ABSORBER | | | | | FOAM CELL - SH | OCŁ | (ABSORBER | | |
| | Up to 40mm Lift | 2 | FC41450B | \$ | Ea | | | Up to 40mm Lift | 2 | FC41446 | \$ | Ea |

INSTALLATION NOTE

The "Limited" comes standard with (self levelling) air shocks.

These can be retained or removed as desired.

If the (self levelling) air shocks are removed, the self levelling indicator light in the dash will turn on and off intermittently. The air hoses should be sealed off and fastened to the chassis for later use if needed. **The Air Compressor MUST be turned off.**The switch is located in the left rear inspection console.

If futher electrical work is required, please consult an automotive electrican.





| FRONT | | | | | | | | | | |
|----------|-----------------|-----|-----------------|-----|----|--|--|--|--|--|
| CONTENT | DESCRIPTION | QTY | PART NO | R | RP | | | | | |
| FOAM CEL | L - SHOCK ABSO | RBI | ER (EX QUAD SHO | OCK | S) | | | | | |
| | Up to 30mm Lift | 2 | FC41130B | \$ | Ea | | | | | |

| REAR | | | | | | | | | | |
|---------|----------------------------|-----|---------|----|-----|--|--|--|--|--|
| CONTENT | DESCRIPTION | QTY | PART NO | | RRP | | | | | |
| F | FOAM CELL - SHOCK ABSORBER | | | | | | | | | |
| | Up to 30mm Lift | 2 | FC41379 | \$ | Ea | | | | | |

| FOAM CELL | - SHOCK ABSORE | 3EI | R (QUAD SHOCKS | ONLY) | |
|-----------|------------------------------|-----|----------------|-------|---|
| | OE Height - Front of Axle | 2 | FC41102B | \$ E | а |
| o o | OE Height - Rear of Axle | 2 | FC41130B | \$ E | а |

| FRONT REPLACEMENT BUSHES (QTY PER SHOCK) | | | | | | | |
|--|--------------------------------------|---|--------|----|----|--|--|
| | Fits top pin (#1102B Only) | 2 | TW959 | \$ | Ea | | |
| | Fits bottom eyering (#1102B Only) | 1 | 404702 | \$ | Ea | | |

| REAR REPLACEMENT BUSHES (QTY PER SHOCK) | | | | | | |
|---|---------------------|---|--------------|----|----|--|
| | Fits top eyering | 1 | 404702 | \$ | Ea | |
| | Fits bottom eyering | 1 | 4W-SPF420-04 | \$ | Ea | |





| FRONT | | | | | | |
|---------|---|-----|---------------|-------|--|--|
| CONTENT | DESCRIPTION | QTY | PART NO | RRP | | |
| | STRUT - FO | ΑN | CELL | | | |
| | Up to 50mm Lift - Strut Only/ No Coil/ No Strut top | 2 | FC404928 | \$ Ea | | |
| I | STRUT - | 40I | MM ADJUSTABLE | | | |
| | Up to 50mm Lift - Strut Only/ No Coil/ No Strut top | 2 | BM404928 | \$ Ea | | |

| REAR | | | | | | |
|---------|-----------------|-----|----------------|-------|--|--|
| CONTENT | DESCRIPTION | QTY | PART NO | RRP | | |
| F | FOAM CELL - SHO | CK | ABSORBER | | | |
| ů | Up to 50mm Lift | 2 | FC43034 | \$ Ea | | |
| • | 40MM ADJUSTA | \BI | E - SHOCK ABSC | RBER | | |
| ŏ | Up to 50mm Lift | 2 | BM403034 | \$ Ea | | |

| | COIL SP | RIN | igs | |
|----------|----------------------------|-----|---------|----------|
| MILLAAAA | No accessories | 1 | TDC1035 | \$ Pr |
| | With Bar or Bar & Winch | 1 | TDC1036 | \$ Pr |

| LEAF SPRINGS | | | | | | |
|---|---------------------|---|-----|----|----|--|
| Note: Bush kit fitted in springs & included in spring price | | | | | | |
| مر ی | 0-400kg load | 2 | Т83 | \$ | Ea | |
| | CONSTANT 400kg load | 2 | T84 | \$ | Ea | |

| F | REAR INDIVIDUAL | C | OMPONENTS | |
|--------|-----------------|---|-----------|----------|
| \cap | U-Bolt Kit | 2 | TDUB-033 | \$ Kt |



FORD
F250
LIVE AXLE, QUAD REAR
2003-2006

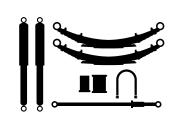


EST. LIFT FRONT: 100MM | REAR: 100MM

FRONT

FRONT SUSPENSION CHECK LIST

You need to order the following items for the front end of your vehicle.



| Shock Absorber | 2 | Ea |
|----------------------------|---|----|
| Leaf Spring | 2 | Ea |
| Leaf spring bush Kit | 1 | Kt |
| U-bolt | 2 | Kt |
| Panhard rod | 1 | Ea |
| Steering Damper (Optional) | 1 | Ea |
| | | |

| CONTENT | DESCRIPTION | QTY | PART NO | RRP | | | |
|------------------------|----------------------------------|-----|-----------|-------|--|--|--|
| RALPH - SHOCK ABSORBER | | | | | | | |
| Å | OE Height | 2 | TDR3500 | \$ Ea | | | |
| | 45MM ADJUSTABLE - SHOCK ABSORBER | | | | | | |
| 8 | 100mm Lift | 2 | BMX3500/4 | \$ Ea | | | |

| LEAF SPRINGS | | | | | | |
|--------------|----------------------------------|---|--------|----|----|--|
| مر ی | 100mm Lift - Up to Steel bar | 2 | FS026 | \$ | Ea | |
| | 100mm Lift - with Bar & Winch | 2 | FS026H | \$ | Ea | |

| STEERING DAMPER | | | | | | |
|--|----------------------|---|------------|----|----|--|
| <u> </u> | XHD Return to Center | 1 | SS5250-XHD | \$ | Ea | |
| O(E | 9 Stage Adjustable | 1 | SV5250 | \$ | Ea | |
| Note: When fitted to OE Height vehicles, low ground clearance occurs | | | | | | |

| | PANHARD | R | ODS | |
|---|------------|---|----------|----------|
| • | Adjustable | 1 | TDPR-250 | \$ Ea |

| FRONT INDIVIDUAL COMPONENTS | | | | | | |
|-----------------------------|--|---|----------|----|----|--|
| | Shackle Bushes - fitted to springs, but not included in spring price | 1 | TDUK-064 | \$ | Kt | |
| \bigcap | U-Bolt Kit | 2 | TDUB-033 | \$ | Kt | |

| FRONT REPLACEMENT BUSHES (QTY PER SHOCK) | | | | | | |
|--|---------------------|---|----------|----|----|--|
| | Fits top eyering | 1 | TW038-16 | \$ | Ea | |
| | Fits bottom eyering | 1 | TW038-12 | \$ | Ea | |

| REAR | | | | | | | |
|---------------------------------------|------------------------------|-------|----|--|--|--|--|
| REAR SUSPENSIO | REAR SUSPENSION CHECK LIST | | | | | | |
| You need to order the following items | for the front end of your ve | hicle | | | | | |
| | Shock Absorber | 4 | Ea | | | | |
| | Leaf Spring | 2 | Ea | | | | |
| | Leaf spring bush | 1 | Kt | | | | |
| | U-bolt | 2 | Kt | | | | |
| ▎▋▋▋▋ ▗ ▗▗ █ | | | | | | | |
| | | | | | | | |

| CONTENT | DESCRIPTION | QTY | PART NO | | RRP | |
|----------------------------------|-----------------------------------|-----|-----------|----|-----|--|
| 45MM ADJUSTABLE - SHOCK ABSORBER | | | | | | |
| <u> </u> | OE Height - Front of rear axle | 2 | BMX3501 | \$ | Ea | |
| | OE Height - Rear of rear axle | 2 | BMX3502 | \$ | Ea | |
| | | | | | | |
| | 100mm Lift - Front of rear axle | 2 | BMX3501/4 | \$ | Ea | |
| 8 | 100mm Lift - Rear of rear axle | 2 | BMX3502/4 | \$ | Ea | |

| LEAF SPRINGS | | | | | |
|--------------|---------------------|---|--------|----|----|
| مر ي | 0-500kg load | 2 | FS027 | \$ | Ea |
| | CONSTANT 500kg load | 2 | FS027H | \$ | Ea |

| REAR INDIVIDUAL COMPONENTS | | | | | |
|----------------------------|--|---|----------|----|----|
| | Shackle Bushes - fitted to springs, but not included in spring price | 1 | TDUK-064 | \$ | Kt |
| \cap | U-Bolt Kit | 2 | TDUB-034 | \$ | Kt |

| REAR REPLACEMENT BUSHES (QTY PER SHOCK) | | | | | | |
|---|---------------------|---|----------|----|----|--|
| | Fits top eyering | 1 | TW038-16 | \$ | Ea | |
| | Fits bottom eyering | 1 | TW038-12 | \$ | Ea | |






EST. LIFT FRONT: OE HEIGHT | REAR: OE HEIGHT

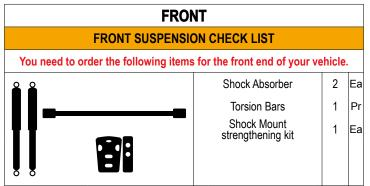
| FRONT | | | | | | | |
|----------------------------------|-------------|-----|---------|-----|----|--|--|
| CONTENT | DESCRIPTION | QTY | PART NO | RRI | • | | |
| 45MM ADJUSTABLE - SHOCK ABSORBER | | | | | | | |
| | OE Height | 2 | BMX3507 | \$ | Ea | | |

| REAR | | | | | | | |
|----------------------------------|-------------|-----|---------|----|-----|--|--|
| CONTENT | DESCRIPTION | QTY | PART NO | | RRP | | |
| 45MM ADJUSTABLE - SHOCK ABSORBER | | | | | | | |
| | OE Height | 2 | BMX3508 | \$ | Ea | | |

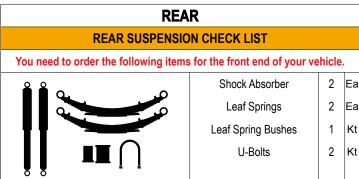
| | AIR ASSIST - BELLOWS | | | | | | | |
|------------|--|-----|-----------------------|-----|----|--|--|--|
| | Bellows Bag Kit OE Height | 1 | TDAA-129 | \$ | Kt | | | |
| Note: Sepa | arate Air Assist compone | nts | can be viewed on page | 14. | | | | |
| AIR ASS | SIST - BELLOWS W | /IR | ELESS AIR SYST | ЕМ | | | | |
| | Wireless Air System Suits Bellows Airbags | 1 | TDAS-001 | \$ | Kt | | | |







| CONTENT | DESCRIPTION | QTY | PART NO | RRP | | | |
|---|-----------------|-----|----------|-------|--|--|--|
| FOAM CELL - SHOCK ABSORBER | | | | | | | |
| | Up to 40mm Lift | 2 | FC42051B | \$ Ea | | | |
| Note: FC42051B is to be used for all front applications | | | | | | | |



| CONTENT | DESCRIPTION | QTY | PART NO | RRP | | | |
|----------------------------|----------------------------------|-----|----------|-------|--|--|--|
| FOAM CELL - SHOCK ABSORBER | | | | | | | |
| | Up to 40mm Lift | 2 | FC41232 | \$ Ea | | | |
| | 40MM ADJUSTABLE - SHOCK ABSORBER | | | | | | |
| 8 | Up to 40mm Lift | 2 | BM401232 | \$ Ea | | | |

| TORSION BARS | | | | | | |
|--|--------------|---|-----------|----|----|--|
| | 26mm / 926mm | 1 | 4WTB-1546 | \$ | Pr | |
| Adjust torsion bars after fitting shocks - Ensure a minimum of 60mm droop is maintained. | | | | | | |

| FRONT INDIVIDUAL COMPONENTS | | | | | | |
|-----------------------------|---|---|----------|----|----|--|
| 8 | Shock Mount Strengthening kit | 1 | TDSK-020 | \$ | Ea | |
| | Failure to fit TDSK-020 will cause top mount failure. | | | | | |

| FRONT REPLACEMENT BUSHES (QTY PER SHOCK) | | | | | | |
|--|---------------------|---|--------------|----|----|--|
| | Fits Top pin | 1 | TW959 | \$ | Ea | |
| | Fits Top pin | 1 | TW961 | \$ | Ea | |
| | Fits bottom eyering | 1 | 4W-SPF420-02 | \$ | Ea | |

| LEAF SPRINGS | | | | | | |
|--------------|---------------------|---|-------|----|----|--|
| مر یه | 0-300kg load | 2 | FS365 | \$ | Ea | |
| | CONSTANT 300kg load | 2 | FS367 | \$ | Ea | |

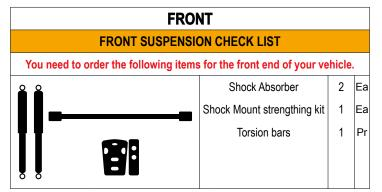
| REAR INDIVIDUAL COMPONENTS | | | | | | |
|----------------------------|------------------|---|----------|----|----|--|
| | Shackle Bush kit | 1 | TDUK-034 | \$ | Kt | |
| \bigcap | U-Bolt kit | 2 | TDUB-005 | \$ | Kt | |

| REAR REPLACEMENT BUSHES (QTY PER SHOCK) | | | | | | |
|---|---|---|--------------|----|----|--|
| 8 | Fit Top eyering-Foam cell shock | 1 | ADJ00191 | \$ | Ea | |
| | Fit Bottom eyering- Foam cell shock | 1 | 4W-SPF420-02 | \$ | Ea | |
| | Fit Top eyering- Adjustable shock | 1 | 230100 | \$ | Ea | |
| | Fit Bottom eyering- Adjustable shock | 1 | 230002 | \$ | Ea | |



FURD RANGER PJ & PK, 2.5L & 3.0L 12/2006-10/2011 EST, LIFT FRONT: 45MM \ REAR: 45MM





| CONTENT | DESCRIPTION | QTY | PART NO | RRP | | | | | |
|---|----------------------------|-----|----------|-------|--|--|--|--|--|
| F | FOAM CELL - SHOCK ABSORBER | | | | | | | | |
| | Up to 45mm Lift | 2 | FC42051B | \$ Ea | | | | | |
| Note: FC42051B is to be used for all front applications | | | | | | | | | |

| • | | | | | | | |
|---|---------------|---|-----------|----|----|--|--|
| Note: FC42051B is to be used for all front applications | | | | | | | |
| | | | | | | | |
| | TORSION BARS | | | | | | |
| | 27mm / 1028mm | 1 | 4WTB-1440 | \$ | Pr | | |
| Note: Adjust torsion bars after fitting shocks - ensure an minimum of 60mm droop is maintatined | | | | | | | |



| CONTENT | DESCRIPTION | QTY | PART NO | RRP | | | | |
|---------|----------------------------|----------------------------------|----------|-------|--|--|--|--|
| F | FOAM CELL - SHOCK ABSORBER | | | | | | | |
| | Up to 45mm Lift | 2 | FC41232 | \$ Ea | | | | |
| | 40MM ADJUSTA | 40MM ADJUSTABLE - SHOCK ABSORBER | | | | | | |
| 0 | Up to 45mm Lift | 2 | BM401232 | \$ Ea | | | | |

| | LEAF SPI | RIN | IGS | |
|--|---------------------|-----|-----------|----------|
| | 0-300kg load | 1 | FS368C-LH | \$ Ea |
| | | 1 | FS368C-RH | \$ Ea |
| | CONSTANT 300kg load | 1 | FS368L-LH | \$ Ea |
| | | 1 | FS368L-RH | \$ Ea |

Note: 1 Left hand and 1 right hand side leaf spring pack should be ordered.

| LEA | F SPRING FITMEN | Tŀ | (IT - FOR | FS368L | |
|---|-------------------------|-----|-----------|------------|-------|
| | Urethane Shackle bushes | 1 | | TDUK-069 | |
| | U-Bolts | 2 | TDFK-001 | TDUB-039 | \$ K |
| | Greaseable Shackles | 1 | | TDGS-386/1 | Ψ κ |
| [] | Greaseable Pins | 1 | | TDGP-668 | |
| | LEAF SPRING F | ITI | MENT KIT | - FOR F | S368C |
| | Urethane Shackle bushes | 1 | | TDUK-069 | |
| | U-Bolts | 2 | TDFK-002 | TDUB-040 | \$ K |
| | Greaseable Shackles | 1 | IDFK-002 | TDGS-386/1 | Ψ |
| • | Greaseable Pins | 1 | | TDGP-668 | |
| Kit includes Urethane Shackle bushes, U-Bolts, Greaseable Shackles & Pins and any other essential items required to fit leaf springs. | | | | | |



FORD
RANGER
PJ & PK, 2.5L & 3.0L
12/2006-10/2011
EST. LIFT FRONT: 45MM | REAR: 45MM



| FRONT | | | | | | |
|---------|-------------|-----|---------|-----|--|--|
| CONTENT | DESCRIPTION | ΩTY | PART NO | RRP | | |

| REAR | | | | | | | |
|--|--|-----|----------|-----|----|--|--|
| CONTENT | DESCRIPTION | QTY | PART NO | RRP | | | |
| AIR ASS | AIR ASSIST - BELLOWS WIRELESS AIR SYSTEM | | | | | | |
| 22 | Bellows bag - OEM Height | 1 | TDAA-117 | \$ | Kt | | |
| | Bellows bag - 45mm lift | 1 | TDAA-101 | \$ | Kt | | |
| Note: Separate Air Assist components can be viewed on page 14. | | | | | | | |

| AIR ASSIST - BELLOWS WIRELESS AIR SYSTEM | | | | | | |
|--|--|---|----------|----|----|--|
| | Wireless Air System Suits Bellows Airbags | 1 | TDAS-001 | \$ | Kt | |

| FRONT INDIVIDUAL COMPONENTS | | | | | | |
|---|----------------------------------|---|----------|----|----|--|
| | Shock Mount Strengthening kit | 1 | TDSK-020 | \$ | Ea | |
| Note: Failure to fit TDSK-020 will cause top mount failure. | | | | | | |

| REAR INDIVIDUAL COMPONENTS | | | | | | | |
|----------------------------|---|---|------------|----|----|--|--|
| | Shackle Bush kit | 1 | TDUK-069 | \$ | Kt | | |
| \cap | U-Bolt kit - suits FS368C LH & RH only | 2 | TDUB-040 | \$ | Kt | | |
| \cap | U-Bolt kit - suits FS368L LH & RH only | 2 | TDUB-039 | \$ | Kt | | |
| | Greaseable Shackle kit | 1 | TDGS-386/1 | \$ | Kt | | |
| | Greaseable Pin kit | 1 | TDGP-668 | \$ | Kt | | |

| FRONT REPLACEMENT BUSHES (QTY PER SHOCK) | | | | | | |
|--|---------------------|---|--------------|----|----|--|
| | Fits Top pin | 1 | TW959 | \$ | Ea | |
| | Fits Top pin | 1 | TW961 | \$ | Ea | |
| | Fits bottom eyering | 1 | 4W-SPF420-02 | \$ | Ea | |

| REAR REPLACEMENT BUSHES (QTY PER SHOCK) | | | | | | |
|---|---|---|--------------|----|----|--|
| 8 | Fits Top eyering - Foam cell shock | 1 | ADJ00191 | \$ | Ea | |
| | Fits Bottom eyering - Foam cell shock | 1 | 4W-SPF420-02 | \$ | Ea | |
| | Fits Top eyering - Adjustable shock | 1 | 230100 | \$ | Ea | |
| Ī | Fits Bottom eyering - Adjustable shock | 1 | 230002 | \$ | Ea | |



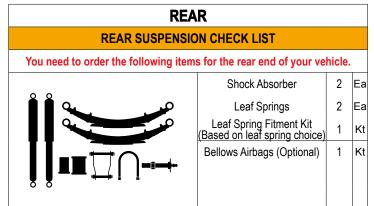


FRONT FRONT SUSPENSION CHECK LIST You need to order the following items for the front end of your vehicle. Ea Assembled struts OR 2 Struts Ea Coil Springs 1 Pr Strut Top (Optional) 2 Ea Upper Control arms (Optional) 1

| | | Орр | or control armo (optione | |
|----------|--------------------------|----------|------------------------------|-------------|
| CONTENT | DESCRIPTION | QTY | PART NO | RRP |
| <u> </u> | SSEMBLED STRU | JTS - | FOAM CELL | |
| Assemb | led struts are made up o | f: 1 x s | strut, 1 x coil 1 x strut to | ор |
| | Un to Stool har | 1 | MAZ-003-LH | -\$ Ea |
| | Up to Steel bar | 1 | MAZ-003-RH | Ф С |
| | With bar & winch | 1 | MAZ-004-LH | -\$ Ea |
| *** | | 1 | MAZ-004-RH | ф |
| 3 | ASSEMBLED ST | rut | rs - 40mm adjus | STABLE |
| # | Assembled struts are r | made ເ | up of: 1 x strut, 1 x coil 1 | x strut top |
| | Up to Steel bar | 1 | MAZ-001-LH | -\$ Ea |
| Ü | Op to Steel bal | 1 | MAZ-001-RH | ф La |
| | With bar & winch | 1 | MAZ-002-LH | -\$ Ea |
| | vviui bai & willCli | 1 | MAZ-002-RH | φ Ε |

| STRUT - FOAM CELL | | | | | | |
|-------------------|---|-----|---------------|----|----|--|
| I | Up to 40mm Lift - Strut Only/ No Coil/ No Strut top | 2 | FC404500 | \$ | Ea | |
| I | STRUT - | 40I | MM ADJUSTABLE | | | |
| | Up to 40mm Lift - Strut Only/ No Coil/ No Strut top | 2 | BM404500 | \$ | Ea | |

| COIL SPRINGS | | | | | | |
|--------------|---------------------------|---|----------|----|----|--|
| MILLAAA | Up to Steel bar | 1 | TDC451 | \$ | Pr | |
| | With Steel Bar & Winch | 1 | TDC451HL | \$ | Pr | |



| CONTENT | DESCRIPTION | QTY | PART NO | RRP | | | | |
|---------|----------------------------|-----|-----------------|-------|--|--|--|--|
| F | FOAM CELL - SHOCK ABSORBER | | | | | | | |
| ٥ | Up to 40mm Lift | 2 | FC41232 | \$ Ea | | | | |
| • | 40MM ADJUSTA | ABL | LE - SHOCK ABSO | RBER | | | | |
| 8 | Up to 40mm Lift | 2 | BM401232 | \$ Ea | | | | |

| LEAF SPI | RIN | IGS | |
|---------------------|-----|---------|----------|
| 0-300kg load | 2 | FS369C | \$ Ea |
| CONSTANT 300kg load | 2 | FS369L | \$ Ea |
| CONSTANT 500kg load | 2 | FS369LL | \$ Ea |





| FRONT | | | | | | |
|---------|-------------|-----|---------|-----|--|--|
| CONTENT | DESCRIPTION | ΩTY | PART NO | RRP | | |

| REAR | | | | | | | |
|-------------|-------------------------|-----|------------------|----------|-------|--|--|
| CONTENT | DESCRIPTION | QTY | PAR [*] | Г NO | RRP | | |
| LEAF S | PRING FITMENT H | (IT | - FITS FS | 369L & I | L. | | |
| | Urethane Shackle bushes | 1 | | TDUK-070 | | | |
| | U-Bolts | 2 | | TDUB-039 | | | |
| \cap | Greaseable Shackles | 1 | TDFK-003 | TDGS-390 | \$ Kt | | |
| 1 1 | Greaseable Pins | 1 | | TDGP-668 | | | |
| | Transmission Spacer | 1 | | TDSP-007 | | | |
| :a 4: | LEAF SPRING F | ΉT | MENT KIT | - FITS F | S369C | | |
| | Urethane Shackle bushes | 1 | | TDUK-070 | | | |
| | U-Bolts | 2 | | TDUB-040 | | | |
| | Greaseable Shackles | 1 | TDFK-004 | TDGS-390 | \$ Kt | | |
| | Greaseable Pins | 1 | | TDGP-668 | | | |
| | Transmission Spacer | 1 | | TDSP-007 | | | |

| UPPER CONTROL ARMS | | | | | |
|--------------------|--------------------|---|----------|----|----|
| UU | Upper Control Arms | 1 | TDCA-003 | \$ | Pr |

Fitment of Tough Dog Upper Control arms to vehicles that have lifts fitted greater than 50mm may suffer from premature ball joint failure due to droop lengths. The use of strut spacers may also affect the performance and longevity of the UCA ball joint due to the limitations of the spherical bearing housing being breached or bound at full suspension droop. There will be no warranty either expressed or implied if the vehicle is used out of legal driving conditions that will include, but is not limited to, jumping of the vehicle.

| AIR ASSIST - BELLOWS | | | | | | |
|----------------------|--------------------------------------|------|-----------------------|-----|----|--|
| 22 | Bellows Bag kit - Standard Height | 1 | TDAA-116 | \$ | Kt | |
| | Bellows Bag kit - 40mm lift | 1 | TDAA-102 | \$ | Kt | |
| Note: Sepa | arate Air Assist compone | ents | can be viewed on page | 14. | | |

| UPPER CONTROL ARMS - REPLACEMENT COMPONENTS | | | | | | |
|--|---|----------|----|----|--|--|
| Bush Kit to fit one UCA - for TDCA-003 | 1 | TDSK-003 | \$ | Ea | | |
| Ball joint kit to fit one UCA - for TDCA-003 | 1 | TDSK-004 | \$ | Ea | | |

| FRONT INDIVIDUAL COMPONENTS | | | | | |
|-----------------------------|-----------|---|----------|----|----|
| 1 0 | Strut Top | 2 | MAZ-4051 | \$ | Ea |

| AIR ASS | AIR ASSIST - BELLOWS WIRELESS AIR SYSTEM | | | | | | |
|---------|--|---|----------|----|----|--|--|
| | Wireless Air System Suits Bellows Airbags | 1 | TDAS-001 | \$ | Kt | | |

| | Urethane Shackle Bush kit | 1 | TDUK-070 | \$ Kt |
|--------|---|---|----------|----------|
| \cap | U-Bolt kit - Suits FS369C only | 2 | TDUB-040 | \$ Kt |
| Λ | U-Bolt kit - Suits FS369L & LL only | 2 | TDUB-039 | \$ Kt |
| | Greaseable Shackle kit | 1 | TDGS-390 | \$ Kt |
| | Greaseable Pin kit | 1 | TDGP-668 | \$ Kt |

TDSP-007

\$

Κt

REAR INDIVIDUAL COMPONENTS

Note: Must be fitted to all lift kits.

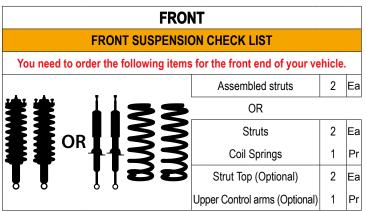
Transmission Spacer kit 1

| FRONT RE | EPLACEMENT BU | SH | ES (QTY PER SHO | OCK) | |
|----------|---------------------|----|-----------------|------|----|
| | Fits Bottom Eyering | 1 | ADJ00305 | \$ | Ea |

| REAR REPLACEMENT BUSHES (QTY PER SHOCK) | | | | | | |
|---|--|---|--------------|----|----|--|
| 8 | Fits Top Eyering - Foam cell shock | 1 | ADJ00191 | \$ | Ea | |
| | Fits Bottom eyering - Foam cell shock | 1 | 4W-SPF420-02 | \$ | Ea | |
| | Fits Top Eyering - Adjustable shock | 1 | 230100 | \$ | Ea | |
| Î | Fits Bottom eyering - Adjustable shock | 1 | 230002 | \$ | Ea | |



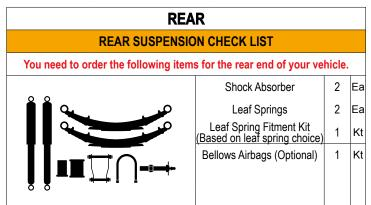




| | | Up | per Control arms (Optiona | al) 1 Pr | | |
|----------|------------------------------------|--------|------------------------------|-------------|--|--|
| CONTENT | DESCRIPTION | QTY | PART NO | RRP | | |
| A | SSEMBLED STRU | JTS | - FOAM CELL | | | |
| Assembl | ed struts are made up o | f: 1 x | strut, 1 x coil 1 x strut to | ор | | |
| | Up to Stool bor | 1 | FOR-003-LH | -\$ Ea | | |
| | Up to Steel bar | 1 | FOR-003-RH | ф Са | | |
| _ | With Steel Bar | 1 | FOR-004-LH | ф Го | | |
| * | & Winch | 1 | FOR-004-RH | -\$ Ea | | |
| 3 | ASSEMBLED STRUTS - 40MM ADJUSTABLE | | | | | |
| • | Assembled struts are r | nade | up of: 1 x strut, 1 x coil 1 | x strut top | | |
| | Un to Steel har | 1 | FOR-001-LH | -\$ Ea | | |
| Ū | Up to Steel bar | 1 | FOR-001-RH | ъ са | | |
| | With Steel Bar | 1 | FOR-002-LH | £ 50 | | |
| | & Winch | 1 | FOR-002-RH | \$ Ea | | |

| STRUT - FOAM CELL | | | | | |
|-------------------|---|-----|---------------|----|----|
| I | Up to 40mm Lift - Strut Only/ No Coil/ No Strut top | 2 | FC404520 | \$ | Ea |
| I | STRUT - | 40I | MM ADJUSTABLE | | |
| | Up to 40mm Lift - Strut Only/ No Coil/ No Strut top | 2 | BM404520 | \$ | Ea |

| | COIL SP | RIN | IGS | |
|---------|---------------------------|-----|----------|----------|
| MILLAAA | Up to Steel Bar | 1 | TDC455 | \$ Pr |
| | With Steel Bar & Winch | 1 | TDC455HL | \$ Pr |



| CONTENT | DESCRIPTION | QTY | PART NO | RRP | | | | |
|---------|----------------------------|-----|-----------------|-------|--|--|--|--|
| F | FOAM CELL - SHOCK ABSORBER | | | | | | | |
| | Up to 40mm Lift | 2 | FC41232 | \$ Ea | | | | |
| | 40MM ADJUSTA | ABI | LE - SHOCK ABSO | RBER | | | | |
| 8 | Up to 40mm Lift | 2 | BM401232 | \$ Ea | | | | |

| LEAF SPRINGS | | | | | | | |
|--------------|---------------------|---|---------|----|----|--|--|
| | 0-300kg load | 2 | FS369C | \$ | Ea | | |
| | CONSTANT 300kg load | 2 | FS369L | \$ | Ea | | |
| | CONSTANT 500kg load | 2 | FS369LL | \$ | Ea | | |

| LEAF SPRING FITMENT KIT - FITS FS369L & LL | | | | | | | | | |
|--|-------------------------|-----|-------------------|----------|-------|--|--|--|--|
| | Urethane Shackle bushes | | | TDUK-070 | | | | | |
| | U-Bolts | | 1 TDFK-003 | TDUB-039 | | | | | |
| | Greaseable Shackles | 1 1 | | TDGS-390 | \$ Kt | | | | |
| | Greaseable Pins | | | TDGP-668 | | | | | |
| | Transmission Spacer | | | TDSP-007 | | | | | |





| | FRO | TNC | | |
|---------|-------------|-----|---------|-----|
| CONTENT | DESCRIPTION | QTY | PART NO | RRP |

| REAR | | | | | | | | | |
|---------|-------------------------|-----|------------------|----------|-------|--|--|--|--|
| CONTENT | DESCRIPTION | QTY | PAR [*] | T NO | RRP | | | | |
| LEAF | SPRING FITMEN | Τŀ | (IT - FITS | FS369C | | | | | |
| | Urethane Shackle bushes | | | TDUK-070 | | | | | |
| \cap | U-Bolts | | | TDUB-040 | | | | | |
| | Greaseable Shackles | 1 | TDFK-004 | TDGS-390 | \$ Kt | | | | |
| | Greaseable Pins | | | TDGP-668 | | | | | |
| | Transmission Spacer | | | TDSP-007 | | | | | |

| UPPER CONTROL ARMS | | | | | | | |
|--------------------|--------------------|---|----------|----|----|--|--|
| UU | Upper Control Arms | 1 | TDCA-003 | \$ | Pr | | |

Fitment of Tough Dog Upper Control arms to vehicles that have lifts fitted greater than 50mm may suffer from premature ball joint failure due to droop lengths. The use of strut spacers may also affect the performance and longevity of the UCA ball joint due to the limitations of the spherical bearing housing being breached or bound at full suspension droop. There will be no warranty either expressed or implied if the vehicle is used out of legal driving conditions that will include, but is not limited to, jumping of the vehicle.

| AIR ASSIST - BELLOWS AIR BAGS | | | | | | | |
|-------------------------------|--------------------------------------|---|----------|----|----|--|--|
| 22 | Bellows Bag kit - Standard Height | 1 | TDAA-116 | \$ | Kt | | |
| | Bellows Bag kit - 40mm lift | 1 | TDAA-102 | \$ | Kt | | |

Note: Separate Air Assist components can be viewed on page 14.

| UPPER CONTROL ARMS - REPLACEMENT COMPONENTS | | | | | | | | |
|---|---|---|----------|----|----|--|--|--|
| Bu | sh Kit to fit one UCA - for TDCA-003 | 1 | TDSK-003 | \$ | Ea | | | |
| Ba | all joint kit to fit one | 1 | TDSK-004 | \$ | Ea | | | |

| • | AIR ASSIST - BELLOWS WIRELESS AIR SYSTEM | | | | | | |
|----------|--|--|---|----------|------|----|--|
| Ea Ea | | Wireless Air System Suits Bellows Airbags | 1 | TDAS-001 | \$ K | €t | |

| FRONT INDIVIDUAL COMPONENTS | | | | | |
|-----------------------------|---|---|----------|----|----|
| T-0 | Strut Top excluding Bump Stop & Boot | 2 | FOR-4520 | \$ | Ea |
| | Bumpstop & Boot | 2 | DB170/B | \$ | Ea |

Note: Purchasing the Strut Top (FOR-4520) will require use of the original bumpstop and boot or purchase of a replacement bumpstop and boot (DB170/B)

Contact 4Way Suspension to discuss.

| F | REAR INDIVIDUAL | C | DMPONENTS | | | | |
|----------|--|---|-----------|----|----|--|--|
| | Urethane Shackle Bush kit | 1 | TDUK-070 | \$ | Kt | | |
| \cap | U-Bolt kit - Suits FS369C only | 2 | TDUB-040 | \$ | Kt | | |
| \cap | U-Bolt kit - Suits FS369L &LL only | 2 | TDUB-039 | \$ | Kt | | |
| | Greaseable Shackle kit | 1 | TDGS-390 | \$ | Kt | | |
| <u>-</u> | Greaseable Pin kit | 1 | TDGP-668 | \$ | Kt | | |
| | Transmission Spacer kit | 1 | TDSP-007 | \$ | Kt | | |
| | Note: Must be fitted to all lift kits. | | | | | | |

| FRONT REPLACEMENT BUSHES (QTY PER SHOCK) | | | | | | | |
|--|---------------------|---|----------|----|----|--|--|
| Ī | Fits Bottom Eyering | 1 | ADJ00306 | \$ | Ea | | |

| REAR REPLACEMENT BUSHES (QTY PER SHOCK) | | | | | | | |
|---|--|---|--------------|----|----|--|--|
| 8 | Fits Top Eyering - Foam cell shock | 1 | ADJ00191 | \$ | Ea | | |
| | Fits Bottom eyering - Foam cell shock | 1 | 4W-SPF420-02 | \$ | Ea | | |
| | Fits Top Eyering - Adjustable shock | 1 | 230100 | \$ | Ea | | |
| Î | Fits Bottom eyering - Adjustable shock | 1 | 230002 | \$ | Ea | | |

FOR GVM UPGRADES, SEE PAGE 52

GVM UPGRADE



FORD PXIII RANGER

4x2/4x4 'SINGLE CAB' PX-III (XL) - 2018-2022 4x2/4x4 'SUPER CAB' PX-III (XL, XLT) - 2018-2022 4x2/4x4 'DOUBLE CAB' PX-III (XL, XLS, XLT, WILDTRACK) - 2018-2022 3200_{KG*}

3510_{KG*}



WHAT YOU GET:

- EXTRA PAYLOAD UP TO 310KG
- UPGRADED SUSPENSION
- IMPROVED HANDLING & LOAD CARRYING

| VEHICLE SPECIFICATIONS | | | | | | | |
|---------------------------|-------------------------------|-----------|--|--|--|--|--|
| DESCRIPTION | ORIGINAL EQUIPMENT | TOUGH DOG | | | | | |
| FRONT AXLE RATING | 1480KG | 1480KG | | | | | |
| REAR AXLE RATING | 1850KG | 2030KG | | | | | |
| GROSS VEHICLE MASS (GVM) | 3200KG | 3510KG | | | | | |
| TOWING CAPACITY (BRAKED) | 3500KG | 3500KG | | | | | |
| GROSS COMBINED MASS (GCM) | 6000KG | 6000KG | | | | | |
| • Payload increa | se is based on model variant. | | | | | | |



LOGIN INTO THE DEALER PORTAL TO START YOUR GVM ORDER!

WWW.TOUGHDOG.COM.AU/DEALER/PORTALHOME





| FRONT | | | | | | | |
|---------------------|---|---|---------|-----|----|--|--|
| CONTENT DESCRIPTION | | | | RRP | | | |
| COIL SPRINGS | | | | | | | |
| | With Bar & Winch Only - OE Height | 1 | TDC1022 | \$ | Pr | | |

| REAR | | | | | | | |
|-------------------------------|-------------------------------|---|---------|----|-----|--|--|
| CONTENT DESCRIPTION 🔓 PART NO | | | | | RRP | | |
| COIL SPRINGS | | | | | | | |
| | 150-300kg load - OE Height | 1 | TDC1023 | \$ | Pr | | |

Note: The Ford Ranger Raptor features Shock Absorber from fox suspension, which are an internal bypass style shock absorber and are therefore height sensitive in their ride control. When additional accessories like front steel bars, or rear tub accessories are fitted, the ride height of the vehicle is altered, which in turn alters the performance of the shock absorber.

Tough Dog Coil Springs are designed to return the vehicle to the original ride height to maintain the ride quality and should therefore only be fitted in the event that the appropriate level of accessory or other permanent load is present to ensure that the vehicle's ride is not adversely affected.





FRONT FRONT SUSPENSION CHECK LIST You need to order the following items for the front end of your vehicle. Ea Assembled struts OR 2 Struts Ea Coil Springs 1 Pr Strut Top (Optional) Ea Upper Control arms (Optional) 1 Pr

| | REAR SUSPENSION | ON CHECK LIST | | |
|----------------|------------------------|---|--------|----|
| You need to or | der the following iten | ns for the rear end of your ve | hicle. | |
| | | Shock Absorber | 2 | Ea |
| | عير. | Leaf Springs | 2 | Ea |
| 9 | | Leaf Spring Fitment Kit (Based on leaf spring choice) | 1 | Kt |
| II_ _ | | Bellows Airbags (Optional) | 1 | Kt |
| ĮĮ ± ≡, | | | | |
| 0 0 | | | | |
| CONTENT | DESCRIPTION | È PART NO | RRF |) |

REAR

| CONTENT | DESCRIPTION | QTY | PART NO | RRP | | | | |
|---|---|-------------|-------------------------------|------------|----|--|--|--|
| ASSEMBLED STRUTS TO FIT 2.0L 4CYL B-TD MODELS | | | | | | | | |
| | ı | = 0. | AM CELL | | | | | |
| | Assembled struts are m | ade | up of: 1 x strut, 1 x coil, 1 | x strut to | р | | | |
| | No Accessories | 1 | FOR-013 | \$ | Ea | | | |
| | Bar or Bar & Winch | FOR-014 | \$ | Ea | | | | |
| 1 | Bar, Winch, Dual Batteries, Underbody Protection | 1 | FOR-015 | \$ | Ea | | | |
| 3 | 40MM ADJUSTABLE | | | | | | | |
| | Assembled struts are m | ade | up of: 1 x strut, 1 x coil, 1 | x strut to | р | | | |
| | No Accessories | 1 | FOR-009 | \$ | Ea | | | |
| | Bar or Bar & Winch | 1 | FOR-010 | \$ | Ea | | | |
| | Bar, Winch, Dual Batteries, Underbody Protection | 1 | FOR-011 | \$ | Ea | | | |

| CONTENT | DESCRIPTION | DESCRIPTION PART NO | | RRP | | | | |
|----------------------------|----------------------------------|-----------------------|----------|-------|--|--|--|--|
| FOAM CELL - SHOCK ABSORBER | | | | | | | | |
| ů | Up to 45mm Lift | 2 | FC43044 | \$ Ea | | | | |
| | 40MM ADJUSTABLE - SHOCK ABSORBER | | | | | | | |
| | Up to 45mm Lift | 2 | BM403044 | \$ Ea | | | | |

| ASSEMBLED STRUTS TO FIT 3.0L V6 TD MODELS | | | | | | | |
|---|---|----------|-------------------------------|---------|--------|--|--|
| | | O | AM CELL | | | | |
| | Assembled struts are m | ade | up of: 1 x strut, 1 x coil, 1 | . x str | ut top | | |
| | No Accessories | 1 | FOR-014 | \$ | Ea | | |
| | Bar or Bar & Winch | 1 | FOR-015 | \$ | Ea | | |
| 1 | Bar, Winch, Dual Batteries, Underbody Protection | 1 | FOR-016 | \$ | Ea | | |
| . | 40MM ADJUSTABLE | | | | | | |
| | Assembled struts are m | ade | up of: 1 x strut, 1 x coil, 1 | . x str | ut top | | |
| J | No Accessories | 1 | FOR-010 | \$ | Ea | | |
| | Bar or Bar & Winch | 1 | FOR-011 | \$ | Ea | | |
| | Bar, Winch, Dual Batteries, Underbody Protection | 1 | FOR-012 | \$ | Ea | | |

| | STRUT - FO | ΑN | I CELL | |
|---|---|-----|---------------|----------|
| | Up to 45mm Lift - Strut Only/ No Coil/ No Strut top | 2 | FC404934 | \$ Ea |
| I | STRUT - | 40I | MM ADJUSTABLE | |
| | Up to 45mm Lift - Strut Only/ No Coil/ No Strut top | 2 | BM404934 | \$ Ea |

FOR GVM UPGRADES, SEE PAGE 56



2.0L 4CYL BTD, 3.0L V6 TD 07/2022 ON FT FRONT: 45MM | REAR: 45MM



| FRONT | | | | | | | |
|------------------------------|---|-----|---------|-----|----|--|--|
| CONTENT | DESCRIPTION | QTY | PART NO | RRP | | | |
| COIL SPRINGS - 2.0L 4CYL BTD | | | | | | | |
| amm | No Accessories | 1 | TDC1063 | \$ | Pr | | |
| | Bar or Bar & Winch | 1 | TDC1064 | \$ | Pr | | |
| | Bar, Winch, Dual Batteries, Underbody Protection | 1 | TDC1065 | \$ | Pr | | |

| REAR | | | | | | | | |
|--------------|---------------------|-----|---------|-----|----|--|--|--|
| CONTENT | DESCRIPTION | QTY | PART NO | RRP | | | | |
| LEAF SPRINGS | | | | | | | | |
| | 0-300kg load | 2 | T88C | \$ | Ea | | | |
| | CONSTANT 300kg load | 2 | T88L | \$ | Ea | | | |
| | CONSTANT 500kg load | 2 | T88LL | \$ | Ea | | | |

| COIL SPRINGS - 3.0L V6 TD | | | | | | |
|---------------------------|---|---|---------|----|----|--|
| | No Accessories | 1 | TDC1064 | \$ | Pr | |
| | Bar or Bar & Winch | 1 | TDC1065 | \$ | Pr | |
| WVVVVF | Bar, Winch, Dual Batteries, Underbody Protection | 1 | TDC1066 | \$ | Pr | |

| LEA | LEAF SPRING FITMENT KIT - FITS T88C | | | | | | |
|---------|-------------------------------------|---|----------|--|----|----|--|
| | Urethane Shackle bushes | | | | | | |
| \cap | U-Bolts | | | | | | |
| | Greaseable Shackles | 1 | TDFK-035 | | \$ | Kt | |
| | Greaseable Pins | | | | | | |
| T 88888 | Centre Bearing Spacer | | | | | | |

PRODUCT COMPATIBILITY

TDCA-013 UCAs suit XLT, Sport, WildTrak, WildTrak X, Platinum Models.

They do not fit XL or XLS models

| LEAF SPRING FITMENT KIT - FITS T88L & T88LL | | | | | | | |
|---|-------------------------|---|----------|--|----|----|--|
| | Urethane Shackle bushes | | | | | · | |
| \cap | U-Bolts | | | | | | |
| | Greaseable Shackles | 1 | TDFK-036 | | \$ | Kt | |
| <u>S</u> | Greaseable Pins | | | | | | |
| | Centre Bearing Spacer | | | | | | |

| | UPPER CONT | RC | LARMS |
|----|--------------------|----|-------|
| ひし | Upper Control Arms | 1 | TDC |

TDCA-013 trol Arms 1 Pr

Fitment of Tough Dog Upper Control arms to vehicles that have lifts fitted greater than 50mm may suffer from premature ball joint failure due to droop lengths. The use of strut spacers may also affect the performance and longevity of the UCA ball joint due to the limitations of the spherical bearing housing being breached or bound at full suspension droop. There will be no warranty either expressed or implied if the vehicle is used out of legal driving conditions that will include, but is not limited to, jumping of the vehicle.

| A | AIR ASSIST - BELL | .OV | VS AIR BAGS | | |
|--|--------------------------------------|-----|-------------|----|----|
| | Bellows Bag kit - Standard Height | 1 | TDAA-135 | \$ | Kt |
| | Bellows Bag kit - 45mm lift | 1 | TDAA-136 | \$ | Kt |
| Note: Separate Air Assist components can be viewed on page 14. | | | | | |

| UPPER CONTROL ARMS - REPLACEMENT COMPONENTS | | | | | | |
|---|------------------|-----------|------|----|--|--|
| Bush Kit to fit - for TDC/ | one UCA A-013 | 1 TDSK-02 | \$ | Ea | | |
| Ball joint kit t | to fit one | 1 TDSK-02 | 9 \$ | Ea | | |

| UPPER CONTROL ARMS - REPLACEMENT COMPONENTS | | | | | |
|---|--|---|----------|----|----|
| | Bush Kit to fit one UCA - for TDCA-013 | 1 | TDSK-028 | \$ | Ea |
| | Ball joint kit to fit one UCA - for TDCA-013 | 1 | TDSK-029 | \$ | Ea |

| FRONT INDIVIDUAL COMPONENTS | | | | | |
|-----------------------------|---|---|----------|----|----|
| -1 -0 | Strut Top excluding Bump Stop & Boot | 2 | FOR-4934 | \$ | Ea |
| | Bumpstop & Boot | 2 | DB190/B | \$ | Ea |

Note: Fitting the Strut Top (FOR-4934) will require use of the original bumpstop and boot, or purchase of a replacement bumpstop and boot (DB-190B). Contact 4Way Suspension to discuss.

| AIR ASS | SIST - BELLOWS W | /IR | ELESS AIR SYSTI | ΞM | |
|---------|--|-----|-----------------|----|----|
| | Wireless Air System Suits Bellows Airbags | 1 | TDAS-001 | \$ | Kt |

REAR INDIVIDUAL COMPONENTS

| | Urethane Shackle Bush kit | 1 | TDUK-070 | \$ | Kt | |
|--|--------------------------------------|---|------------|----|----|--|
| \cap | U-Bolt kit - Suits T88C only | 2 | TDUB-016 | \$ | Kt | |
| \cap | U-Bolt kit - Suits T88L & LL only | 2 | TDUB-016HD | \$ | Kt | |
| | Greaseable Shackle kit | 1 | TDGS-390 | \$ | Kt | |
| | Greaseable Pin kit | 1 | TDGP-668 | \$ | Kt | |
| TTeeess | Centre Bearing Spacer Kit | 1 | TDSP-030 | \$ | Kt | |
| Note: Must be fitted to all lift kits. | | | | | | |
| | Relocation Bracket - | 1 | TDSP-031 | \$ | Kt | |

Matrix LED Headlight Module

Relocation Bracket must be fitted to Premium Pack optioned models with auto-levelling headlights.

Headlight Module



FORD P703 RANGER

COMING SOON



Bigger, tougher and smarter, the Next Gen Ford Ranger has been pushed beyond traditional design boundaries to deliver features you didn't even know you needed in. Get the most out of your Ranger Life with a GVM Upgrade from Tough Dog Suspension.

WHAT YOU GET:

COMING SOON

VEHICLE SPECIFICATIONS

DESCRIPTION

ORIGINAL EQUIPMENT

TOUGH DOG

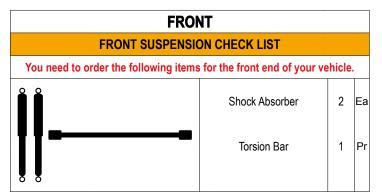
COMING SOON



LOGIN INTO THE DEALER PORTAL TO START YOUR GVM ORDER!

WWW.TOUGHDOG.COM.AU/DEALER/PORTALHOME





| CONTENT | DESCRIPTION | QΤΥ | PART NO | RRP | | | |
|---------|---|-----|----------|-------|---|--|--|
| F | OAM CELL - SHO | СК | ABSORBER | | | | |
| | Up to 45mm Lift | 2 | FC42019B | \$ E: | a | | |
| FC | FC42019B is to be used for all front applications | | | | | | |

| FC42019B is to be used for all front applications | | | | | | |
|---|---------------|---|-----------|----|----|--|
| | | | | | | |
| | TORSION | B | ARS | | | |
| - | 30mm / 1145mm | 1 | 4WTB-1559 | \$ | Pr | |
| Note: Adjust torsion bars after fitting shocks | | | | | | |

| REAR | | | | | | | |
|---|-------------------------|---|----|--|--|--|--|
| REAR SUSPENSION | N CHECK LIST | | | | | | |
| You need to order the following items for the rear end of your vehicle. | | | | | | | |
| | Shock Absorber | 2 | Ea | | | | |
| | Leaf Springs | 2 | Ea | | | | |
| | Leaf Spring Fitment Kit | 1 | Kt | | | | |
| | | | | | | | |

| CONTENT | DESCRIPTION | QTY | PART NO | RRP | | | | |
|---------|-------------------------------|-----|-----------------|------|----|--|--|--|
| NIT | NITROGEN GAS - SHOCK ABSORBER | | | | | | | |
| | OE Height | 2 | BD1382T | \$ E | ≣а | | | |
| | 45mm Lift | 2 | BD1388T | \$ E | Ξа | | | |
| | FOAM CELL - SHOCK ABSORBER | | | | | | | |
| | OE Height | 2 | FC41382 | \$ E | ≣а | | | |
| | 45mm Lift | 2 | FC41388 | \$ E | Ξа | | | |
| | 40MM ADJUSTA | BL | .E - SHOCK ABSO | RBER | | | | |
| | OE Height | 2 | BM401382 | \$ E | Ξа | | | |
| | 45mm Lift | 2 | BM401388 | \$ E | Ξа | | | |

| | | LEAF SPI | RIN | IGS | |
|---|----|---------------------|-----|--------|----------|
| Q | هر | 0-300kg load | 2 | FS213 | \$ Ea |
| | | CONSTANT 300kg load | 2 | FS213H | \$ Ea |

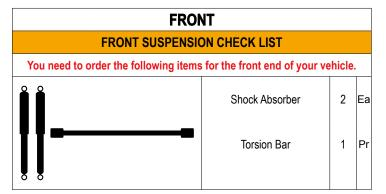
| LEAF SPRING FITMENT KIT | | | | | | | | | |
|---|-------------------------|---|----------|----------|-------|--|--|--|--|
| | Urethane Shackle bushes | | | TDUK-065 | | | | | |
| \cap | U-Bolts | 1 | TDFK-005 | TDUB-039 | \$ Kt | | | | |
| *************************************** | Greaseable Shackles | ' | 1DFK-003 | TDGS-386 | \$ Kt | | | | |
| | Greaseable Pins | | | TDGP-668 | | | | | |

| REAR INDIVIDUAL COMPONENTS | | | | | | | |
|----------------------------|------------------------------|---|----------|----|----|--|--|
| | Urethane Shackle Bush Kit | 1 | TDUK-065 | \$ | Kt | | |
| \cap | U-Bolt Kit | 2 | TDUB-039 | \$ | Kt | | |
| | Greasable Shackle Kit | 1 | TDGS-386 | \$ | Kt | | |
| | Greasable Pin Kit | 1 | TDGP-668 | \$ | Kt | | |

| FRONT REPLACEMENT BUSHES (QTY PER SHOCK) | | | | | | |
|--|---------------------|---|--------|----|----|--|
| | Fits top pin | 2 | TW959 | \$ | Ea | |
| | Fits bottom eyering | 1 | 412772 | \$ | Ea | |

| REAR REPLACEMENT BUSHES (QTY PER SHOCK) | | | | | | |
|---|------------------------------|---|--------|----|----|--|
| | Fits top & bottom eyering | 2 | 404702 | \$ | Ea | |





| R | | | | | |
|-----------------------------|---|---|--|--|--|
| REAR SUSPENSION CHECK LIST | | | | | |
| for the rear end of your ve | hicle. | | | | |
| Shock Absorber | 2 | Ea | | | |
| Coil Springs | 1 | Pr | | | |
| | N CHECK LIST for the rear end of your ve Shock Absorber | N CHECK LIST for the rear end of your vehicle. Shock Absorber 2 | | | |

| CONTENT | DESCRIPTION | QTY | PART NO | RRP | | | | | |
|---------|---|-----|----------|-----|----|--|--|--|--|
| | FOAM CELL - SHOCK ABSORBER | | | | | | | | |
| | Up to 30mm Lift | 2 | FC42019B | \$ | Ea | | | | |
| FO | FC42019B is to be used for all front applications | | | | | | | | |

| CONTENT | DESCRIPTION | QTY | PART NO | RRP | | | | | |
|---------|----------------------------|-----|----------------|------|----|--|--|--|--|
| | FOAM CELL - SHOCK ABSORBER | | | | | | | | |
| Î | Up to 30mm Lift | 2 | FC41460 | \$ 1 | Ea | | | | |
| | 40MM ADJUSTA | ABL | E - SHOCK ABSO | RBER | | | | | |
| 8 | Up to 30mm Lift | 2 | BM401460 | \$ | Ea | | | | |

| TORSION BARS | | | | | | |
|---|-------------|---|-----------|----|----|--|
| - | 30mm/1145mm | 1 | 4WTB-1559 | \$ | Pr | |
| Note: Adjust torsion bars after fitting shocks - ensure an minimum of 60mm droop is maintained. | | | | | | |

| COIL SPRINGS | | | | | | |
|--------------|-----------------------------------|---|--------|----|----|--|
| MIAAAA | 0-300kg load | 1 | TDC045 | \$ | Pr | |
| | 0-300kg load CONSTANT 300kg load | 1 | TDC047 | \$ | Pr | |

| FRONT REPLACEMENT BUSHES (QTY PER SHOCK) | | | | | | | |
|--|---------------------|---|--------|----|----|--|--|
| | Fits top pin | 2 | TW959 | \$ | Ea | | |
| | Fits bottom eyering | 1 | 412772 | \$ | Ea | | |

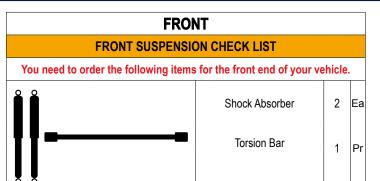
| REAR REPLACEMENT BUSHES (QTY PER SHOCK) | | | | | | | |
|---|---------------------|---|----------|----|----|--|--|
| | Fits top pin | 2 | TW959 | \$ | Ea | | |
| | Fits bottom eyering | 1 | TW038-16 | \$ | Ea | | |



GREAT WALL

2016-2020 EST. LIFT FRONT: 40MM | REAR: 40MM





| CONTENT | DESCRIPTION | QTY | PART NO | RRP | | | |
|----------------------------|---|-----|----------|-------|--|--|--|
| FOAM CELL - SHOCK ABSORBER | | | | | | | |
| | Up to 40mm Lift | 2 | FC42019B | \$ Ea | | | |
| FO | FC42019B is to be used for all front applications | | | | | | |

| 8 | | | | | | |
|---|-------------|---|-----------|----|----|--|
| FC42019B is to be used for all front applications | | | | | | |
| | | | | | | |
| TORSION BARS | | | | | | |
| | 30mm/1145mm | 1 | 4WTB-1559 | \$ | Pr | |

Note: Adjust torsion bars after fitting shocks - ensure an minimum of 60mm droop is maintained.

| REAR | | | | | | | |
|---|-------------------------|---|----|--|--|--|--|
| REAR SUSPENSION CHECK LIST | | | | | | | |
| You need to order the following items for the rear end of your vehicle. | | | | | | | |
| | Shock Absorber | 2 | Ea | | | | |
| | Leaf Springs | 2 | Ea | | | | |
| | Leaf Spring Fitment Kit | 1 | Kt | | | | |
| | | | | | | | |
| 8 8 | | | | | | | |

| CONTENT | DESCRIPTION | ۵T | PART NO | RRP | | | |
|-------------------------------|----------------------------------|----|----------|-----|----|--|--|
| NITROGEN GAS - SHOCK ABSORBER | | | | | | | |
| ٥ | Up to 40mm Lift | 2 | BD1382T | \$ | Ea | | |
| | FOAM CELL - SHOCK ABSORBER | | | | | | |
| | Up to 40mm Lift | 2 | FC41382 | \$ | Ea | | |
| | 40MM ADJUSTABLE - SHOCK ABSORBER | | | | | | |
| 8 | Up to 40mm Lift | 2 | BM401382 | \$ | Ea | | |

| LEAF SPRINGS | | | | | |
|--------------|---------------------|---|--------|----|----|
| Q | 0-300kg load | 2 | FS213 | \$ | Ea |
| | CONSTANT 300kg load | 2 | FS213H | \$ | Ea |

| LEAF SPRING FITMENT KIT | | | | | | | | |
|---|------------------------------|---|----------|---------------|-------|--|--|--|
| | Urethane Shackle Bush Kit | | | TDUK-065 | | | | |
| \bigcap | U-Bolt Kit | | | TDUB-017 | | | | |
| 3 C C C C C C C C C C C C C C C C C C C | Greasable Shackle Kit | 1 | TDFK-006 | -006 TDGS-386 | \$ Kt | | | |
| | Greasable Pin Kit | | | TDGP-668 | | | | |
| | Handbrake Relocation Kit | | | TDSP-025 | | | | |

| REAR INDIVIDUAL COMPONENTS | | | | | | |
|--|------------------------------|---|----------|----|----|--|
| | Urethane Shackle Bush Kit | 1 | TDUK-065 | \$ | Kt | |
| \cap | U-Bolt Kit | 2 | TDUB-017 | \$ | Kt | |
| | Greasable Shackle Kit | 1 | TDGS-386 | \$ | Kt | |
| | Greasable Pin Kit | 1 | TDGP-668 | \$ | Kt | |
| • | Handbrake Relocation Kit | 1 | TDSP-025 | \$ | Kt | |
| Note: Must be fitted to all lift kits. | | | | | | |

| FRONT REPLACEMENT BUSHES (QTY PER SHOCK) | | | | | |
|--|---------------------|---|--------|----|----|
| | Fits top pin | 2 | TW959 | \$ | Ea |
| | Fits bottom eyering | 1 | 412772 | \$ | Ea |

| REAR REPLACEMENT BUSHES (QTY PER SHOCK) | | | | | | |
|---|------------------------------|---|--------|----|----|--|
| | Fits top & bottom eyering | 2 | 404702 | \$ | Ea | |
| | | | | | | |



FRONT SUSPENSION CHECK LIST You need to order the following items for the front end of your vehicle. Assembled struts 2 Ea OR Struts 2 Ea Coil Springs 1 Pr Strut Top (Optional) 2 Ea

| CONTENT | DESCRIPTION | QTY | PART NO | RRP | | | |
|----------|--|-----|------------------------------|--------|--|--|--|
| A | SSEMBLED STRU | TS | - FOAM CELL | | | | |
| Assemble | ed struts are made up of | :1x | strut, 1 x coil 1 x strut to | ор | | | |
| * | No Accessories | 2 | GWM-003 | \$ Ea | | | |
| | With Bar / Bar & Winch | 2 | GWM-004 | \$ Ea | | | |
| 3 | ASSEMBLED ST | RU | TS - 40MM ADJUS | STABLE | | | |
| * | Assembled struts are made up of: 1 x strut, 1 x coil 1 x strut top | | | | | | |
| 8 | No Accessories | 2 | GWM-001 | \$ Ea | | | |
| | With Bar / Bar & Winch | 2 | GWM-002 | \$ Ea | | | |
| | STRUT - FO | ΑN | CELL | | | | |
| Ī | Up to 50mm Lift - Strut Only/ No Coil/ No Strut top | 2 | FC404931 | \$ Ea | | | |
| | STRUT - | 401 | MM ADJUSTABLE | | | | |
| | Up to 50mm Lift - Strut Only/ No Coil/ No Strut top | 2 | BM404931 | \$ Ea | | | |

| REAR | | | | | | | |
|---|---|---|----|--|--|--|--|
| REAR SUSPENSION CHECK LIST | | | | | | | |
| You need to order the following items for the rear end of your vehicle. | | | | | | | |
| | Shock Absorber | 2 | Ea | | | | |
| | Leaf Springs | 2 | Ea | | | | |
| | Leaf Spring Fitment Kit (Based on leaf spring choice) | 1 | Kt | | | | |
| | Bellows Airbags (Optional) | 1 | Kt | | | | |
| | | | | | | | |

| CONTENT | DESCRIPTION | QTY | PART NO | RRP | | | | |
|----------------------------|-----------------|-----|-----------------|-------|--|--|--|--|
| FOAM CELL - SHOCK ABSORBER | | | | | | | | |
| | Up to 40mm Lift | 2 | FC43040 | \$ Ea | | | | |
| | 40MM ADJUSTA | ABI | LE - SHOCK ABSC | RBER | | | | |
| 8 | Up to 40mm Lift | 2 | BM403040 | \$ Ea | | | | |

| | COIL SP | RIN | igs | |
|----------|----------------------------|-----|---------|----------|
| MILLAAAA | No accessories | 1 | TDC1047 | \$ Pr |
| | with Bar or Bar & Winch | 1 | TDC1048 | \$ Pr |

| LEAF SPI | RIN | IGS | |
|----------------------|-----|-------|----------|
| 0-300 kg load | 2 | T87C | \$ Ea |
| CONSTANT 300 kg load | 2 | T87L | \$ Ea |
| CONSTANT 500 kg load | 2 | T87LL | \$ Ea |

| LEAF SPRING FITMENT KIT - FITS T87LL | | | | | | | | |
|--------------------------------------|-------------------------|---|----------|----------|----------|--|--|--|
| | Urethane Shackle bushes | | | TDUK-088 | | | | |
| \cap | U-Bolts | | | TDUB-039 | | | | |
| | Greaseable Shackles | 1 | TDFK-007 | TDGS-390 | \$ Ki | | | |
| | Greaseable Pins | | | | TDGP-668 | | | |
| • | Centre bearing kit | | | TDSP-027 | | | | |



FRONT CONTENT DESCRIPTION FOR PART NO RRP

| REAR | | | | | | | |
|-------------|----------------------------|----|-----------|----------|-------|--|--|
| CONTENT | DESCRIPTION | ۵T | PAR' | RRP | | | |
| LEAF | SPRING FITMEN | ΓK | IT - FITS | T87C / L | | | |
| | Urethane Shackle bushes | | | TDUK-088 | | | |
| \bigcap | U-Bolts | | | TDUB-040 | | | |
| 13 | Greaseable Shackles | 1 | TDFK-008 | TDGS-390 | \$ Kt | | |
| **** | Greaseable Pins | | | TDGP-668 | | | |
| • | Centre bearing kit | | | TDSP-027 | | | |

| | UPPER CONT | RC | LARMS | |
|----|--------------------|----|----------|----------|
| とじ | Upper Control Arms | 1 | TDCA-012 | \$ Pr |

Fitment of Tough Dog Upper Control arms to vehicles that have lifts fitted greater than 50mm may suffer from premature ball joint failure due to droop lengths. The use of strut spacers may also affect the performance and longevity of the UCA ball joint due to the limitations of the spherical bearing housing being breached or bound at full suspension droop. There will be no warranty either expressed or implied if the vehicle is used out of legal driving conditions that will include, but is not limited to, jumping of the vehicle.

| | AIR ASSIST - | BE | LLOWS | |
|--|---------------------------------|----|----------|----------|
| | Bellows Bag Kit - OEM Height | 1 | TDAA-132 | \$ Kt |
| | Bellows Bag Kit - 40mm Lift | 1 | TDAA-133 | \$ Kt |

Note: Separate Air Assist components can be viewed on page 14.

| ı | UPPER CONTROL ARMS - REPLACEMENT COMPONENTS | | | | | | |
|---|--|---|----------|----|----|--|--|
| | Bush Kit to fit one UCA - for TDCA-012 | 1 | TDSK-024 | \$ | Ea | | |
| | Ball joint kit to fit one UCA - for TDCA-012 | 1 | TDSK-025 | \$ | Ea | | |

| FRONT INDIVIDUAL COMPONENTS | | | | | |
|-----------------------------|-----------|---|----------|----|----|
| Tro | Strut Top | 2 | GWM-4931 | \$ | Ea |

| AIR ASSIST - BELLOWS WIRELESS AIR SYSTEM | | | | | | | |
|--|--|---|----------|----|----|--|--|
| | Wireless Air System Suits Bellows Airbags | 1 | TDAS-001 | \$ | Kt | | |

| F | REAR IINDIVIDUAL | . C | OMPONENTS | | |
|--|----------------------------------|-----|-----------|----|----|
| | Urethane Shackle Bush Kit | 1 | TDUK-088 | \$ | Kt |
| \bigcap | U-Bolt Kit - T87C & T87L Only | 2 | TDUB-040 | \$ | Kt |
| \bigcap | U-Bolt Kit - T87LL Only | 2 | TDUB-039 | \$ | Kt |
| | Greasable Shackle Kit | 1 | TDGS-390 | \$ | Kt |
| ************************************** | Greasable Pin Kit | 1 | TDGP-668 | \$ | Kt |
| • | Centre bearing kit | 1 | TDSP-027 | \$ | Ea |
| Note: Must be fitted with all kits. | | | | | |



GREAT WALL TANK 300 2020 ON EST. LIFT FRONT: 50MM | REAR: 50MM



FRONT FRONT SUSPENSION CHECK LIST You need to order the following items for the front end of your vehicle. Assembled struts Ea OR 2 Struts Ea Coil Springs Pr 1 Strut Top (Optional) 2 Ea Upper Control Arms (Optional) Pr

| REA | R | | | | | |
|--------------------------------------|--------------------------------|--------|----|--|--|--|
| REAR SUSPENSION | REAR SUSPENSION CHECK LIST | | | | | |
| You need to order the following item | s for the rear end of your vel | hicle. | | | | |
| ii 33 | Shock Absorber | 2 | Ea | | | |
| | Coil Springs | 1 | Pr | | | |
| | Sway Bar Link Kit | 1 | Kt | | | |
| | Coil Insert Airbags (Optional) | 1 | Kt | | | |
| | | | | | | |

| CONTENT | DESCRIPTION | QTY | PART NO | RR | Р | | | |
|------------------------------|--|-----|------------------------------|-----------|-----|--|--|--|
| ASSEMBLED STRUTS - FOAM CELL | | | | | | | | |
| Assemble | Assembled struts are made up of: 1 x strut, 1 x coil 1 x strut top | | | | | | | |
| | Up to 50mm lift - No Accessories | 2 | GWM-007 | \$ | Ea | | | |
| * | Up to 50mm lift - With Bar / Bar & Winch | 2 | GWM-008 | \$ | Ea | | | |
| ■ | ASSEMBLED STRUTS - 40MM ADJUSTABLE | | | | | | | |
| \$ | Assembled struts are m | ade | up of: 1 x strut, 1 x coil 1 | x strut 1 | top | | | |
| 8 | Up to 50mm lift - No Accessories | 2 | GWM-005 | \$ | Ea | | | |
| | Up to 50mm lift - With Bar / Bar & Winch | 2 | GWM-006 | \$ | Ea | | | |

| CONTENT | DESCRIPTION | QTY | PART NO | RRP | | | | | |
|---------|----------------------------|-----|-----------------|-------|--|--|--|--|--|
| F | FOAM CELL - SHOCK ABSORBER | | | | | | | | |
| ů | Up to 50mm lift | 2 | FC43051 | \$ Ea | | | | | |
| | 40MM ADJUSTA | ABI | LE - SHOCK ABSO | RBER | | | | | |
| 8 | Up to 50mm lift | 2 | BM403051 | \$ Ea | | | | | |

| STRUT - FOAM CELL | | | | | | |
|-------------------|---|-----|---------------|----|----|--|
| | Up to 50mm Lift - Strut Only / No Coil / No Strut Top | 2 | FC404931 | \$ | Ea | |
| | STRUT - | 40I | MM ADJUSTABLE | | | |
| | Up to 50mm Lift - Strut Only / No Coil / No Strut Top | 2 | BM404931 | \$ | Ea | |

| | COIL SP | RIN | IGS | |
|--------------------|--|-----|--------|----------|
| M 1 A A A A | Up to 50mm lift - No Accessories | 1 | TDC974 | \$ Pr |
| | Up to 50mm lift - With Bar / Bar & Winch | 1 | TDC983 | \$ Pr |

| COIL SPRINGS | | | | | |
|----------------------|----------------|---|---------|----|----|
| M 1 1 1 1 1 1 | 0-150kg load | 1 | TDC1098 | \$ | Pr |
| | 150-300kg load | 1 | TDC1099 | \$ | Pr |



GREAT WALL TANK 300 2020 ON EST. LIFT FRONT: 50MM | REAR: 50MM



| FRONT | | | | | | |
|--------------------|--------------------|-----|----------|------|----|--|
| CONTENT | DESCRIPTION | QTY | PART NO | RRP | | |
| UPPER CONTROL ARMS | | | | | | |
| UU | Upper Control Arms | 1 | TDCA-012 | \$ 1 | Pr | |

Fitment of Tough Dog Upper Control arms to vehicles that have lifts fitted greater than 50mm may suffer from premature ball joint failure due to droop lengths. The use of strut spacers may also affect the performance and longevity of the UCA ball joint due to the limitations of the spherical bearing housing being breached or bound at full suspension droop. There will be no warranty either expressed or implied if the vehicle is used out of legal driving conditions that will include, but is not limited to, jumping of the vehicle.

| REAR | | | | | | | |
|---|----------------------------------|-----|----------|----|----|--|--|
| CONTENT | DESCRIPTION | QTY | PART NO | R | RP | | |
| AIR ASSIST - COIL INSERT | | | | | | | |
| | OE height Coil insert bag kit | 1 | TDAA-035 | \$ | Kt | | |
| | 50mm lift Coil insert bag kit | 1 | TDAA-036 | \$ | Kt | | |
| Note: Separate Air Assist components can be viewed on page 14. | | | | | | | |

| UPPER CONTROL ARMS - REPLACEMENT COMPONENTS | | | | | | |
|---|--|---|----------|----|----|--|
| | Bush Kit to fit one UCA - for TDCA-012 | 1 | TDSK-024 | \$ | Ea | |
| | Ball joint kit to fit one UCA - for TDCA-012 | 1 | TDSK-025 | \$ | Ea | |

| AIR ASSIST - COIL INSERT WIRELESS AIR SYSTEM | | | | | |
|--|--|---|----------|----|----|
| | Wireless Air System Suits Coil Insert Airbags | 1 | TDAS-002 | \$ | Kt |

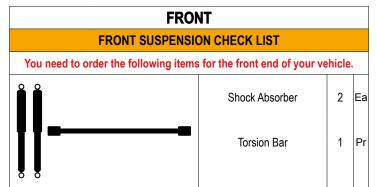
| PANHARD ROD | | | | | |
|-------------|---------------------------------------|---|----------|----|----|
| · | Adjustable | 1 | TDPR-200 | \$ | Ea |
| | Rear Panhard rod replacement bush kit | 1 | TDUK-032 | \$ | Kt |

| FRONT INDIVIDUAL COMPONENTS | | | | | | |
|-----------------------------|-----------|---|----------|----|----|--|
| | Strut Top | 2 | GWM-4931 | \$ | Ea | |

| REAR INDIVIDUAL COMPONENTS | | | | | |
|----------------------------|-------------------|---|----------|----|----|
| | Sway Bar Link Kit | 1 | TDSP-036 | \$ | Kt |







| REAR | | | | | | | |
|---|----------------|---|----|--|--|--|--|
| REAR SUSPENSION CHECK LIST | | | | | | | |
| You need to order the following items for the rear end of your vehicle. | | | | | | | |
| ŮÌ₹₹ | Shock Absorber | 2 | Ea | | | | |
| | Coil Springs | 1 | Pr | | | | |

| CONTENT | DESCRIPTION | QTY | PART NO | RRP | | |
|---|-----------------|-----|----------|-------|--|--|
| F | OAM CELL - SHO | OCK | ABSORBER | | | |
| 0 | Up to 40mm Lift | 2 | FC42019B | \$ Ea | | |
| FC42019B is to be used for all front applications | | | | | | |

| CONTENT | DESCRIPTION | QTY | PART NO | RRP |) | | |
|---------|--|-----------|-----------------------------|-------|----|--|--|
| FOAN | I CELL - SHOCK A | \BS | SORBER (EYE/EYE) | | | | |
| | Up to 40mm Lift | 2 | FC41200 | \$ | Ea | | |
| 2 | FOAM CELL - SHOCK ABSORBER (PIN/EYE) | | | | | | |
| | Up to 40mm Lift | 2 | FC41201B | \$ | Ea | | |
| 1 | 40MM ADJUSTA | ABI (E | LE - SHOCK ABSC EYE/EYE) | RBER | 3 | | |
| | Up to 40mm Lift | 2 | BM401200 | \$ | Ea | | |
| 8 | 40MM ADJUSTA | ABI (F | LE - SHOCK ABSO PIN/EYE) | DRBEF | ₹ | | |
| | Up to 40mm Lift | 2 | BM401201 | \$ | Ea | | |
| Note: C | Note: Check mounts before ordering for eye/eye or Pin/eye. | | | | | | |

| TORSION BARS | | | | | | |
|---|-------------|---|-----------|----|----|--|
| - | 30mm/1145mm | 1 | 4WTB-1559 | \$ | Pr | |
| Note: Adjust torsion bars after fitting shocks - ensure an minimum of 60mm droop is maintained. | | | | | | |

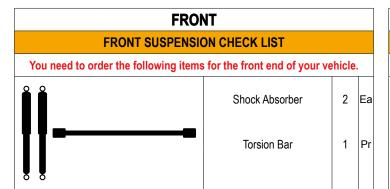
| COIL SPRINGS | | | | | | |
|--------------|--|---|---------|----|----|--|
| | 0-300kg load OE Height (10/95-99 Only) | 1 | TDC290 | \$ | Pr | |
| | 0-300kg load | 1 | TDC267 | \$ | Pr | |
| | CONSTANT 300kg load | 1 | TDC267H | \$ | Pr | |

| FRONT REPLACEMENT BUSHES (QTY PER SHOCK) | | | | | | |
|--|---------------------|---|--------|----|----|--|
| | Fits top pin | 2 | TW959 | \$ | Ea | |
| | Fits bottom eyering | 1 | 412772 | \$ | Ea | |



HOLDEN JACKAROO, ISUZU TROOPER UBS13, 16, 52, 52I 11/1981-1986 EST. LIFT FRONT: 45MM | REAR: 45MM





| REAR | | | | | | | |
|---|---------------------------|---|----|--|--|--|--|
| REAR SUSPENSION CHECK LIST | | | | | | | |
| You need to order the following items for the rear end of your vehicle. | | | | | | | |
| | Shock Absorber | 2 | Ea | | | | |
| | Leaf Springs | 2 | Ea | | | | |
| | Urethane shackle bush kit | 1 | Kt | | | | |
| | U-Bolt kit | 2 | Kt | | | | |
| ● • • 1 1 | Greaseable Pin kit | 1 | Kt | | | | |

| CONTENT | DESCRIPTION | QΤΥ | PART NO | RRP | | | | |
|-------------------------------|---|-----|----------|-------|--|--|--|--|
| NITROGEN GAS - SHOCK ABSORBER | | | | | | | | |
| • | Up to 45mm Lift | 2 | BD2057T | \$ Ea | | | | |
| | FOAM CELL - SHOCK ABSORBER | | | | | | | |
| 8 | Up to 45mm Lift | 2 | FC42057B | \$ Ea | | | | |
| FC42057 | FC42057B is to be fitted to all applications where a Foam Cell or Adjustable shock is fitted to the rear. | | | | | | | |

| CONTENT | DESCRIPTION | QTY | PART NO | RRP | | | | |
|---------|-------------------------------|-----|----------------|------|---|--|--|--|
| NIT | NITROGEN GAS - SHOCK ABSORBER | | | | | | | |
| | OE Height | 2 | BD1382T | \$ E | а | | | |
| | 45mm Lift | 2 | BD1388T | \$ E | а | | | |
| | FOAM CELL | : | SHOCK ABSORB | ER | | | | |
| | OE Height | 2 | FC41382 | \$ E | а | | | |
| I | 45mm Lift | 2 | FC41388 | \$ E | а | | | |
| | 40MM ADJUSTA | BL | E - SHOCK ABSO | RBER | | | | |
| | OE Height | 2 | BM401382 | \$ E | а | | | |
| | 45mm Lift | 2 | BM401388 | \$ E | а | | | |

| TORSION BARS | | | | | | |
|---|------------|---|-----------|----|----|--|
| | 26mm/926mm | 1 | 4WTB-1546 | \$ | Pr | |
| Note: Adjust torsion bars after fitting shocks - ensure an minimum of 60mm droop is maintained. | | | | | | |

| | LEAF SPI | RIN | IGS | |
|-------|---------------------|-----|--------|----------|
| مر به | 0-300kg load | 2 | FS113 | \$ Ea |
| | CONSTANT 300kg load | 2 | FS113H | \$ Ea |

| REAR INDIVIDUAL COMPONENTS | | | | | | |
|----------------------------|------------------------------|---|----------|----|----|--|
| | Urethane Shackle Bush Kit | 1 | TDUK-004 | \$ | Kt | |
| \bigcap | U-Bolt Kit | 2 | TDUB-006 | \$ | Kt | |
| | Greasable Pin Kit | 1 | TDGP-668 | \$ | Kt | |


| FRONT REPLACEMENT BUSHES (QTY PER SHOCK) | | | | | | |
|--|---------------------|---|--------|----|----|--|
| | Fits top pin | 2 | TW959 | \$ | Ea | |
| | Fits bottom eyering | 1 | 412772 | \$ | Ea | |

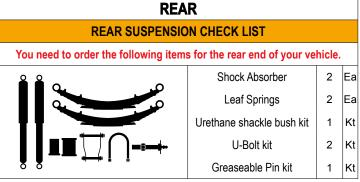
| REAR REPLACEMENT BUSHES (QTY PER SHOCK) | | | | | | |
|---|------------------------------|---|--------|----|----|--|
| | Fits top & bottom eyering | 2 | 404702 | \$ | Ea | |



ISUZU TROOPER







| CONTENT | DESCRIPTION | QTY | PART NO | RRF | • | | | |
|---|-------------------------------|-----|---------------|-----|----|--|--|--|
| NI | NITROGEN GAS - SHOCK ABSORBER | | | | | | | |
| • | Up to 45mm Lift | 2 | BD2057T | \$ | Ea | | | |
| | FOAM CEL | L - | SHOCK ABSORBI | ER | | | | |
| 8 | Up to 45mm Lift | 2 | FC42057B | \$ | Ea | | | |
| FC42057B is to be fitted to all applications where a Foam Cell or Adjustable shock is fitted to the rear. | | | | | | | | |

| CONTENT | DESCRIPTION | QTY | PART NO | RRP | | | | |
|---------|-------------------------------|-----|----------------|-------|--|--|--|--|
| NIT | NITROGEN GAS - SHOCK ABSORBER | | | | | | | |
| | OE Height | 2 | BD1105T | \$ Ea | | | | |
| • | 45mm lift | 2 | BD1106TB | \$ Ea | | | | |
| Ě | FOAM CELI | | SHOCK ABSORBE | ER . | | | | |
| | OE Height | 2 | FC41105 | \$ Ea | | | | |
| I | 45mm lift | 2 | FC41106 | \$ Ea | | | | |
| | 40MM ADJUSTA | BL | E - SHOCK ABSO | RBER | | | | |
| Ü | OE Height | 2 | BM401105 | \$ Ea | | | | |
| | 45mm lift | 2 | BM401106 | \$ Ea | | | | |

| TORSION BARS | | | | | | |
|---|--------------|---|-----------|----|----|--|
| - | 26mm / 997mm | 1 | 4WTB-1548 | \$ | Pr | |
| Note: Adjust torsion bars after fitting shocks - ensure an minimum of 60mm droop is maintained. | | | | | | |

| | LEAF SPI | RIN | IGS | |
|-----|---------------------|-----|--------|----------|
| م ہ | 0-300kg load | 2 | FS113 | \$ Ea |
| | CONSTANT 300kg load | 2 | FS113H | \$ Ea |

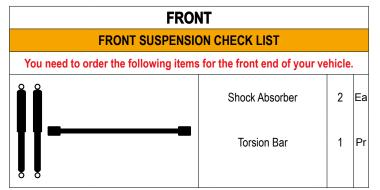
| REAR INDIVIDUAL COMPONENTS | | | | | |
|----------------------------|------------------------------|---|----------|----|----|
| | Urethane Shackle Bush Kit | 1 | TDUK-004 | \$ | Kt |
| \bigcap | U-Bolt Kit | 2 | TDUB-006 | \$ | Kt |
| <u>S</u> | Greasable Pin Kit | 1 | TDGP-668 | \$ | Kt |

| FRONT REPLACEMENT BUSHES (QTY PER SHOCK) | | | | | | |
|--|---------------------|---|--------|----|----|--|
| | Fits top pin | 2 | TW959 | \$ | Ea | |
| | Fits bottom eyering | 1 | 412772 | \$ | Ea | |

| REAR REPLACEMENT BUSHES (QTY PER SHOCK) | | | | | | |
|---|---------------------|---|--------|----|----|--|
| | Fits bottom eyering | 1 | 404702 | \$ | Ea | |
| | Fits top pin | 2 | TW959 | \$ | Ea | |







| REAR | | | | | | | | |
|---------------------------------------|---|---|----|--|--|--|--|--|
| REAR SUSPENSIO | N CHECK LIST | | | | | | | |
| You need to order the following items | You need to order the following items for the rear end of your vehicle. | | | | | | | |
| ÎÎŞŞ | Shock Absorber | 2 | Ea | | | | | |
| | Coil Springs | 1 | Pr | | | | | |

| CONTENT | DESCRIPTION | QΤΥ | PART NO | RRP | | | | |
|---------|---|-----|----------|------|---|--|--|--|
| | FOAM CELL - SHOCK ABSORBER | | | | | | | |
| | Up to 40mm Lift | 2 | FC42019B | \$ E | ā | | | |
| F | FC42019B is to be used for all front applications | | | | | | | |

| CONTENT | DESCRIPTION | QTY | PART NO | RRP | |
|---------|-----------------|-----|----------------|-------|--|
| F | FOAM CELL - SHO | Ck | ABSORBER | | |
| | Up to 40mm Lift | 2 | FC41200 | \$ Ea | |
| | 40MM ADJUSTA | ABI | E - SHOCK ABSC | RBER | |
| 8 | Up to 40mm Lift | 2 | BM401200 | \$ Ea | |

| TORSION BARS | | | | | | |
|---|---------------|---|-----------|----|----|--|
| | 29.3mm/1220mm | 1 | 4WTB-1549 | \$ | Pr | |
| Note: Adjust torsion bars after fitting shocks - ensure an minimum of 60mm droop is maintained. | | | | | | |

| | COIL SPRINGS | - L | JBS 25, 69 | | |
|---------|-------------------------------------|-----|------------|----|----|
| | 0-300kg load | 1 | TDC267 | \$ | Pr |
| | CONSTANT 300kg load | 1 | TDC267H | \$ | Pr |
| MILLAAA | CONSTANT 500kg load | 1 | TDC267HH | \$ | Pr |
| | COIL SPRINGS - UBS 26, 73 WIDE BODY | | | | |
| | 0-300kg load | 1 | TDC267H | \$ | Pr |
| | CONSTANT 300kg load | 1 | TDC267HH | \$ | Pr |

| FRONT REPLACEMENT BUSHES (QTY PER SHOCK) | | | | | |
|--|---------------------|---|--------|----|----|
| | Fits top pin | 2 | TW959 | \$ | Ea |
| | Fits bottom eyering | 1 | 412772 | \$ | Ea |

| REAR REPLACEMENT BUSHES (QTY PER SHOCK) | | | | | |
|---|---------------------|---|--------|----|----|
| | Fits bottom eyering | 1 | 415024 | \$ | Ea |





| FRONT | | | | | | |
|---------|-------------|-----|---------|-----|--|--|
| CONTENT | DESCRIPTION | QTY | PART NO | RRP | | |

| REAR | | | | | |
|---------|----------------|-----|----------------|-----|----|
| CONTENT | DESCRIPTION | QTY | PART NO | RRP | |
| NIT | ROGEN GAS - SH | 100 | CK ABSORBER | | |
| | OE Height | 2 | BD1382T | \$ | Ea |
| | 40mm Lift | 2 | BD1388T | \$ | Ea |
| Å | FOAM CEL | L - | SHOCK ABSORBI | ΕR | |
| | OE Height | 2 | FC41382 | \$ | Ea |
| I | 40mm Lift | 2 | FC41388 | \$ | Ea |
| | 40MM ADJUSTA | ABL | E - SHOCK ABSO | RB | ER |
| | OE Height | 2 | BM401382 | \$ | Ea |
| | 40mm Lift | 2 | BM401388 | \$ | Ea |

| TORSION BARS | | | | | |
|---|---------------------------------|---|-----------|----|----|
| | 26mm / 927mm - 01/81-83 only | 1 | 4WTB-1536 | \$ | Pr |
| | 26mm / 926mm - 83-88 only | 1 | 4WTB-1546 | \$ | Pr |
| Note: Adjust torsion bars after fitting shocks - ensure an minimum of 60mm droop is maintained. | | | | | |



| REAR INDIVIDUAL COMPONENTS | | | | | |
|----------------------------|------------------------------|---|----------|----|----|
| | Urethane Shackle Bush Kit | 1 | TDUK-004 | \$ | Kt |
| \cap | U-Bolt Kit | 2 | TDUB-006 | \$ | Kt |
| | Greasable Shackle Kit | 1 | TDGS-386 | \$ | Kt |
| ····· | Greasable Pin Kit | 1 | TDGP-668 | \$ | Kt |

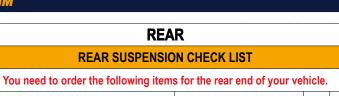
| REAR REPLACEMENT BUSHES (QTY PER SHOCK) | | | | | |
|---|------------------------------|---|--------|----|----|
| | Fits top & bottom eyering | 2 | 404702 | \$ | Ea |

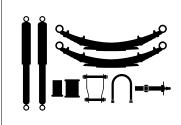


FRONT FRONT SUSPENSION CHECK LIST You need to order the following items for the front end of your vehicle. Shock Absorber 2 Ea Torsion Bar 1 Pr

| CONTENT | DESCRIPTION | QTY | PART NO | RRP | | |
|---------|--|-----|-------------|------|----|--|
| NIT | ROGEN GAS - S | НО | CK ABSORBER | | | |
| | Up to 40mm Lift | 2 | BD2057T | \$ E | Ξa | |
| В | BD2057T is to be used for all front applications | | | | | |

| | 26mm / 997mm - 36mm Spline | 1 | 4WTB-1548 | \$ | Pr | |
|--|-------------------------------|---|-----------|----|----|--|
| | 27mm / 998mm - 33mm Spline | 1 | 4WTB-1566 | \$ | Pr | |
| Check Spline and Diameter prior to ordering. Adjust torsion bars after fitting shocks - ensure an minimum of 60mm droop is maintained. | | | | | | |





| for the rear end of your vehicle. | | | | | | |
|-----------------------------------|---|----|--|--|--|--|
| Shock Absorber | 2 | Ea | | | | |
| Leaf Springs | 2 | Ea | | | | |
| Urethane shackle bush kit | 1 | Kt | | | | |
| U-Bolt kit | 2 | Kt | | | | |
| Greaseable Pin kit | 1 | Kt | | | | |
| Greaseable Shackle kit | 1 | Kt | | | | |
| | | | | | | |

| CONTENT | DESCRIPTION | QTY | PART NO | RRP | |
|----------|----------------------------|-----|----------------|------|---|
| NIT | ROGEN GAS - SH | 100 | CK ABSORBER | | |
| | OE Height | 2 | BD1382T | \$ E | а |
| <u> </u> | 40mm Lift | 2 | BD1388T | \$ E | а |
| | FOAM CELL - SHOCK ABSORBER | | | | |
| | OE Height | 2 | FC41382 | \$ E | а |
| | 40mm Lift | 2 | FC41388 | \$ E | а |
| 8 | 40MM ADJUSTA | ABI | E - SHOCK ABSO | RBER | |
| | OE Height | 2 | BM401382 | \$ E | ā |
| | 40mm Lift | 2 | BM401388 | \$ E | а |

| LEAF SPRINGS | | | | | | |
|--|---------------------|---|---------|----|----|--|
| Check number of leaves - Rare Special Editions have heavier factory leaf packs | | | | | | |
| | 0-300kg load | 2 | FS113 | \$ | Ea | |
| | CONSTANT 300kg load | 2 | FS113H | \$ | Ea | |
| | CONSTANT 500kg load | 2 | FS113HM | \$ | Ea | |

| REAR INDIVIDUAL COMPONENTS | | | | | | |
|----------------------------|------------------------------|---|----------|----|----|--|
| | Urethane Shackle Bush Kit | 1 | TDUK-065 | \$ | Kt | |
| \cap | U-Bolt Kit | 2 | TDUB-005 | \$ | Kt | |
| | Greasable Shackle Kit | 1 | TDGS-386 | \$ | Kt | |
| | Greasable Pin Kit | 1 | TDGP-668 | \$ | Kt | |

| FRONT REPLACEMENT BUSHES (QTY PER SHOCK) | | | | | | |
|--|---------------------|---|--------|----|----|--|
| 0 | Fits top pin | 2 | TW959 | \$ | Ea | |
| | Fits bottom eyering | 1 | 412772 | \$ | Ea | |

| REAR REPLACEMENT BUSHES (QTY PER SHOCK) | | | | | | |
|---|------------------------------|---|--------|----|----|--|
| | Fits top & bottom eyering | 2 | 404702 | \$ | Ea | |





FRONT FRONT SUSPENSION CHECK LIST You need to order the following items for the front end of your vehicle. Shock Absorber 2 Ea Torsion Bar 1 Pr

| REAR | | | | | | | | |
|---------------------------------------|---|---|----|--|--|--|--|--|
| REAR SUSPENSION CHECK LIST | | | | | | | | |
| You need to order the following items | You need to order the following items for the rear end of your vehicle. | | | | | | | |
| | Shock Absorber | 2 | Ea | | | | | |
| | Leaf Springs | 2 | Ea | | | | | |
| | Leaf Spring Fitment Kit | 1 | Kt | | | | | |
| | Bellows Airbags (Optional) | 1 | Kt | | | | | |
| 88 | | | | | | | | |

| CONTENT | DESCRIPTION | QTY | PART NO | RRP | | | | | |
|---------|--|----------------|---|------|---|--|--|--|--|
| F | FOAM CELL - SHOCK ABSORBER | | | | | | | | |
| | Up to 45mm Lift | 2 | FC42019B | \$ E | а | | | | |
| FC42019 | B is to be fitted to all ap or Adjustable shock i | plic s fitt | ations where a Foam Ce ed to the rear. | ll | | | | | |

| CONTENT | DESCRIPTION | QTY | PART NO | RRP | | | | |
|---------|-------------------------------|-----|--------------|-------|--|--|--|--|
| NIT | NITROGEN GAS - SHOCK ABSORBER | | | | | | | |
| | OE Height | 2 | BD1382T | \$ Ea | | | | |
| | 45mm Lift | 2 | BD1388T | \$ Ea | | | | |
| Ĭ | FOAM CELL | : | SHOCK ABSORB | ER | | | | |
| | OE Height | 2 | FC41382 | \$ Ea | | | | |
| | 45mm Lift | 2 | FC41388 | \$ Ea | | | | |
| | 40MM ADJUSTA | BL | E-SHOCK ABSO | RBER | | | | |
| · · | OE HEight | 2 | BM401382 | \$ Ea | | | | |
| | 45mm Lift | 2 | BM401388 | \$ Ea | | | | |

| TORSION BARS | | | | | | |
|---|-------------|---|-----------|----|----|--|
| | 30mm/1145mm | 1 | 4WTB-1559 | \$ | Pr | |
| Note: Adjust torsion bars after fitting shocks - ensure an minimum of 60mm droop is maintained. | | | | | | |

| LEAF SPRINGS | | | | | | |
|--------------|---------------------|---|--------|----|----|--|
| مر یہ | 0-300kg load | 2 | FS213 | \$ | Ea | |
| | CONSTANT 300kg load | 2 | FS213H | \$ | Ea | |

| AIR ASSIST - BELLOWS | | | | | | |
|----------------------|--|-----|-----------------------|-----|----|--|
| | Bellows Bag kit - 45mm lift 1 TDAA-103 \$ | | | | | |
| Note: Sepa | arate Air Assist compone | nts | can be viewed on page | 14. | | |
| AIR ASS | IST - BELLOWS W | /IR | ELESS AIR SYST | ЕМ | | |
| | Wireless Air System Suits Bellows Airbags | 1 | TDAS-001 | \$ | Kt | |

| LEAF SPRING FITMENT KIT | | | | | | | |
|-------------------------|------------------------------|---|------------|----------|-------|--|--|
| | Urethane Shackle Bush Kit | | | TDUK-065 | | | |
| \cap | U-Bolt Kit | | 4 TDEK 005 | TDUB-039 | 0 14 | | |
| \square | Greasable Shackle Kit | 1 | TDFK-005 | TDGS-386 | \$ Kt | | |
| | Greasable Pin Kit | | | TDGP-668 | | | |





| | FRO | TNC | | |
|---------|-------------|-----|---------|-----|
| CONTENT | DESCRIPTION | ΣĮ | PART NO | RRP |

| REAR | | | | | | |
|---------|------------------------------|-----|----------|------|------------|--|
| CONTENT | DESCRIPTION | QTY | PART NO | RRP | | |
| F | REAR INDIVIDUAL COMPONENTS | | | | | |
| | Urethane Shackle Bush Kit | 1 | TDUK-065 | \$ K | ⟨t | |
| \cap | U-Bolt Kit | 2 | TDUB-039 | \$ K | ⟨ t | |
| | Greasable Shackle Kit | 1 | TDGS-386 | \$ K | ⟨ t | |
| ······ | Greasable Pin Kit | 1 | TDGP-668 | \$ K | ⟨ t | |

| FRONT REPLACEMENT BUSHES (QTY PER SHOCK) | | | | | | |
|--|---------------------|---|--------|----|----|--|
| | Fits top pin | 2 | TW959 | \$ | Ea | |
| | Fits bottom eyering | 1 | 412772 | \$ | Ea | |

| REAR REPLACEMENT BUSHES (QTY PER SHOCK) | | | | | | | |
|---|------------------------------|---|--------|----|----|--|--|
| | Fits top & bottom eyering | 2 | 404702 | \$ | Ea | | |





FRONT FRONT SUSPENSION CHECK LIST You need to order the following items for the front end of your vehicle. Assembled struts 2 Ea OR Struts 2 Ea Coil Springs 1 Pr Strut Top (Optional) 2 Ea

| CONTENT | DESCRIPTION | QTY | PART NO | RRP | | | |
|----------|------------------------------------|-------|------------------------------|---------|-----|--|--|
| A | SSEMBLED STRU | TS | - FOAM CELL | | | | |
| Assemble | ed struts are made up of | : 1 x | strut, 1 x coil 1 x strut to | р | | | |
| | Up to Steel Bar | 2 | HOL-003 | \$ | Ea | | |
| * | With Steel Bar & Winch | 2 | HOL-004 | \$ | Ea | | |
| 3 | ASSEMBLED STRUTS - 40MM ADJUSTABLE | | | | | | |
| \$ | Assembled struts are m | ade | up of: 1 x strut, 1 x coil 1 | x strut | top | | |
| 8 | Up to Steel Bar | 2 | HOL-001 | \$ | Ea | | |
| | With Steel Bar & Winch | 2 | HOL-002 | \$ | Ea | | |

| STRUT - FOAM CELL | | | | | | |
|-------------------|---|---|----------|----|----|--|
| I | Up to 40mm Lift - Strut Only/ No Coil/ No Strut Top | 2 | FC404200 | \$ | Ea | |
| I | STRUT - 40MM ADJUSTABLE | | | | | |
| | Up to 40mm Lift - Strut Only/ No Coil/ No Strut Top | 2 | BM404200 | \$ | Ea | |

| COIL SPRINGS | | | | | |
|--------------|---------------------------------------|---|--------|----|----|
| MIAAAA | Up to Steel Bar - 40mm lift | 1 | TDC270 | \$ | Pr |
| | With Steel Bar & Winch - 40mm lift | 1 | TDC974 | \$ | Pr |

| REAR | | | | | | | | | |
|---------------------------------------|---|---|----|--|--|--|--|--|--|
| REAR SUSPENSION CHECK LIST | | | | | | | | | |
| You need to order the following items | You need to order the following items for the rear end of your vehicle. | | | | | | | | |
| | Shock Absorber | 2 | Ea | | | | | | |
| | Leaf Springs | 2 | Ea | | | | | | |
| | Leaf Spring Fitment kit | 1 | Kt | | | | | | |
| | Bellows Airbags (Optional) | 1 | Kt | | | | | | |
| — — — I | | | | | | | | | |

| CONTENT | DESCRIPTION | QTY | PART NO | RRP | | | | | |
|---------|-------------------------------|-----|-----------------|-------|--|--|--|--|--|
| NIT | NITROGEN GAS - SHOCK ABSORBER | | | | | | | | |
| | Up to 40mm Lift | 2 | BD1382T | \$ Ea | | | | | |
| | FOAM CELL - SHOCK ABSORBER | | | | | | | | |
| | Up to 40mm Lift | 2 | FC41382 | \$ Ea | | | | | |
| 8 | 40MM ADJUSTA | \BI | LE - SHOCK ABSO | RBER | | | | | |
| | Up to 40mm Lift | 2 | BM401382 | \$ Ea | | | | | |

| LEAF SPRINGS | | | | | | |
|--------------|---------------------|---|---------|----|----|--|
| | 0-300 kg load | 2 | FS214C | \$ | Ea | |
| | CONSTANT 300kg load | 2 | FS214L | \$ | Ea | |
| | CONSTANT 500kg load | 2 | FS214LL | \$ | Ea | |





| FRONT | | | | | |
|---------|-------------|-----|---------|-----|--|
| CONTENT | DESCRIPTION | QTY | PART NO | RRP | |

| REAR | | | | | | | | |
|-------------------------|-------------------------|-----|----------|----------|----|-----|--|--|
| CONTENT | DESCRIPTION | QTY | PAR' | RRP | | | | |
| LEAF SPRING FITMENT KIT | | | | | | | | |
| | Urethane Shackle bushes | | | TDUK-071 | | | | |
| \cap | U-Bolts | 4 | TDEK 000 | TDUB-016 | œ. | 1/1 | | |
| | Greaseable Shackles | 1 | TDFK-009 | TDGS-391 | Ф | Kt | | |
| <u>5</u> | Greaseable Pins | | | TDGP-668 | | | | |

| UPPER CONTROL ARMS | | | | | | | |
|--------------------|--------------------|---|----------|----|----|--|--|
| UU | Upper Control Arms | 1 | TDCA-001 | \$ | Pr | | |

Fitment of Tough Dog Upper Control arms to vehicles that have lifts fitted greater than 50mm may suffer from premature ball joint failure due to droop lengths. The use of strut spacers may also affect the performance and longevity of the UCA ball joint due to the limitations of the spherical bearing housing being breached or bound at full suspension droop. There will be no warranty either expressed or implied if the vehicle is used out of legal driving conditions that will include, but is not limited to, jumping of the vehicle.

| AIR ASSIST - BELLOWS | | | | | | | |
|--|---------------------------------|---|----------|----|----|--|--|
| | Bellows Bag Kit - OEM Height | 1 | TDAA-118 | \$ | Kt | | |
| | Bellows Bag Kit - 40mm Lift | 1 | TDAA-104 | \$ | Kt | | |
| Note: Separate Air Assist components can be viewed on page 14. | | | | | | | |

| UPPER CONTROL ARMS - REPLACEMENT COMPONENTS | | | | | | | |
|--|---|----------|----|----|--|--|--|
| Bush Kit to fit one UCA - for TDCA-001 | 1 | TDSK-030 | \$ | Ea | | | |
| Ball joint kit to fit one UCA - for TDCA-001 | 1 | TDSK-031 | \$ | Ea | | | |

| FRONT INDIVIDUAL COMPONENTS | | | | | | | |
|-----------------------------|-----------|---|----------|----|----|--|--|
| • E •O | Strut Top | 2 | ISU-4929 | \$ | Ea | | |

| AIR ASSIST - BELLOWS WIRELESS AIR SYSTEM | | | | | | | |
|--|--|---|----------|----|----|--|--|
| | Wireless Air System Suits Bellows Airbags | 1 | TDAS-001 | \$ | Kt | | |

| REAR INDIVIDUAL COMPONENTS | | | | | | |
|----------------------------|------------------------------|---|----------|----|----|--|
| | Urethane Shackle Bush Kit | 1 | TDUK-071 | \$ | Kt | |
| \bigcap | U-Blt Kit | 2 | TDUB-016 | \$ | Kt | |
| | Greasable Shackle Kit | 1 | TDGS-391 | \$ | Kt | |
| ······· | Greasable Pin Kit | 1 | TDGP-668 | \$ | Kt | |

| FRONT REPLACEMENT BUSHES (QTY PER SHOCK) | | | | | |
|--|---------------------|---|------------|----|----|
| | Fits bottom eyering | 1 | ADJ300/40A | \$ | Ea |

| REAR REPLACEMENT BUSHES (QTY PER SHOCK) | | | | | |
|---|------------------------------|---|--------|----|----|
| | Fits top & bottom eyering | 2 | 404702 | \$ | Ea |



HOLDEN COLORADO RG MMU142, GH1700 06/2016-2023 EST. LIFT FRONT: 40MM | REAR: 40MM



FRONT FRONT SUSPENSION CHECK LIST You need to order the following items for the front end of your vehicle. Assembled struts OR Struts Coil Springs 1 Pr Strut Top (Optional) 2 Ea

| CONTENT | DESCRIPTION | QTY | PART NO | F | RRP | | |
|------------------------------|--|-------|-----------------------------|-----|-----|--|--|
| ASSEMBLED STRUTS - FOAM CELL | | | | | | | |
| Assemble | ed struts are made up of | : 1 x | strut, 1 x coil 1 x strut t | ор | | | |
| | Up to Steel Bar | 2 | HOL-003 | \$ | Ea | | |
| : | With Steel Bar & Winch | 2 | HOL-004 | \$ | Ea | | |
| \$ | ASSEMBLED ST | RU | TS - 40MM ADJU | STA | BLE | | |
| | Assembled struts are made up of: 1 x strut, 1 x coil 1 x strut top | | | | | | |
| Ţ | Up to Steel Bar | 2 | HOL-001 | \$ | Ea | | |
| | With Steel Bar & Winch | 2 | HOL-002 | \$ | Ea | | |
| | STRUT - FO | ΑN | CELL | | | | |
| Ī | Up to 40mm Lift - Strut Only/ No Coil/ No Strut Top | 2 | FC404200 | \$ | Ea | | |
| 1 | STRUT - | 40I | MM ADJUSTABLE | | | | |
| | Up to 40mm Lift - Strut Only/ No Coil/ No Strut Top | 2 | BM404200 | \$ | Ea | | |

| REAR | | | | | | | | |
|---|----------------------------|---|----|--|--|--|--|--|
| REAR SUSPENSION CHECK LIST | | | | | | | | |
| You need to order the following items for the rear end of your vehicle. | | | | | | | | |
| | Shock Absorber | 2 | Ea | | | | | |
| | Leaf Springs | 2 | Ea | | | | | |
| | Leaf Spring Fitment kit | 1 | Kt | | | | | |
| | Bellows Airbags (Optional) | 1 | Kt | | | | | |
| ■ ■ — — | | | | | | | | |

| CONTENT | DESCRIPTION | QTY | PART NO | RRP | | | | | |
|----------|----------------------------------|-----|---------------|-------|--|--|--|--|--|
| NIT | NITROGEN GAS - SHOCK ABSORBER | | | | | | | | |
| | Up to 40mm Lift | 2 | BD1382T | \$ Ea | | | | | |
| <u> </u> | FOAM CEL | L - | SHOCK ABSORBE | R | | | | | |
| | Up to 40mm Lift | 2 | FC41382 | \$ Ea | | | | | |
| 8 | 40MM ADJUSTABLE - SHOCK ABSORBER | | | | | | | | |
| | Up to 40mm Lift | 2 | BM401382 | \$ Ea | | | | | |

| | COIL SPI | RIN | IGS | |
|---------------|---------------------------------------|-----|--------|----------|
| | Up to Steel Bar - 40mm lift | 1 | TDC270 | \$ Pr |
| WVVV Y | With Steel Bar & Winch - 40mm lift | 1 | TDC974 | \$ Pr |

| LEAF SPRINGS | | | | | | |
|--------------|---------------------|---|---------|----|----|--|
| | 0-300 kg load | 2 | FS214C | \$ | Ea | |
| | CONSTANT 300kg load | 2 | FS214L | \$ | Ea | |
| | CONSTANT 500kg load | 2 | FS214LL | \$ | Ea | |

| LEAF SPRING FITMENT KIT | | | | | | | | |
|-------------------------|-------------------------|---|----------|----------|-------|--|--|--|
| | Urethane Shackle bushes | | | TDUK-071 | | | | |
| \cap | U-Bolts | | | TDUB-016 | | | | |
| | Greaseable Shackles | 1 | TDFK-010 | TDGS-391 | \$ Kt | | | |
| | Greaseable Pins | | | TDGP-668 | | | | |
| | Hand Brake Bracket | | | TDSK-021 | | | | |



HOLDEN COLORADO RG MMU142, GH1700 06/2016-2023 EST. LIFT FRONT: 40MM | REAR: 40MM



| FRONT | | | | | | | | |
|---------|--------------------|-----|----------|----|-----|--|--|--|
| CONTENT | DESCRIPTION | QTY | PART NO | | RRP | | | |
| | UPPER CONTROL ARMS | | | | | | | |
| UU | Upper Control Arms | 1 | TDCA-001 | \$ | Pr | | | |

Fitment of Tough Dog Upper Control arms to vehicles that have lifts fitted greater than 50mm may suffer from premature ball joint failure due to droop lengths. The use of strut spacers may also affect the performance and longevity of the UCA ball joint due to the limitations of the spherical bearing housing being breached or bound at full suspension droop. There will be no warranty either expressed or implied if the vehicle is used out of legal driving conditions that will include, but is not limited to, jumping of the vehicle.

| REAR | | | | | | |
|--|---------------------------------|-----|----------|-------|--|--|
| CONTENT | DESCRIPTION | QTY | PART NO | RRP | | |
| AIR ASSIST - BELLOWS | | | | | | |
| 22 | Bellows Bag Kit - OEM Height | 1 | TDAA-118 | \$ Kt | | |
| | Bellows Bag Kit - 40mm Lift | 1 | TDAA-104 | \$ Kt | | |
| Note: Separate Air Assist components can be viewed on page 14. | | | | | | |

| UPPER CONTROL ARMS - REPLACEMENT COMPONENTS | | | | | | |
|--|---|----------|----|----|--|--|
| Bush Kit to fit one UCA - for TDCA-001 | 1 | TDSK-030 | \$ | Ea | | |
| Ball joint kit to fit one UCA - for TDCA-001 | 1 | TDSK-031 | \$ | Ea | | |

| FRONT INDIVIDUAL COMPONENTS | | | | | | |
|-----------------------------|-----------|---|----------|----|----|--|
| T .0 | Strut Top | 2 | ISU-4929 | \$ | Ea | |

| AIR ASSIST - BELLOWS WIRELESS AIR SYSTEM | | | | | |
|--|--|---|----------|----|----|
| | Wireless Air System Suits Bellows Airbags | 1 | TDAS-001 | \$ | Kt |

| F | REAR INDIVIDUAL COMPONENTS | | | | | | |
|-----------|---|---|----------|----|----|--|--|
| | Urethane Shackle Bush Kit | 1 | TDUK-071 | \$ | Kt | | |
| \bigcap | U-Bolt Kit | 2 | TDUB-016 | \$ | Kt | | |
| | Greasable Shackle Kit | 1 | TDGS-391 | \$ | Kt | | |
| ······ | Greasable Pin Kit | 1 | TDGP-668 | \$ | Kt | | |
| | Handbrake relocation bracket - required for MY17 (06/16) On | 1 | TDSK-021 | \$ | Ea | | |

| FRONT REPLACEMENT BUSHES (QTY PER SHOCK) | | | | | |
|--|---------------------|---|------------|----|----|
| | Fits bottom eyering | 1 | ADJ300/40A | \$ | Ea |

| REAR REPLACEMENT BUSHES (QTY PER SHOCK) | | | | | | |
|---|------------------------------|---|--------|----|----|--|
| | Fits top & bottom eyering | 2 | 404702 | \$ | Ea | |





FRONT SUSPENSION CHECK LIST You need to order the following items for the front end of your vehicle. Assembled struts 2 Ea OR Struts 2 Ea Coil Springs 1 Pr Strut Top (Optional) 2 Ea

| CONTENT | DESCRIPTION | QTY | PART NO | RRP | | | |
|------------------------------|--|-----|------------------------------|-----|----|--|--|
| ASSEMBLED STRUTS - FOAM CELL | | | | | | | |
| Assemble | ed struts are made up of | 1 x | strut, 1 x coil 1 x strut to | р | | | |
| | Up to Steel Bar | 2 | HOL-003 | \$ | Ea | | |
| * | With Steel Bar & Winch | 2 | HOL-004 | \$ | Ea | | |
| * | ASSEMBLED STRUTS - 40MM ADJUSTABLE | | | | | | |
| \$ | Assembled struts are made up of: 1 x strut, 1 x coil 1 x strut top | | | | | | |
| 8 | Up to Steel Bar | 2 | HOL-001 | \$ | Ea | | |
| | With Steel Bar & Winch | 2 | HOL-002 | \$ | Ea | | |

| STRUT - FOAM CELL | | | | | |
|-------------------|---|-----|---------------|----|----|
| I | Up to 40mm Lift - Strut Only/ No Coil/ No Strut Top | 2 | FC404200 | \$ | Ea |
| I | STRUT - | 40I | MM ADJUSTABLE | | |
| | Up to 40mm Lift - Strut Only/ No Coil/ No Strut Top | 2 | BM404200 | \$ | Ea |

| COIL SPRINGS | | | | | |
|--------------|---------------------------|---|--------|----|----|
| M 1 A A A A | Up to Steel bar | 1 | TDC270 | \$ | Pr |
| | With Steel Bar & Winch | 1 | TDC974 | \$ | Pr |

| REAR | | | | | |
|---|--------------------------------|---|----|--|--|
| REAR SUSPENSION CHECK LIST | | | | | |
| You need to order the following items for the rear end of your vehicle. | | | | | |
| ii 33 | Shock Absorber | 2 | Ea | | |
| | Coil Springs | 1 | Pr | | |
| | Coil Insert Airbags (Optional) | 1 | Kt | | |

| CONTENT | DESCRIPTION | QTY | PART NO | RRP | |
|----------|----------------------------|-----|----------------|-------|--|
| NIT | ROGEN GAS - SH | 100 | CK ABSORBER | | |
| | Up to 40mm Lift | 2 | BD1125T | \$ Ea | |
| <u> </u> | FOAM CELL - SHOCK ABSORBER | | | | |
| | Up to 40mm Lift | 2 | FC41125 | \$ Ea | |
| 8 | 40MM ADJUSTA | BI | E - SHOCK ABSO | RBER | |
| | Up to 40mm Lift | 2 | BM401125 | \$ Ea | |

| COIL SPRINGS | | | | | |
|--------------|-----------------------------------|---|---------|----|----|
| MILLAAA | 0-300kg load | 1 | TDC271 | \$ | Pr |
| WVVV | 0-300kg load CONSTANT 300kg load | 1 | TDC271H | \$ | Pr |





| FRONT | | | | | | |
|---------|--------------------|-----|----------|-----|----|--|
| CONTENT | DESCRIPTION | ΩTΥ | PART NO | RRP | | |
| | UPPER CONTROL ARMS | | | | | |
| UU | Upper Control Arms | 1 | TDCA-001 | \$ | Pr | |

Fitment of Tough Dog Upper Control arms to vehicles that have lifts fitted greater than 50mm may suffer from premature ball joint failure due to droop lengths. The use of strut spacers may also affect the performance and longevity of the UCA ball joint due to the limitations of the spherical bearing housing being breached or bound at full suspension droop. There will be no warranty either expressed or implied if the vehicle is used out of legal driving conditions that will include, but is not limited to, jumping of the vehicle.

| REAR | | | | | | |
|--|---------------------------------|-----|----------|----|----|--|
| CONTENT | DESCRIPTION | QTY | PART NO | F | RP | |
| | AIR ASSIST - COIL INSERT | | | | | |
| | Coil Insert bag - OEM Height | 1 | TDAA-013 | \$ | Kt | |
| | Coil Insert bag - 40mm lift | 1 | TDAA-005 | \$ | Kt | |
| Note: Separate Air Assist components can be viewed on page 14. | | | | | | |

| UPPER CONTROL ARMS - REPLACEMENT COMPONENTS | | | | | | |
|--|---|----------|----|----|--|--|
| Bush Kit to fit one UCA - for TDCA-001 | 1 | TDSK-030 | \$ | Ea | | |
| Ball joint kit to fit one UCA - for TDCA-001 | 1 | TDSK-031 | \$ | Ea | | |


| FRONT INDIVIDUAL COMPONENTS | | | | | |
|-----------------------------|-----------|---|----------|----|----|
| | Strut Top | 2 | ISU-4929 | \$ | Ea |

| FRONT REPLACEMENT BUSHES (QTY PER SHOCK) | | | | | |
|--|---------------------|---|------------|----|----|
| Î | Fits bottom eyering | 1 | ADJ300/40A | \$ | Ea |

| AIR ASSIST - BELLOWS WIRELESS AIR SYSTEM | | | | | | |
|--|--|---|----------|----|----|--|
| | Wireless Air System Suits Coil Insert Airbags | 1 | TDAS-002 | \$ | Kt | |

| REAR REPLACEMENT BUSHES (QTY PER SHOCK) | | | | | | | | | |
|---|---------------------|---|----------|----|----|--|--|--|--|
| | Fits top pin | 2 | TW959 | \$ | Ea | | | | |
| | Fits bottom eyering | 1 | TW040-14 | \$ | Ea | | | | |





| REAR | | | | | | | | | | |
|---|----------------|-----|----------------|-----|------|--|--|--|--|--|
| REAR SUSPENSION CHECK LIST | | | | | | | | | | |
| You need to order the following items for the rear end of your vehicle. | | | | | | | | | | |
| | \$\$ | | Shock Absorber | 2 | . Ea | | | | | |
| | | | Coil Springs | 1 | Pr | | | | | |
| | | | | | | | | | | |
| CONTENT | DESCRIPTION | QTY | PART NO | R | RP | | | | | |
| F | OAM CELL - SHO | CK | ABSORBER | | | | | | | |
| ۵ | OE Height | 2 | FC41120B | \$ | Ea | | | | | |
| | 45mm Lift | 2 | FC41121B | \$ | Ea | | | | | |
| I | 40MM ADJUSTA | BL | E - SHOCK ABSO | RBI | ER | | | | | |
| | OE Height | 2 | BM401120 | \$ | Ea | | | | | |
| ₹ | 45mm Lift | 2 | BM401121 | \$ | Ea | | | | | |

| TORSION BARS | | | | | | | | |
|---|---------------|---|-----------|----|----|--|--|--|
| - | 27.5mm/1275mm | 1 | 4WTB-1725 | \$ | Pr | | | |
| Note: Adjust torsion bars after fitting shocks - ensure an minimum of 60mm droop is maintained. | | | | | | | | |

| COIL SPRINGS | | | | | | | |
|---------------|---------------------|---|----------|----|----|--|--|
| MILLAAA | 0-300kg load | 1 | TDC680 | \$ | Pr | | |
| WVVV y | CONSTANT 300kg load | 1 | TDC632SL | \$ | Pr | | |

| FRONT REPLACEMENT BUSHES (QTY PER SHOCK) | | | | | | | | |
|--|---------------------|---|--------|----|----|--|--|--|
| | Fits top pin | 2 | 402267 | \$ | Ea | | | |
| | Fits bottom eyering | 1 | 412773 | \$ | Ea | | | |

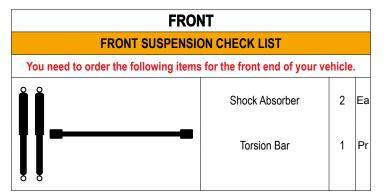
| REAR REPLACEMENT BUSHES (QTY PER SHOCK) | | | | | | | | |
|---|---------------------|---|----------|----|----|--|--|--|
| | Fits top pin | 2 | 402267 | \$ | Ea | | | |
| | Fits bottom eyering | 1 | ADJ00191 | \$ | Ea | | | |

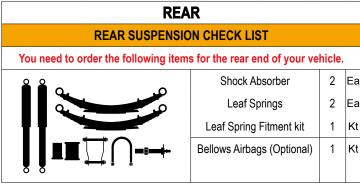


THIS PAGE IS INTENTIONALLY BLANK









| CONTENT | DESCRIPTION | QΤΥ | PART NO | RRP | | | | | | |
|---|---|-----|---------|-----|--|--|--|--|--|--|
| FOAM CELL - SHOCK ABSORBER | | | | | | | | | | |
| Up to 45mm Lift 2 FC42019B \$ Ea | | | | | | | | | | |
| FC42019B is to | FC42019B is to be fitted to all applications where a Foam Cell or Adjustable shock is fitted to the rear. | | | | | | | | | |

| CONTENT | DESCRIPTION | QTY | PART NO | RRP | | | | | |
|-------------------------------|----------------------------|-----|----------------|------|----|--|--|--|--|
| NITROGEN GAS - SHOCK ABSORBER | | | | | | | | | |
| | OE Height | 2 | BD1382T | \$ 1 | Ea | | | | |
| | 45mm Lift | 2 | BD1388T | \$ 1 | Ea | | | | |
| Ů | FOAM CELL - SHOCK ABSORBER | | | | | | | | |
| | OE Height | 2 | FC41382 | \$ 1 | Ea | | | | |
| | 45mm Lift | 2 | FC41388 | \$ 1 | Ea | | | | |
| | 40MM ADJUSTA | \BI | E - SHOCK ABSC | RBER | | | | | |
| 9 | OE Height | 2 | BM401382 | \$ 1 | Ea | | | | |
| | 45mm Lift | 2 | BM401388 | \$ I | Ea | | | | |

| TORSION BARS | | | | | | | | |
|---|-------------|---|-----------|----|----|--|--|--|
| | 30mm/1145mm | 1 | 4WTB-1559 | \$ | Pr | | | |
| Note: Adjust torsion bars after fitting shocks - ensure an minimum of 60mm droop is maintained. | | | | | | | | |

| LEAF SPRINGS | | | | | | | | |
|--------------|---------------------|---|--------|----|----|--|--|--|
| | 0-300kg load | 2 | FS213 | \$ | Ea | | | |
| | CONSTANT 300kg load | 2 | FS213H | \$ | Ea | | | |
| | | | | | | | | |

| LEAF SPRING FITMENT KIT | | | | | | | | | | |
|-------------------------|------------------------------|---|----------|----------|-------|--|--|--|--|--|
| | Urethane Shackle Bush Kit | | | TDUK-065 | | | | | | |
| \cap | U-Bolt Kit | 1 | TDFK-005 | TDUB-039 | ф IZ4 | | | | | |
| | Greasable Shackle Kit | 1 | 1DFK-005 | TDGS-386 | \$ Kt | | | | | |
| | Greasable Pin Kit | | | TDGP-668 | | | | | | |

| AIR ASSIST - BELLOWS | | | | | | | | |
|--|---|-----|-----------------------|-----|----|--|--|--|
| Bellows Bag Kit - 45mm Lift 1 TDAA-103 \$ | | | | | | | | |
| Note: Sepa | arate Air Assist compone | nts | can be viewed on page | 14. | | | | |
| AIR ASS | IST - BELLOWS W | /IR | ELESS AIR SYST | ЕМ | | | | |
| | Wireless Air System Suits Bellows Bags | 1 | TDAS-001 | \$ | Kt | | | |



ISUZU
D-MAX
RA, RC MY09-MY11
04/2008-2012
EST. LIFT FRONT: 45MM | REAR: 45MM





| REAR | | | | | | | |
|---------|------------------------------|---|----------|----|----|--|--|
| CONTENT | ONTENT DESCRIPTION | | | |) | | |
| F | REAR INDIVIDUAL COMPONENTS | | | | | | |
| | Urethane Shackle Bush Kit | 1 | TDUK-065 | \$ | Kt | | |
| \cap | U-Bolt Kit | 2 | TDUB-039 | \$ | Kt | | |
| | Greasable Shackle Kit | 1 | TDGS-386 | \$ | Kt | | |
| | Greasable Pin Kit | 1 | TDGP-668 | \$ | Kt | | |

| FRONT RI | EPLACEMENT BU | SH | ES (QTY PER SHO | ock | () |
|----------|---------------------|----|-----------------|-----|----|
| | Fits top pin | 2 | TW959 | \$ | Ea |
| | Fits bottom eyering | 1 | 412772 | \$ | Ea |

| REAR REPLACEMENT BUSHES (QTY PER SHOCK) | | | | | | |
|---|------------------------------|---|--------|----|----|--|
| | Fits top & bottom eyering | 2 | 404702 | \$ | Ea | |



D-MAX RT MY12 05/2012-04/2016 & 4/2016-8/2020 EST, LIFT FRONT: 40MM | REAR: 40MM



FRONT FRONT SUSPENSION CHECK LIST You need to order the following items for the front end of your vehicle. Assembled struts 2 Ea OR Struts 2 Ea Coil Springs 1 Pr Strut Top (Optional) 2 Ea

| CONTENT | DESCRIPTION | QTY | PART NO | F | RRP | | |
|------------------------------|--|------|-----------------------------|-----|-----|--|--|
| ASSEMBLED STRUTS - FOAM CELL | | | | | | | |
| Assemble | ed struts are made up of | :1 x | strut, 1 x coil 1 x strut t | ор | | | |
| | Petrol / Diesel Alloy Bar | 2 | HOL-003 | \$ | Ea | | |
| | Petrol / Diesel Steel Bar | 2 | HOL-004 | \$ | Ea | | |
| * | Petrol / Diesel Steel Bar & Winch | 2 | HOL-006 | \$ | Ea | | |
| ₹ | ASSEMBLED ST | RU | TS - 40MM ADJU | STA | BLE | | |
| | Assembled struts are made up of: 1 x strut, 1 x coil 1 x strut top | | | | | | |
| Ţ | Petrol / Diesel Up to Alloy Bar | 2 | HOL-001 | \$ | Ea | | |
| | Petrol / Diesel Steel Bar | 2 | HOL-002 | \$ | Ea | | |
| | Petrol / Diesel Steel Bar & Winch | 2 | HOL-005 | \$ | Ea | | |
| | STRUT - FO | ΑN | CELL | | | | |
| Ī | Up to 40mm Lift - Strut Only/ No Coil/ No Strut Top | 2 | FC404200 | \$ | Ea | | |
| I | STRUT - | 401 | MM ADJUSTABLE | | | | |
| Ţ | Up to 40mm Lift - Strut Only/ No Coil/ No Strut Top | 2 | BM404200 | \$ | Ea | | |

| REAR | | | | | | | | | |
|---------------------------------------|---|---|----|--|--|--|--|--|--|
| REAR SUSPENSIO | REAR SUSPENSION CHECK LIST | | | | | | | | |
| You need to order the following items | You need to order the following items for the rear end of your vehicle. | | | | | | | | |
| | Shock Absorber | 2 | Ea | | | | | | |
| | Leaf Springs | 2 | Ea | | | | | | |
| | Leaf Spring fitment kit (Based on leaf spring choice) | 1 | Kt | | | | | | |
| | Bellows Airbags (Optional) | 1 | Kt | | | | | | |

| CONTENT | DESCRIPTION | QTY | PART NO | RRP |
|---------|-----------------|-----|----------------|-------|
| NIT | ROGEN GAS - SH | 100 | CK ABSORBER | |
| | Up to 40mm lift | 2 | BD1382T | \$ Ea |
| | FOAM CELI | L - | SHOCK ABSORB | ER . |
| | Up to 40mm Lift | 2 | FC41382 | \$ Ea |
| | Super Soft Ride | 2 | FC43032 | \$ Ea |
| | 40MM ADJUSTA | ABI | E - SHOCK ABSC | RBER |
| | Up to 40mm Lift | 2 | BM401382 | \$ Ea |

| COIL SPRINGS | | | | | | |
|--------------|--------------------------------------|---|---------|----|----|--|
| | No Accessories 40mm lift | 1 | TDC270 | \$ | Pr | |
| | Steel Bar 40mm lift | 1 | TDC974 | \$ | Pr | |
| | Steel Bar / Bar & winch 40mm lift | 1 | TDC974H | \$ | Pr | |

| LEAF SPI | RIN | IGS | |
|---------------------|-----|---------|----------|
| 0-300kg load | 2 | FS214C | \$ Ea |
| CONSTANT 300kg load | 2 | FS214L | \$ Ea |
| CONSTANT 500kg load | 2 | FS214LL | \$ Ea |



05/2012-04/2016 & 4/2016-8/2020 LIFT FRONT: 40MM | REAR: 40MM



| FRONT | | | | | |
|---------|-------------|-----|---------|-----|--|
| CONTENT | DESCRIPTION | ΩTY | PART NO | RRP | |

| REAR | | | | | | |
|----------|-----------------------------|-----|------------------|-----------|------|-----|
| CONTENT | DESCRIPTION | QTY | PAR [*] | RRP | | |
| LEAF SPR | ING FITMENT KIT | - F | TTS 04/20 | 16 TO 8/ | 2020 | |
| | Urethane Shackle bushes | | | TDUK-071 | | |
| \cap | U-Bolts | 4 | TDFK-009 | TDUB-016 | œ. | 1/1 |
| | Greaseable Shackles | 1 | 1DFK-009 | TDGS-391 | \$ | Kt |
| <u>:</u> | Greaseable Pins | | | TDGP-668 | | |
| LEAF SPF | RING FITMENT KIT | - F | ITS 05/20 | 12 TO 4/2 | 2016 | |
| | Urethane Shackle bushes | | | TDUK-071 | | |
| \cap | U-Bolts | | | TDUB-016 | | |
| | Greaseable Shackles | 1 | TDFK-010 | TDGS-391 | \$ | Kt |
| | Greaseable Pins | | | TDGP-668 | | |
| | Handbrake Relocation Kit | | | TDSK-021 | | |

| UPPER CONTROL ARMS | | | | | | | |
|--------------------|--------------------|---|----------|----|----|--|--|
| こり | Upper Control Arms | 1 | TDCA-001 | \$ | Pr | | |

Fitment of Tough Dog Upper Control arms to vehicles that have lifts fitted greater than 50mm may suffer from premature ball joint failure due to droop lengths. The use of strut spacers may also affect the performance and longevity of the UCA ball joint due to the limitations of the spherical bearing housing being breached or bound at full suspension droop. There will be no warranty either expressed or implied if the vehicle is used out of legal driving conditions that will include, but is not limited to, jumping of the vehicle.

| AIR ASSIST - BELLOWS | | | | | |
|---|---------------------------------|---|----------|----|----|
| | Bellows Bag Kit - OEM Height | 1 | TDAA-118 | \$ | Kt |
| | Bellows Bag Kit - 40mm Lift | 1 | TDAA-104 | \$ | Kt |
| Note: Separate Air Assist components can be viewed on page 14 | | | | | |

| UPPER CONTROL ARMS - REP | L/ | ACEMENT COMPO | NE | NTS |
|--|----|---------------|----|-----|
| Bush Kit to fit one UCA - for TDCA-001 | 1 | TDSK-030 | \$ | Ea |
| Ball joint kit to fit one UCA - for TDCA-001 | 1 | TDSK-031 | \$ | Ea |

| FRONT INDIVIDUAL COMPONENTS | | | | | | | |
|-----------------------------|-----------|---|----------|----|----|--|--|
| Æ •0 | Strut Top | 2 | ISU-4929 | \$ | Ea | | |

| AIR ASSIST - BELLOWS WIRELESS AIR SYSTEM | | | | | | | | |
|--|--|---|----------|----|----|--|--|--|
| | Wireless Air System Suits Bellows Airbags | 1 | TDAS-001 | \$ | Kt | | | |

| OMPONENT | CC | REAR INDIVIDUAL | F | | OMPONENTS | L C | RONT INDIVIDUAL | F |
|----------|----|------------------------------|--------|----|----------------|-----|-----------------|-------------|
| TDUK-07 | 1 | Urethane Shackle Bush Kit | | Ea | \$ ISU-4929 | 2 | Strut Top | Æ •0 |
| TDUB-01 | 2 | U-Bolt Kit | \cap | | | | | |
| | | • | | | | | | |

| REAR INDIVIDUAL COMPONENTS | | | | | | | | |
|---|---------------------------------|---|----------|----|----|--|--|--|
| | Urethane Shackle Bush Kit | 1 | TDUK-071 | \$ | Kt | | | |
| \bigcap | U-Bolt Kit | 2 | TDUB-016 | \$ | Kt | | | |
| | Greasable Shackle Kit | 1 | TDGS-391 | \$ | Kt | | | |
| ************************************** | Greasable Pin Kit | 1 | TDGP-668 | \$ | Kt | | | |
| | Handbrake relocation bracket | 1 | TDSK-021 | \$ | Ea | | | |
| Note: TDSK-021 Must be fitted to all Kits from 05/2012 to 04/2016. For 4/2016 to 08/2020 Not required. | | | | | | | | |

| FRONT REPLACEMENT BUSHES (QTY PER SHOCK) | | | | | | | |
|--|---------------------|---|------------|----|----|--|--|
| | Fits bottom eyering | 1 | ADJ300/40A | \$ | Ea | | |

| REAR REPLACEMENT BUSHES (QTY PER SHOCK) | | | | | | | | |
|---|---|---|----------|----|----|--|--|--|
| | Fits top & bottom eyering | 2 | 404702 | \$ | Ea | | | |
| | Fits top & bottom eyering #3032 Super soft only | 2 | TW038-16 | \$ | Ea | | | |





FRONT FRONT SUSPENSION CHECK LIST You need to order the following items for the front end of your vehicle. Assembled struts 2 Ea OR Struts 2 Ea Coil Springs 1 Pr Strut Top (Optional) 2 Ea

| CONTENT | DESCRIPTION | QTY | PART NO | RI | RP | | | | |
|------------------------------|--|------|------------------------------|--------|-----|--|--|--|--|
| ASSEMBLED STRUTS - FOAM CELL | | | | | | | | | |
| Assemble | Assembled struts are made up of: 1 x strut, 1 x coil 1 x strut top | | | | | | | | |
| * | No Accessories - 40mm lift | 2 | ISU-003 | \$ | Ea | | | | |
| | Steel Bar / Bar & winch - 40mm lift | 2 | ISU-004 | \$ | Ea | | | | |
| | ASSEMBLED ST | RU | TS - 40MM ADJUS | STAE | BLE | | | | |
| • | Assembled struts are m | nade | up of: 1 x strut, 1 x coil 1 | x stru | top | | | | |
| 8 | No Accessories - 40mm lift | 2 | ISU-001 | \$ | Ea | | | | |
| | Steel Bar / Bar & winch - 40mm lift | 2 | ISU-002 | \$ | Ea | | | | |
| | STRUT - FO | ΑN | CELL | | | | | | |
| I | Up to 40mm Lift - Strut Only/ No Coil/ No Strut Top | 2 | FC404929 | \$ | Ea | | | | |
| I | STRUT - | 40I | MM ADJUSTABLE | | | | | | |
| Ţ | Up to 40mm Lift - Strut Only/ No Coil/ No Strut Top | 2 | BM404929 | \$ | Ea | | | | |

| REA | REAR | | | | | | | | | | |
|---------------------------------------|---|---|----|--|--|--|--|--|--|--|--|
| REAR SUSPENSION CHECK LIST | | | | | | | | | | | |
| You need to order the following items | You need to order the following items for the rear end of your vehicle. | | | | | | | | | | |
| | Shock Absorber | 2 | Ea | | | | | | | | |
| | Leaf Springs | 2 | Ea | | | | | | | | |
| | Leaf Spring fitment kit | 1 | Kt | | | | | | | | |
| | Bellows Airbags (Optional) | 1 | Kt | | | | | | | | |
| - → ! ! | | | | | | | | | | | |

| CONTENT | DESCRIPTION | QTY | PART NO | RRP | | | | | | |
|----------------------------|-----------------|-----|-----------------|-------|--|--|--|--|--|--|
| FOAM CELL - SHOCK ABSORBER | | | | | | | | | | |
| Å | Up to 40mm lift | 2 | FC43035 | \$ Ea | | | | | | |
| | 40MM ADJUSTA | ABI | LE - SHOCK ABSO | RBER | | | | | | |
| | Up to 40mm lift | 2 | BM403035 | \$ Ea | | | | | | |

| | COIL SPI | RIN | IGS | |
|--------|-------------------------------|-----|---------|----------|
| MIAAAA | No Accessories - 40mm lift | 1 | TDC974 | \$ Pr |
| | Bar/ Winch - 40mm lift | 1 | TDC974H | \$ Pr |

| LEAF SPI | RIN | IGS | |
|---------------------|-----|---------|----------|
| 0-300kg load | 2 | FS215C | \$ Ea |
| CONSTANT 300kg load | 2 | FS214L | \$ Ea |
| CONSTANT 500kg load | 2 | FS214LL | \$ Ea |

| LEAF | LEAF SPRING FITMENT KIT - FITS FS215C | | | | | | | | |
|--------|---------------------------------------|--|----------|----------|-------|--|--|--|--|
| | Urethane Shackle bushes | | TDFK-011 | TDUK-085 | | | | | |
| \cap | U-Bolts | | | TDUB-016 | \$ Kt | | | | |
| | Greaseable Shackles | | | TDGS-902 | \$ Kt | | | | |
| § | Greaseable Pins | | | TDGP-668 | | | | | |





| FRONT | | | | | | |
|---------|-------------|-----|---------|-----|--|--|
| CONTENT | DESCRIPTION | ΩTY | PART NO | RRP | | |

| REAR | | | | | | | | |
|----------|--|-----|----------|----------|-------|--|--|--|
| CONTENT | DESCRIPTION | QTY | PAR' | RRP | | | | |
| LEAF S | LEAF SPRING FITMENT KIT - FITS FS214L & LL | | | | | | | |
| | Urethane Shackle bushes | | | TDUK-085 | | | | |
| \cap | U-Bolts | | | TDUB-016 | | | | |
| | Greaseable Shackles | 1 | TDFK-012 | TDGS-902 | \$ Kt | | | |
| <u>©</u> | Greaseable Pins | | | TDGP-668 | | | | |
| | Handbrake Relocation Kit | | | TDSK-021 | | | | |

| UPPER CONTROL ARMS | | | | | | | |
|--------------------|--------------------|---|----------|----|----|--|--|
| CC C | Upper Control Arms | 1 | TDCA-009 | \$ | Pr | | |

Fitment of Tough Dog Upper Control arms to vehicles that have lifts fitted greater than 50mm may suffer from premature ball joint failure due to droop lengths. The use of strut spacers may also affect the performance and longevity of the UCA ball joint due to the limitations of the spherical bearing housing being breached or bound at full suspension droop. There will be no warranty either expressed or implied if the vehicle is used out of legal driving conditions that will include, but is not limited to, jumping of the vehicle.

| AIR ASSIST - BELLOWS | | | | | | |
|--|---------------------------------|---|----------|----|----|--|
| | Bellows bag kit - 40mm lift | 1 | TDAA-131 | \$ | Kt | |
| | Bellows bag kit - OEM height | 1 | TDAA-130 | \$ | Kt | |
| Note: Separate Air Assist components can be viewed on page 14. | | | | | | |

| UPPER CONTROL ARMS - REPLACEMENT COMPONENTS | | | | | | | |
|---|---|---|----------|----|----|--|--|
| | Bush Kit to fit one UCA - for TDCA-009 | 1 | TDSK-026 | \$ | Ea | | |
| | Ball joint kit to fit one UCA - for TDCA-009 | 1 | TDSK-027 | \$ | Ea | | |

| FRONT INDIVIDUAL COMPONENTS | | | | | | |
|-----------------------------|-----------|---|----------|----|----|--|
| Æ 0 | Strut Top | 2 | ISU-4929 | \$ | Ea | |

| AIR ASSIST - BELLOWS WIRELESS AIR SYSTEM | | | | | |
|--|--|---|----------|----|----|
| | Wireless Air System Suits Bellows Airbags | 1 | TDAS-001 | \$ | Kt |

| REAR INDIVIDUAL COMPONENTS | | | | | | | |
|--|------------------------------|---|----------|----|----|--|--|
| | Urethane Shackle Bush Kit | 1 | TDUK-085 | \$ | Kt | | |
| \bigcap | U-Bolt Kit | 2 | TDUB-016 | \$ | Kt | | |
| | Greasable Shackle Kit | 1 | TDGS-902 | \$ | Kt | | |
| ************************************** | Greasable Pin Kit | 1 | TDGP-668 | \$ | Kt | | |
| | Handbrake relocation bracket | 1 | TDSK-021 | \$ | Ea | | |
| Fits only with L/LL Springs. | | | | | | | |

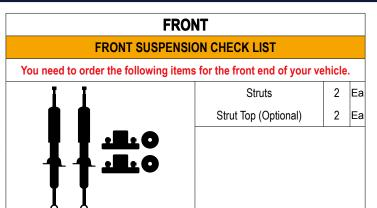
| FRONT REPLACEMENT BUSHES (QTY PER SHOCK) | | | | | |
|--|---------------------|---|------------|----|----|
| Ť | Fits bottom eyering | 1 | ADJ300/40A | \$ | Ea |

| REAR REPLACEMENT BUSHES (QTY PER SHOCK) | | | | | |
|---|---------------------------|---|----------|----|----|
| 8 | Fits top & bottom evering | 2 | TW038-16 | \$ | Ea |

FOR GVM UPGRADES, SEE PAGE 88







| REA | IK . | | | | | | | |
|---------------------------------------|---|---|----|--|--|--|--|--|
| REAR SUSPENSION | REAR SUSPENSION CHECK LIST | | | | | | | |
| You need to order the following item: | You need to order the following items for the rear end of your vehicle. | | | | | | | |
| | Shock Absorber | 2 | Ea | | | | | |
| | Leaf Spring | 2 | Ea | | | | | |
| | Leaf Spring Fitment Kit | 1 | Kt | | | | | |
| | | | | | | | | |
| | | | | | | | | |
| 0 0 | | | | | | | | |

| CONTENT | DESCRIPTION | QTY | PART NO | | RRP | |
|---------|--|-----|----------|----|-----|--|
| | STRUT - FOAM CELL | | | | | |
| I | OEM Height - Strut Only/ No Coil/ No Strut top | 2 | FC404929 | \$ | Ea | |
| I | STRUT - 40MM ADJUSTABLE | | | | | |
| | OEM Height - Strut Only/ No Coil/ No Strut top | 2 | BM404929 | \$ | Ea | |

| CONTENT | DESCRIPTION | QTY | PART NO | RRP | | |
|----------------------------|-----------------|-----|-----------------|-------|--|--|
| FOAM CELL - SHOCK ABSORBER | | | | | | |
| | Standard Height | 2 | FC43035 | \$ Ea | | |
| | 40MM ADJUSTA | ABI | LE - SHOCK ABSO | RBER | | |
| 8 | Standard Height | 2 | BM403035 | \$ Ea | | |

Note: The 4X2 Tough Dog rear suspension upgrade allows a vehicle to maintain factory ride height while carrying heavy payloads for extended periods of time. The suspension upgrade is not designed to increase the vehicle's ride height like traditional Tough Dog suspension solutions.

| LEAF SPRINGS | | | | | | |
|--------------|---------------------|---|---------|----|----|--|
| | CONSTANT 200kg load | 2 | FS215C | \$ | Ea | |
| | CONSTANT 400kg load | 2 | FS214L | \$ | Ea | |
| | CONSTANT 600kg load | 2 | FS214LL | \$ | Ea | |





| | FRO | ONT | | |
|---------|-------------|-----|---------|-----|
| CONTENT | DESCRIPTION | αТΥ | PART NO | RRP |

| REAR | | | | | | |
|---------------------------------------|----------------------------|-----|------------|----------|--------------|--|
| CONTENT | DESCRIPTION | QTY | PART | RRP | | |
| LEAF SPRING FITMENT KIT - FITS FS215C | | | | | | |
| | Urethane Shackle Bushes | | | TDUK-085 | | |
| \bigcap | U-Bolts | | 1 TDFK-011 | TDUB-016 | \$ Kt | |
| 23 (3) 13 (4) | Greaseable Shackles | 1 | IDFK-VII | TDGS-902 | φ κ ι | |
| | Greaseable Pins | | | TDGP-668 | | |

| LEAF SPRING FITMENT KIT - FITS FS214L & LL | | | | | | |
|--|-----------------------------|---|-------------------|----------|-------|--|
| | Urethane Shackle Bushes | | 1 TDFK-012 | TDUK-085 | | |
| \bigcap | U-Bolt | | | TDUB-016 | | |
| 13 | Greasable Shackles | 1 | | TDGS-902 | \$ Kt | |
| | Greaseable Pins | | | TDGP-668 | | |
| | Handbrake Relocation Kit | | | TDSP-021 | | |

| F | RONT INDIVIDUAL | _ C | OMPONENTS | |
|------|-----------------|-----|-----------|----------|
| ·L·O | Strut Top | 2 | ISU-4929 | \$ Ea |

| REAR INDIVIDUAL COMPONENTS | | | | | |
|------------------------------|------------------------------|---|----------|----|----|
| | Urethane Shackle Bush Kit | 1 | TDUK-085 | \$ | Kt |
| \bigcap | U-Bolt Kit | 2 | TDUB-016 | \$ | Kt |
| | Greasable Shackle Kit | 1 | TDGS-902 | \$ | Kt |
| | Greasable Pin Kit | 1 | TDGP-668 | \$ | Kt |
| | Handbrake relocation bracket | 1 | TDSK-021 | \$ | Ea |
| Fits only with L/LL Springs. | | | | | |

| FRONT RE | EPLACEMENT BU | SH | ES (QTY PER SHO | OCK) | |
|----------|---------------------|----|-----------------|------|----|
| | Fits bottom eyering | 1 | ADJ300/40A | \$ | Ea |

| REAR REPLACEMENT BUSHES (QTY PER SHOCK) | | | | | |
|---|---------------------------|---|----------|----|----|
| | Fits top & bottom eyering | 2 | TW038-16 | \$ | Ea |

FOR GVM UPGRADES, SEE PAGE 88

GVM UPGRADE



ISUZU D-MAX

4X2 / 4X4 'SINGLE CAB' (SX) - 08/2020-10/2021 4X2 / 4X4 'SPACE CAB' (SX, LS-U) - 08/2020-10/2021 4X2 / 4X4 'CREW CAB' (SX, LS-M, LS-U, X-TERRAIN - 08/2020-10/2021 3000_{KG*}

3695_{KG*}



WHAT YOU GET:

- EXTRA PAYLOAD UP TO 695KG
- UPGRADED SUSPENSION
- IMPROVED HANDLING & LOAD CARRYING

| VEHICLE SPECIFICATIONS | | | | |
|---------------------------|--------------------------------|-----------------|--|--|
| DESCRIPTION | ORIGINAL EQUIPMENT | TOUGH DOG | | |
| FRONT AXLE RATING | 1450KG | 1595KG | | |
| REAR AXLE RATING | 1910KG | 2100KG | | |
| GROSS VEHICLE MASS (GVM) | 3000KG - 3100KG | 3695KG | | |
| TOWING CAPACITY (BRAKED) | 3500KG | 3500KG | | |
| GROSS COMBINED MASS (GCM) | 5850KG - 6000KG | 5850KG - 6000KG | | |
| • Payload increa | ase is based on model variant. | | | |



LOGIN INTO THE DEALER PORTAL TO START YOUR GVM ORDER!

WWW.TOUGHDOG.COM.AU/DEALER/PORTALHOME

GVM UPGRADE



ISUZU D-MAX

4X2 / 4X4 'SINGLE CAB' (SX) - 10/2021 ON 4X2 / 4X4 'SPACE CAB' (SX, LS-U) - 10/2021 ON 4X2 / 4X4 'CREW CAB' (SX, LS-M, LS-U, X-TERRAIN - 10/2021 ON 3000_{KG*}

3695_{KG*}



WHAT YOU GET:

- EXTRA PAYLOAD UP TO 695KG
- UPGRADED SUSPENSION
- IMPROVED HANDLING & LOAD CARRYING

| VEHICLE SPECIFICATIONS | | | | | |
|---------------------------|---|--|--|--|--|
| DESCRIPTION | ORIGINAL EQUIPMENT | TOUGH DOG | | | |
| FRONT AXLE RATING | 1450KG | 1595KG | | | |
| REAR AXLE RATING | 1910KG | 2100KG | | | |
| GROSS VEHICLE MASS (GVM) | 3000KG - 3100KG | 3695KG | | | |
| TOWING CAPACITY (BRAKED) | 3500KG | 3500KG | | | |
| GROSS COMBINED MASS (GCM) | 6000KG - 4x4 3.0L 5500KG - 4x4 1.9L 5850KG - 4x2 3.0L 5500KG - 4x2 1.9L 5300KG - 4x2 1.9L SX (MT) | 6000KG - 4X4 3.0L 5500KG - 4X4 1.9L 5850KG - 4X2 3.0L 5500KG - 4X2 1.9L 5300KG - 4X2 1.9L SX (MT | | | |



LOGIN INTO THE DEALER PORTAL TO START YOUR GVM ORDER!

WWW.TOUGHDOG.COM.AU/DEALER/PORTALHOME



ISUZU MU-X

08/2014-07/2021 EST. LIFT FRONT: 40MM | REAR: 40MM



FRONT FRONT SUSPENSION CHECK LIST You need to order the following items for the front end of your vehicle. Assembled struts 2 Ea OR Struts 2 Ea Coil Springs 1 Pr Strut Top (Optional) 2 Ea

| | REA | NR | | |
|----------------|-------------------------|--------------------------------|--------|----|
| | REAR SUSPENSION | ON CHECK LIST | | |
| You need to or | rder the following item | s for the rear end of your ve | hicle. | |
| | 33 | Shock Absorber | 2 | Ea |
| | | Coil Springs | 1 | Pr |
| 8 8 | | Coil Insert Airbags (Optional) | 1 | Kt |
| CONTENT | DESCRIPTION | ⊢ PART NΩ | PRI | , |

| CONTENT | DESCRIPTION | QTY | PART NO | F | RRP | | |
|----------|--|-------|-----------------------------|-----|-----|--|--|
| A | SSEMBLED STRU | TS | - FOAM CELL | | | | |
| Assemble | ed struts are made up of | : 1 x | strut, 1 x coil 1 x strut t | ор | | | |
| | No Bar or Alloy Bar | 2 | HOL-003 | \$ | Ea | | |
| | Steel bar | 2 | HOL-004 | \$ | Ea | | |
| * | Steel bar or Bar & Winch | 2 | HOL-006 | \$ | Ea | | |
| 3 | ASSEMBLED ST | RU | TS - 40MM ADJU | STA | BLE | | |
| | Assembled struts are made up of: 1 x strut, 1 x coil 1 x strut top | | | | | | |
| 8 | No Bar or Alloy Bar | 2 | HOL-001 | \$ | Ea | | |
| | Steel bar | 2 | HOL-002 | \$ | Ea | | |
| | Steel bar or Bar & Winch | 2 | HOL-005 | \$ | Ea | | |
| | STRUT - FO | ΑN | CELL | | | | |
| Ī | Up to 40mm Lift - Strut Only / No Coil / No Strut Top | 2 | FC404200 | \$ | Ea | | |
| I | STRUT - | 401 | MM ADJUSTABLE | | | | |
| | Up to 40mm Lift - Strut Only / No Coil / No Strut Top | 2 | BM404200 | \$ | Ea | | |

| CONTENT | DESCRIPTION | ۵Ţ | PART NO | RRP |
|---------|-----------------|-----|-----------------|-----------|
| NIT | ROGEN GAS - SH | 100 | CK ABSORBER | |
| | Up to 40mm lift | 2 | BD1125T | \$ Ea |
| | FOAM CEL | L - | SHOCK ABSORBE | ER |
| | Up to 40mm lift | 2 | FC41125 | \$ Ea |
| 8 | 40MM ADJUSTA | ABL | LE - SHOCK ABSO | RBER |
| | Up to 40mm lift | 2 | BM401125 | \$ Ea |

| COIL SPI | RIN | IGS | |
|-----------------------------|-----|---------|----------|
| No Bar or Alloy Bar | 1 | TDC270 | \$ Pr |
| Steel bar | 1 | TDC974 | \$ Pr |
| Steel bar or Bar & Winch | 1 | TDC974H | \$ Pr |

| COIL SPRINGS | | | | | |
|--------------|-----------------------------------|---|---------|----|----|
| MIAAAA | 0-300kg load | 1 | TDC272 | \$ | Pr |
| WVVVV | 0-300kg load CONSTANT 300kg load | 1 | TDC272H | \$ | Pr |





08/2014-07/2021 EST. LIFT FRONT: 40MM | REAR: 40MM



TDAS-002

\$

Κt

| FRONT | | | | | | | |
|--------------------|--------------------|-----|----------|----|-----|--|--|
| CONTENT | DESCRIPTION | ΩTΥ | PART NO | | RRP | | |
| UPPER CONTROL ARMS | | | | | | | |
| UU | Upper Control Arms | 1 | TDCA-001 | \$ | Pr | | |

Fitment of Tough Dog Upper Control arms to vehicles that have lifts fitted greater than 50mm may suffer from premature ball joint failure due to droop lengths. The use of strut spacers may also affect the performance and longevity of the UCA ball joint due to the limitations of the spherical bearing housing being breached or bound at full suspension droop. There will be no warranty either expressed or implied if the vehicle is used out of legal driving conditions that will include, but is not limited to, jumping of the vehicle.

| REAR | | | | | | |
|------------|---|-----|----------|----|----|--|
| CONTENT | DESCRIPTION | QTY | PART NO | RF | RP | |
| | AIR ASSIST - COIL INSERT | | | | | |
| | Coil insert bag - 40mm lift | 1 | TDAA-005 | \$ | Kt | |
| | Coil insert bag - OEM height | 1 | TDAA-013 | \$ | Kt | |
| Note: Sepa | Note: Separate Air Assist components can be viewed on page 14. | | | | | |

AIR ASSIST - COIL INSERT WIRELESS AIR SYSTEM

Wireless Air System

Suits Coil Insert Airbags

| UPPER CONTROL ARMS - REPLACEMENT COMPONENTS | | | | | | |
|--|---|----------|----|----|--|--|
| Bush Kit to fit one UCA - for TDCA-001 | 1 | TDSK-030 | \$ | Ea | | |
| Ball joint kit to fit one UCA - for TDCA-001 | 1 | TDSK-031 | \$ | Ea | | |

| F | RONT INDIVIDUA | L C | OMPONENTS | |
|---------------|----------------|-----|-----------|----------|
| -11 :0 | Strut Top | 2 | ISU-4929 | \$ Ea |

| FRONT RE | EPLACEMENT BU | SH | ES (QTY PER SHO | OCK |) |
|----------|---------------------|----|-----------------|-----|----|
| | Fits bottom eyering | 1 | ADJ300/40A | \$ | Ea |

| REAR REPLACEMENT BUSHES (QTY PER SHOCK) | | | | | | |
|---|---------------------|---|----------|----|----|--|
| | Fits top pin | 2 | TW959 | \$ | Ea | |
| | Fits bottom eyering | 1 | TW040-14 | \$ | Ea | |





FRONT FRONT SUSPENSION CHECK LIST You need to order the following items for the front end of your vehicle. Assembled struts 2 Ea OR Struts 2 Ea Coil Springs 1 Pr Strut Top (Optional) 2 Ea

| CONTENT | DESCRIPTION | QTY | PART NO | R | RP | | |
|------------------------------|--|-----|------------------------------|------|-----|--|--|
| ASSEMBLED STRUTS - FOAM CELL | | | | | | | |
| Assemble | ed struts are made up of | :1x | strut, 1 x coil 1 x strut to | ор | | | |
| | With No Accessories | 2 | ISU-006 | \$ | Ea | | |
| * | With Steel Bar or Bar & Winch | 2 | ISU-004 | \$ | Ea | | |
| • | ASSEMBLED ST | RU | TS - 40MM ADJUS | STAI | BLE | | |
| # | Assembled struts are made up of: 1 x strut, 1 x coil 1 x strut top | | | | | | |
| 8 | With No Accessories | 2 | ISU-005 | \$ | Ea | | |
| | With Steel Bar or Bar & Winch | 2 | ISU-002 | \$ | Ea | | |
| | STRUT - FO | ΑN | CELL | | | | |
| i | Up to 40mm Lift - Strut Only / No Coil / No Strut Top | 2 | FC404929 | \$ | Ea | | |
| I | STRUT - | 401 | MM ADJUSTABLE | | | | |
| Ţ | Up to 40mm Lift - Strut Only / No Coil / No Strut Top | 2 | BM404929 | \$ | Ea | | |

| REAR | | | | | | | |
|---|--------------------------------|---|----|--|--|--|--|
| REAR SUSPENSION CHECK LIST | | | | | | | |
| You need to order the following items for the rear end of your vehicle. | | | | | | | |
| 11 33 | Shock Absorber | 2 | Ea | | | | |
| | Coil Springs | 1 | Pr | | | | |
| | Coil Insert Airbags (Optional) | 1 | Kt | | | | |

| CONTENT | DESCRIPTION | QTY | PART NO | RRP | | | | | |
|----------|----------------------------------|-----|----------|-------|--|--|--|--|--|
| NIT | NITROGEN GAS - SHOCK ABSORBER | | | | | | | | |
| | Up to 40mm lift | 2 | BD1125T | \$ Ea | | | | | |
| <u> </u> | FOAM CELL - SHOCK ABSORBER | | | | | | | | |
| | Up to 40mm lift | 2 | FC41125 | \$ Ea | | | | | |
| 8 | 40MM ADJUSTABLE - SHOCK ABSORBER | | | | | | | | |
| | Up to 40mm lift | 2 | BM401125 | \$ Ea | | | | | |

| | COIL SPE | RIN | IGS | |
|---------|----------------------------------|-----|---------|----------|
| MILLAAA | With No Accessories | 1 | TDC983 | \$ Pr |
| | With Steel Bar or Bar & Winch | 1 | TDC974H | \$ Pr |

| | COIL SPF | RIN | IGS | |
|---------|---------------------|-----|---------|----------|
| MILLAAA | 0-300kg load | 1 | TDC272 | \$ Pr |
| WWW. | CONSTANT 300kg load | 1 | TDC272H | \$ Pr |

| AIR ASSIST - COIL INSERT | | | | | | |
|--------------------------|--|------|-----------------------|-----|----|--|
| | Coil insert bag - 40mm lift | 1 | TDAA-005 | \$ | Kt | |
| | Coil insert bag - OEM height | 1 | TDAA-013 | \$ | Kt | |
| Note: Sepa | arate Air Assist compone | ents | can be viewed on page | 14. | | |
| AIR ASSIS | ST - COIL INSERT | WI | RELESS AIR SYS | ГЕМ | | |
| | Wireless Air System Suits Coil Insert Airbags | 1 | TDAS-002 | \$ | Kt | |





| FRONT | | | | | | |
|-----------------------------|-------------|-----|----------|----|----|--|
| CONTENT | DESCRIPTION | QTY | PART NO | R | RP | |
| FRONT INDIVIDUAL COMPONENTS | | | | | | |
| · I · O | Strut Top | 2 | ISU-4929 | \$ | Ea | |

| REAR | | | | | | |
|------|---------|-----|-------------|---------|--|--|
| RRP | PART NO | αту | DESCRIPTION | CONTENT | | |
| | PART NO | QTY | DESCRIPTION | CONTENT | | |

| FRONT REPLACEMENT BUSHES (QTY PER SHOCK) | | | | | |
|--|---------------------|---|------------|----|----|
| | Fits bottom eyering | 1 | ADJ300/40A | \$ | Ea |

| REAR REPLACEMENT BUSHES (QTY PER SHOCK) | | | | | | |
|---|---------------------|---|----------|----|----|--|
| | Fits top pin | 2 | TW959 | \$ | Ea | |
| | Fits bottom eyering | 1 | TW040-14 | \$ | Ea | |





FRONT FRONT SUSPENSION CHECK LIST You need to order the following items for the front end of your vehicle.

| | 33 | | Shock Absorber | 2 | Ea |
|---------|-----------------|------------|--------------------------|----|----|
| | | | Coil Springs | 1 | Pr |
| 8 8 | | | eering Damper (Optional) | 1 | Ea |
| CONTENT | DECODIDATION | ≻ | DADT NO. | DD | |
| CONTENT | DESCRIPTION | Ę | PART NO | RR | |
| F | FOAM CELL - SHO | CK | ABSORBER | | |
| | 05.11-1-1-1 | | FC440C2 | | |

| OOMILM | DESCRIPTION | g | 17411110 | 1,,,, | | | |
|----------------------------|--------------|-----|----------------|-------|----|--|--|
| FOAM CELL - SHOCK ABSORBER | | | | | | | |
| <u> </u> | OE Height | 2 | FC41063 | \$ | Ea | | |
| | 35mm lift | 2 | FC41068 | \$ | Ea | | |
| ł | 40MM ADJUSTA | \BI | E - SHOCK ABSC | RBE | र | | |
| | OE Height | 2 | BM401063 | \$ | Ea | | |
| 8 | 35mm lift | 2 | BM401068 | \$ | Ea | | |
| | - | | | | | | |

| COIL SPRINGS | | | | | |
|--------------|-------------------|---|--------|----|----|
| MIAAAA | Up to Steel bar | 1 | TDC333 | \$ | Pr |
| | Steel bar & Winch | 1 | TDC352 | \$ | Pr |

| STEERING DAMPERS | | | | | |
|------------------|----------------------------|---|------------|----|----|
| ~ | Return to Center Damper | 1 | SS5922-P/S | \$ | Ea |
| 06 | 9 Stage Adjustable damper | 1 | SV5922 | \$ | Ea |

| REAR | | | | | | | |
|---|---------------------------|---|----|--|--|--|--|
| REAR SUSPENSION CHECK LIST | | | | | | | |
| You need to order the following items for the rear end of your vehicle. | | | | | | | |
| 8 8 0 | Shock Absorber | 2 | Ea | | | | |
| | Leaf Springs | 2 | Ea | | | | |
| | Urethane Shackle bush kit | 1 | Kt | | | | |
| │ │ ↓ ▼ | U-Bolt kit | 2 | Kt | | | | |
| • • — i i — | Transmission spacers | 1 | Kt | | | | |

| CONTENT | DESCRIPTION | QTY | PART NO | RRP | | | |
|----------------------------|--------------|-----|----------------|-----|----|--|--|
| FOAM CELL - SHOCK ABSORBER | | | | | | | |
| <u> </u> | OE Height | 2 | FC41241 | \$ | Ea | | |
| | 35mm lift | 2 | FC41249 | \$ | Ea | | |
| | 40MM ADJUSTA | BI | E - SHOCK ABSO | RBI | ER | | |
| | OE Height | 2 | BM401241 | \$ | Ea | | |
| 8 | 35mm lift | 2 | BM401249 | \$ | Ea | | |

| LEAF SPRINGS | | | | | | |
|---|--------------|---|-----------|----|----|--|
| مر. يە | 0-300kg load | 1 | FS025H-LH | \$ | Ea | |
| | 0-300kg load | 1 | FS025H-RH | \$ | Ea | |
| Note: 1 Left hand and 1 right hand side leaf spring pack should be ordered | | | | | | |

| REAR INDIVIDUAL COMPONENTS | | | | | | |
|--|------------------------------|---|----------|----|----|--|
| | Urethane Shackle bush kit | 1 | TDUK-027 | \$ | Kt | |
| | U-Bolt kit | 2 | TDUB-027 | \$ | Kt | |
| • • | Transmission spacers | 1 | TDSP-002 | \$ | Kt | |
| Note: Must be fitted with all kits. | | | | | | |

| FRONT REPLACEMENT BUSHES (QTY PER SHOCK) | | | | | | |
|---|--------------|---|-------|----|----|--|
| | Fits top pin | 2 | TW959 | \$ | Ea | |
| Note: Bar pin style bushes not user serviceable. | | | | | | |

| REAR REPLACEMENT BUSHES (QTY PER SHOCK) | | | | | | |
|---|---------------------|---|--------|----|----|--|
| | Rear bottom eyering | 1 | 404702 | \$ | Ea | |
| Note: Bar pin style bushes not user serviceable. | | | | | | |



JEEP GRAND CHEROKEE WG, WJ & ZG 06/1999-2005 & 04/1996-1999 EST. LIFT FRONT: 30MM | REAR: 30MM



| FRONT | | | | | | | |
|--|----------------------------|---|----|--|--|--|--|
| FRONT SUSPENSION CHECK LIST | | | | | | | |
| You need to order the following items for the front end of your vehicle. | | | | | | | |
| ÌÌ₹₹ | Shock Absorber | 2 | Ea | | | | |
| | Coil Springs | 1 | Pr | | | | |
| | Steering Damper (Optional) | 1 | Ea | | | | |

| §§ | | Sto | eering Damper (Optional) | 1 | Ea | | |
|---------|----------------------------|-----|--------------------------|-----|----|--|--|
| CONTENT | DESCRIPTION | QTY | PART NO | | Р | | |
| | FOAM CELL - SHOCK ABSORBER | | | | | | |
| | Up to 30mm Lift | 2 | FC41068 | \$ | Ea | | |
| | 40MM ADJUSTA | ABI | E - SHOCK ABSO | RBE | R | | |
| | | | | | | | |

| | COIL SPI | RIN | IGS | |
|--------|------------------------------|-----|--------|----------|
| MIAAAA | ZG 04/1996-1999 Only | 1 | TDC358 | \$ Pr |
| | WG, WJ 06/1999- 2005 Only | 1 | TDC360 | \$ Pr |

2

BM401068

\$

Ea

Up to 30mm Lift

| STEERING DAMPERS | | | | | | |
|------------------|---|---|------------|----|----|--|
| o | Return To Centre Damper - ZG Only | 1 | SS5922-P/S | \$ | Ea | |
| 06 | 9 Stage Adjustable Damper - ZG Only | 1 | SV5922 | \$ | Ea | |
| <u></u> | Return To Centre Damper - WG, WJ Only | 1 | SS5924-P/S | \$ | Ea | |
| · | 9 Stage Adjustable Damper - WG, WJ Only | 1 | SV5924 | \$ | Ea | |

| FRONT REPLACEMENT BUSHES (QTY PER SHOCK) | | | | | | |
|---|---------------------|---|-------|----|----|--|
| | Fits bottom eyering | 2 | TW959 | \$ | Ea | |
| Note: Bar pin style bushes not user serviceable. | | | | | | |

| CK LIST | | | | | | | |
|---|---------------------|---|--|--|--|--|--|
| | | | | | | | |
| You need to order the following items for the rear end of your vehicle. | | | | | | | |
| hock Absorber Coil Springs | 2 | Ea Pr | | | | | |
| ŀ | rear end of your ve | rear end of your vehicle. nock Absorber 2 | | | | | |

| CONTENT | DESCRIPTION | QTY | PART NO | RF | RP | |
|----------------------------|----------------------------------|-----|----------------|-----|----|--|
| FOAM CELL - SHOCK ABSORBER | | | | | | |
| ۵ | Up to 30mm Lift - ZG Only | 2 | FC41444 | \$ | Ea | |
| | Up to 30mm Lift - WG, WJ Only | 2 | FC41190 | \$ | Ea | |
| | 40MM ADJUSTA | 4BI | E - SHOCK ABSO | RBE | R | |
| | Up to 30mm Lift - ZG Only | 2 | BM401444 | \$ | Ea | |
| 8 | Up to 30mm Lift - WG, WJ Only | 2 | BM401190 | \$ | Ea | |

| COIL SPRINGS | | | | | |
|--------------|--|---|--------|----|----|
| MILLAAA | 0-300kg load ZG 04/1996-1999 Only 0-300kg load - WG, WJ 06/1999-2005 Only | 1 | TDC359 | \$ | Pr |
| WVVVV | 0-300kg load - WG, WJ 06/1999-2005 Only | 1 | TDC361 | \$ | Pr |

| REAR REPLACEMENT BUSHES (QTY PER SHOCK) | | | | | | |
|---|---------------------|---|--------|----|----|--|
| | Fits bottom eyering | 1 | 404702 | \$ | Ea | |
| Note: Bar pin style bushes not user serviceable. | | | | | | |



JEEP GRAND CHEROKEE WK2 - EXCLUDES NIVOMAT MODELS 2011-2015 EST. LIFT FRONT: 40MM | REAR: 40MM



| FRONT | | | | | | | | |
|---------------------------------------|--|---|----|--|--|--|--|--|
| FRONT SUSPENSION CHECK LIST | | | | | | | | |
| You need to order the following items | You need to order the following items for the front end of your vehicle. | | | | | | | |
| Ů Š ≸ | Shock Absorber | 2 | Ea | | | | | |
| | Coil Springs | 1 | Pr | | | | | |

| REAR | | | | | | | | |
|---------------------------------------|---|---|----|--|--|--|--|--|
| REAR SUSPENSION | REAR SUSPENSION CHECK LIST | | | | | | | |
| You need to order the following items | You need to order the following items for the rear end of your vehicle. | | | | | | | |
| اً ا | Shock Absorber | 2 | Ea | | | | | |
| | Coil Springs | 1 | Pr | | | | | |

| CONTENT | DESCRIPTION | QTY | PART NO | F | RRP |
|---------|--|-----|----------|----|-----|
| F | FOAM CELL - SHO | OCK | ABSORBER | | |
| | Not suitable for Nivomat equipped vehicles | 2 | FC404930 | \$ | Ea |

| CONTENT | DESCRIPTION | QTY | PART NO | RRP | | | | |
|---------|--|-----|---------|-------|--|--|--|--|
| F | FOAM CELL - SHOCK ABSORBER | | | | | | | |
| | Not suitable for Nivomat equipped vehicles | 2 | FC43038 | \$ Ea | | | | |

| COIL SPRINGS | | | | | |
|--------------|---------------|---|---------|----|----|
| | 3.6 V6 Petrol | 1 | TDC1038 | \$ | Pr |
| | 3.0 Diesel | 1 | TDC1040 | \$ | Pr |
| | 5.7 V8 Petrol | 1 | TDC1042 | \$ | Pr |

| COIL SPRINGS | | | | | |
|---------------|--------------------------------|---|---------|----|----|
| | 0-300kg load - V6/V8 Petrol | 1 | TDC1039 | \$ | Pr |
| WVVV Y | 0-300kg load - Diesel | 1 | TDC1041 | \$ | Pr |

PRODUCT COMPATIBILITY

Tough Dog Suspension components (springs or shocks) will not fit vehicles equipped with Nivomat self-levelling suspension.

Standard rear shocks have an OD of 51mm, while Nivomat shocks have an OD of 63mm.

Note: Nivomats are self-levelling monotube shock absorbers. They are mounted in the rear of the vehicle and are self-contained meaning they have no air lines or electrical connections.







FRONT FRONT SUSPENSION CHECK LIST You need to order the following items for the front end of your vehicle. Shock Absorber Ea Pr Coil Springs 1 Transmission Spacer Ea

| | 3 5 | | | | | | |
|-------------------------------|----------------------------------|-----|-------------------------|-----|----|--|--|
| | | St | eering Damper (Optional |) 1 | Ea | | |
| CONTENT | DESCRIPTION | QTY | PART NO | RRF | P | | |
| NITROGEN GAS - SHOCK ABSORBER | | | | | | | |
| ۵ | OE Height | 2 | BD1063T | \$ | Ea | | |
| | 45mm Lift | 2 | BD1068T | \$ | Ea | | |
| • | 40MM ADJUSTABLE - SHOCK ABSORBER | | | | | | |
| | OE Height | 2 | BM401063 | \$ | Ea | | |
| 8 | 45mm Lift | 2 | BM401068 | \$ | Ea | | |

| COIL SPRINGS | | | | | | | |
|--------------|-----------------|---|--------|----|----|--|--|
| | Up to Steel Bar | 1 | TDC354 | \$ | Pr | | |

2

45mm Lift

| STEERING DAMPERS | | | | | | |
|------------------|------------------------------|---|------------|----|----|--|
| ~—₩₩₩₩ ,± | Return To Centre | 1 | SS5922-P/S | \$ | Ea | |
| · | 9 Stage Adjustable Damper | 1 | SV5922 | \$ | Ea | |

| TRANSMISSION SPACERS | | | | | | |
|----------------------|---|---|----------|----|----|--|
| | Transmission Spacer - Manual / Auto 10/1996-2003 Only | 1 | TDSP-001 | \$ | Ea | |
| | Transmission Spacer - Auto 2003-2007 Only | 1 | TDSP-005 | \$ | Ea | |
| | Transmission Spacer - Manual 2003-2007 Only | 1 | TDSP-006 | \$ | Ea | |

| FRONT REPLACEMENT BUSHES (QTY PER SHOCK) | | | | | | |
|--|--------------|---|-------|----|----|--|
| | Fits top pin | 2 | TW959 | \$ | Ea | |
| Note: Bar pin style buses are not user servicable. | | | | | | |

| REAR | | | | | | | |
|---|----------------|---|----|--|--|--|--|
| REAR SUSPENSION | N CHECK LIST | | | | | | |
| You need to order the following items for the rear end of your vehicle. | | | | | | | |
| 11 33 | Shock Absorber | 2 | Ea | | | | |
| | Coil Springs | 1 | Pr | | | | |

| CONTENT | DESCRIPTION | QTY | PART NO | RR | Р | | |
|-------------------------------|--------------|-----|----------------|-----|----|--|--|
| NITROGEN GAS - SHOCK ABSORBER | | | | | | | |
| ٥ | OE Height | 2 | BD1443T | \$ | Ea | | |
| | 45mm Lift | 2 | BD1461T | \$ | Ea | | |
| | 40MM ADJUSTA | BI | E - SHOCK ABSO | RBE | R | | |
| | OE Height | 2 | BM401443 | \$ | Ea | | |
| ŏ | 45mm Lift | 2 | BM401461 | \$ | Ea | | |

| COIL SPRINGS | | | | | | |
|--------------|--------------|---|--------|----|----|--|
| | 0-300kg load | 1 | TDC355 | \$ | Pr | |

Ea







| FRONT | | | | | | | | |
|--|-----------------------------|---|----|--|--|--|--|--|
| FRONT SUSPENSION | FRONT SUSPENSION CHECK LIST | | | | | | | |
| You need to order the following items for the front end of your vehicle. | | | | | | | | |
| | Shock Absorber | 2 | Ea | | | | | |
| | Coil Springs | 1 | Pr | | | | | |
| !! | | | | | | | | |
| | Steering Damper (Optional) | 1 | Ea | | | | | |
| | Panhard Rod (Optional) | 1 | Ea | | | | | |

| REAR | | | | | | |
|---------------------------------------|-------------------------------|--------|----|--|--|--|
| REAR SUSPENSIO | REAR SUSPENSION CHECK LIST | | | | | |
| You need to order the following items | s for the rear end of your ve | hicle. | | | | |
| İ İ33 | Shock Absorber | 2 | Ea | | | |
| | Coil Springs | 1 | Pr | | | |
| | | | | | | |

| CONTENT | DESCRIPTION | QTY | PART NO | RRP | | | | |
|---------|----------------------------------|-----|----------|-------|--|--|--|--|
| 40MI | 40MM ADJUSTABLE - SHOCK ABSORBER | | | | | | | |
| | All models | 2 | BM401069 | \$ Ea | | | | |

| CONTENT | DESCRIPTION | QTY | PART NO | RRP | |
|---------|----------------|-----|--------------|------|---|
| 40MM | M ADJUSTABLE - | SH | OCK ABSORBER | | |
| | All models | 2 | BM401463 | \$ E | ā |

| COIL SPRINGS - SWB | | | | | | | |
|--------------------|-------------------------------|---|--------|----|----|--|--|
| | Up to Steel Bar - Petrol | 1 | TDC331 | \$ | Pr | | |
| | Steel Bar & Winch - Petrol | 1 | TDC332 | \$ | Pr | | |
| | Up to Steel Bar - Diesel | 1 | TDC332 | \$ | Pr | | |
| | Steel Bar & Winch - Diesel | 1 | TDC338 | \$ | Pr | | |

| COIL SPRINGS - SWB | | | | | | | |
|--------------------|---------------------|---|--------|----|----|--|--|
| | 0-300kg load | 1 | TDC340 | \$ | Pr | | |
| | CONSTANT 300kg load | 1 | TDC339 | \$ | Pr | | |

| | COIL SPRIN | GS | - LWB | |
|--|-------------------------------|----|--------|----------|
| | Up to Steel Bar - Petrol | 1 | TDC337 | \$ Pr |
| | Steel Bar & Winch - Petrol | 1 | TDC338 | \$ Pr |
| | Up to Steel Bar - Diesel | 1 | TDC338 | \$ Pr |
| | Steel Bar & Winch - Diesel | 1 | TDC342 | \$ Pr |

| COIL SPRINGS - LWB | | | | | |
|--------------------|---------------------|---|--------|----|----|
| MIAAAA | 0-300kg load | 1 | TDC339 | \$ | Pr |
| | CONSTANT 300kg load | 1 | TDC341 | \$ | Pr |

| STEERING DAMPERS | | | | | |
|------------------|--------------------|---|--------|----|----|
| O(| 9 Stage Adjustable | 1 | SV5926 | \$ | Ea |

| PANHARD RODS | | | | | |
|--------------|----------------------------------|---|----------|----|----|
| ~_ | Adjustable | 1 | TDPR-017 | \$ | Ea |
| | Replacement bush for panhard rod | 1 | TDUK-035 | \$ | Ea |

| FRONT REPLACEMENT BUSHES (QTY PER SHOCK) | | | | | |
|--|-----------------|---|--------------|----|----|
| | Fits top pin | 2 | TW959 | \$ | Ea |
| | Fits bottom eye | 1 | 4W-SPF420-02 | \$ | Ea |





FRONT FRONT SUSPENSION CHECK LIST

| You need to or | You need to order the following items for the front end of your vehicle. | | | | | | |
|----------------|--|------------------------------|-----|----|--|--|--|
| <u> </u> | | Shock Absorber | 2 | Ea | | | |
| | \$\$ | Coil Springs | 1 | Pr | | | |
| • | ₹ ₹ | Steering Damper (Optional) | 1 | Ea | | | |
| | ⋨ ⋨ | Panhard Rod (Optional) | 1 | Ea | | | |
| 8 8 | | Lower Control Arm (Optional) | 1 | Pr | | | |
| | | > | | | | | |
| CONTENT | DESCRIPTION | PART NO | RRF | | | | |
| _ | | | | | | | |

| | | LOV | ver control / till (option | ui) i | ' ' |
|---------|------------------|-----|----------------------------|-------|-----|
| CONTENT | NT DESCRIPTION | | PART NO | R | RP |
| ŀ | FOAM CELL - SHO | OCK | ABSORBER | | |
| Ů | All exc. Rubicon | 2 | FC43028 | \$ | Ea |
| • | 40MM ADJUST | ABI | E - SHOCK ABSO | ORBI | ₽R |
| | All exc. Rubicon | 2 | BM403028 | \$ | Ea |

| COIL SPRINGS | | | | | |
|--------------|-------------------|---|---------|----|----|
| | Up to Steel Bar | 1 | TDC1018 | \$ | Pr |
| | Steel Bar & Winch | 1 | TDC1019 | \$ | Pr |

| STEERING DAMPERS | | | | | |
|------------------|--------------------|---|--------|----|----|
| • ± | 9 Stage Adjustable | 1 | SV5929 | \$ | Ea |

| LOWER CONTROL ARM | | | | | |
|--|-------------------|---|----------|----|----|
| 0 | Lower Control Arm | 1 | TDCA-010 | \$ | Ea |
| Fitment of Tough Dog front lower control arms are recommended to restore wheel alignment castor settings | | | | | |

| | PANHARD | R | ODS | |
|---|---------------------------------|---|----------|----------|
| · | Adjustable Panhard Rod | 1 | TDPR-022 | \$ Ea |
| | Replacement Panhard Rod Bush | 1 | TDUK-035 | \$ Ea |

| REAR | | | | | | |
|---|------------------------------|---|----------|--|--|--|
| REAR SUSPENSION | N CHECK LIST | | | | | |
| You need to order the following items for the rear end of your vehicle. | | | | | | |
| ╟繋 | Shock Absorber Coil Springs | 2 | Ea Pr | | | |
| ॥इइ | Coil Opinigs | | 1.1 | | | |

| CONTENT | DESCRIPTION | QTY | PART NO | RRP | | | |
|---------|----------------------------|-----|----------------|------|--|--|--|
| F | FOAM CELL - SHOCK ABSORBER | | | | | | |
| | All exc. Rubicon | 2 | FC43029 | \$ E | | | |
| | 40MM ADJUSTA | BI | E - SHOCK ABSO | RBER | | | |
| ŏ | All exc. Rubicon | 2 | BM403029 | \$ E | | | |

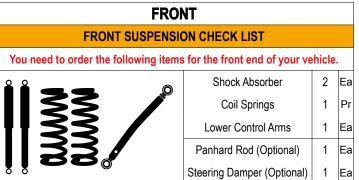
| COIL SPRINGS | | | | | |
|--------------|----------------|---|---------|----|----|
| MIAAAA | 0-150kg load | 1 | TDC1020 | \$ | Pr |
| | 150-300kg load | 1 | TDC1021 | \$ | Pr |







FRONT: 50MM | REAR: 40MM



| CONTENT | DESCRIPTION | QTY | PART NO | RRP |
|---------|-----------------|-----|-----------------|-------|
| F | OAM CELL - SHO | CK | ABSORBER | |
| | Up to 50mm Lift | 2 | FC43028 | \$ Ea |
| 1 | 40MM ADJUSTA | λBI | LE - SHOCK ABSC | RBER |
| 8 | Up to 50mm Lift | 2 | BM403028 | \$ Ea |

| COIL SPRINGS | | | | | |
|--------------|---------------------------|---|---------|----|----|
| MIAAAA | Up to Steel Bar | 1 | TDC1043 | \$ | Pr |
| | With Steel Bar & Winch | 1 | TDC1044 | \$ | Pr |

| LOWER CONTROL ARMS | | | | | | |
|---|--------------------|---|----------|----|----|--|
| 0 | Lower Control Arms | 1 | TDCA-010 | \$ | Ea | |
| Fitment of Tough Dog front lower control arms are recommended | | | | | | |

| REAR | | | | | | | | |
|---|-------------------------------|---|----|--|--|--|--|--|
| REAR SUSPENSION CHECK LIST | | | | | | | | |
| You need to order the following items for the rear end of your vehicle. | | | | | | | | |
| & & | Shock Absorber | 2 | Ea | | | | | |
| | Coil Springs | 1 | Pr | | | | | |
| | Sway Bar Links | 1 | Ea | | | | | |
| ll ≾ ≾ | Panhard Rod (Optional) | 1 | Ea | | | | | |
| | Coil Insert Airbag (Optional) | 1 | Kt | | | | | |

| CONTENT | DESCRIPTION | QTY | PART NO | RRP | |
|---------|-----------------|-----|----------------|------|----|
| F | OAM CELL - SHO | Ck | ABSORBER | | |
| | Up to 40mm Lift | 2 | FC43039 | \$ E | Ξa |
| | 40MM ADJUSTA | \BI | E - SHOCK ABSC | RBER | |
| 8 | Up to 40mm Lift | 2 | BM403039 | \$ E | Ξа |

| COIL SPRINGS | | | | | |
|--------------|----------------|---|---------|----|----|
| MILLAAAA | 0-150kg load | 1 | TDC1045 | \$ | Pr |
| | 150-300kg load | 1 | TDC1046 | \$ | Pr |

| AIR ASSIST - COIL INSERT | | | | | | | |
|--------------------------|--|-----|-----------------------|-----|----|--|--|
| | Coil Insert bag - 40mm lift | 1 | TDAA-029 | \$ | Kt | | |
| | Coil insert Bag - OE Height | 1 | TDAA-026 | \$ | Kt | | |
| Note: Sep | arate Air Assist compone | nts | can be viewed on page | 14. | | | |
| AIR ASSIS | ST - COIL INSERT | WI | RELESS AIR SYST | ΓEΜ | | | |
| | Wireless Air System Suits Coil Insert Airbags | 1 | TDAS-002 | \$ | Kt | | |

| STEERING DAMPERS | | | | | |
|------------------|--------------------|---|--------|----|----|
| O@ | 9 Stage Adjustable | 1 | SV5929 | \$ | Ea |

| PANHARD RODS | | | | | |
|--------------|----------------------------------|---|----------|----|----|
| • | Adjustable | 1 | TDPR-022 | \$ | Ea |
| | Replacement bush for panhard rod | 1 | TDUK-035 | \$ | Ea |

| PANHARD RODS | | | | | |
|--------------|------------|---|----------|----|----|
| · | Adjustable | 1 | TDPR-026 | \$ | Ea |

| REAR INDIVIDUAL COMPONENTS | | | | | | | |
|------------------------------|----------------|---|----------|----|----|--|--|
| | Sway Bar Links | 1 | TDSP-022 | \$ | Ea | | |
| Note: Required for all lifts | | | | | | | |



LANDROVEF 80, 88 SWB, 109 LWB SERIES I, II, IIA & III 1953-1983



| FRONT | | | | | | | |
|-------------------------------|-------------------------------|-----|---------------|-----|----|--|--|
| CONTENT | DESCRIPTION | QTY | PART NO | RRP | | | |
| NITROGEN GAS - SHOCK ABSORBER | | | | | | | |
| | Up to 50mm Lift All Models | 2 | BD2000T | \$ | Ea | | |
| | FOAM CEL | L - | SHOCK ABSORBI | ER | | | |
| 8 | Up to 50mm Lift All Models | 2 | FC42000 | \$ | Ea | | |

| REAR | | | | | | | |
|-------------------------------|------------------------------|-----|---------------|-----|----|--|--|
| CONTENT | DESCRIPTION | QΤΥ | PART NO | RRP | | | |
| NITROGEN GAS - SHOCK ABSORBER | | | | | | | |
| <u> </u> | SWB Series II, III, IIA, III | 2 | BD3005T | \$ | Ea | | |
| | LWB Series II, III | 2 | BD1399T | \$ | Ea | | |
| | FOAM CELL | : | SHOCK ABSORBI | ≣R | | | |
| | SWB Series II, III, IIA, III | 2 | FC43005 | \$ | Ea | | |
| 8 | LWB Series II, III | 2 | FC41399 | \$ | Ea | | |

| STEERING DAMPERS | | | | | | |
|------------------|---|---|------------|----|----|--|
| | Heavy Duty | 1 | EXT5000 | \$ | Ea | |
| <u> </u> | Return to Center - Series 1 Only | 1 | SS5000-M/S | \$ | Ea | |
| O(| 9 Stage adjustable - Series II, IIA & III Only | 1 | SV5000 | \$ | Ea | |

| FRONT REPLACEMENT BUSHES (QTY PER SHOCK) | | | | | |
|--|------------------------------|---|-----------|----|----|
| | Fits Top & Bottom eyering | 2 | 4W-SPF390 | \$ | Ea |

| REAR REPLACEMENT BUSHES (QTY PER SHOCK) | | | | | | | |
|---|--|---|-----------|----|----|--|--|
| | Fits top & bottom eyering - #3005 P/n | 2 | 4W-SPF390 | \$ | Ea | | |
| | Fits Top eyering - #1399 P/n | 1 | 4W-SPF390 | \$ | Ea | | |
| | Fits bottom pin - #1399 P/n | 2 | TW959 | \$ | Ea | | |





FRONT FRONT SUSPENSION CHECK LIST You need to order the following items for the front end of your vehicle. Shock Absorber Ea Pr Coil Springs 1 Steering Damper (Optional) Ea Panhard Rod (Optional) 1 Ea

| CONTENT | DESCRIPTION | QTY | PART NO | RRP | | | | | |
|---------|-------------------------------|-----|-----------------|------|----|--|--|--|--|
| F | FOAM CELL - SHOCK ABSORBER | | | | | | | | |
| | Up to 30mm Lift All Models | 2 | FC41049 | \$ E | Еа | | | | |
| | 40MM ADJUST | ABL | LE - SHOCK ABSC | RBER | | | | | |
| | Up to 30mm Lift All Models | 2 | BM401049 | \$ E | Еа | | | | |
| | 45MM ADJUST | ABI | LE- SHOCK ABSO | RBER | | | | | |
| 8 | Up to 30mm Lift All Models | 2 | BMX1049/2 | \$ E | Еа | | | | |
| | RALPH - | SH | OCK ABSORBER | | | | | | |
| | Up to 30mm Lift All Models | 2 | TDR1049B | \$ E | Еа | | | | |

| REA | R | | | | | | | |
|---|----------------------------|---|----|--|--|--|--|--|
| REAR SUSPENSIO | REAR SUSPENSION CHECK LIST | | | | | | | |
| You need to order the following items for the rear end of your vehicle. | | | | | | | | |
| ÌÌ₹₹ | Shock Absorber | 2 | Еа | | | | | |
| | Coil Springs | 1 | Pr | | | | | |

| CONTENT | DESCRIPTION | ğ | PART NO | RRP | | | | | |
|---------|---|-----|----------------|-----|----|--|--|--|--|
| F | FOAM CELL - SHOCK ABSORBER | | | | | | | | |
| | Up to 30mm Lift - Conical Lower Bushes | 2 | FC41397 | \$ | Ea | | | | |
| | Flat 45mm Diameter Lower Bush | 2 | FC41398 | \$ | Ea | | | | |
| | 40MM ADJUSTA | BL | E - SHOCK ABSO | RBE | R | | | | |
| 0 | Up to 30mm Lift - Conical Lower Bushes | 2 | BM401397 | \$ | Ea | | | | |
| | Flat 45mm Diameter Lower Bush | 2 | BM401398 | \$ | Ea | | | | |
| | 45MM ADJUSTA | λBI | LE- SHOCK ABSO | RBE | R | | | | |
| | Up to 30mm Lift - Conical Lower Bushes | 2 | BMX1397/2 | \$ | Ea | | | | |
| 0 | Flat 45mm Diameter Lower Bush | 2 | BMX1398/2 | \$ | Ea | | | | |
| | RALPH - | SH | OCK ABSORBER | | | | | | |
| | Up to 30mm Lift - Conical Lower Bushes | 2 | TDR1397 | \$ | Ea | | | | |
| | Flat 45mm Diameter Lower Bush | 2 | TDR1398 | \$ | Ea | | | | |

Note: <u>Conical Lower Bushes</u> - Fit selected part number If the lower rubber bushes are conical in shape & fit into a metal housing.

Note: <u>Flat 45mm in Diameter Lower Bushes</u> - Fit selected part number if the lower rubber bushes are flat & approx. 45mm in diameter.

| | COIL SPI | RIN | IGS | |
|---------|-------------------------------|-----|---------|----------|
| | Up to Steel Bar - Petrol | 1 | TDC511 | \$ Pr |
| MILLARA | Steel Bar & Winch - Petrol | 1 | TDC508H | \$ Pr |
| | Up to Steel Bar - Diesel | 1 | TDC513 | \$ Pr |
| | Steel Bar & Winch - Diesel | 1 | TDC508H | \$ Pr |

| STEERING DAMPER | | | | | | | |
|-----------------|--------------------|---|------------|----|----|--|--|
| | Heavy Duty | 1 | EXT5009 | \$ | Ea | | |
| <u></u> | Return to Center | 1 | SS5009-P/S | \$ | Ea | | |
| O(E | 9 Stage Adjustable | 1 | SV5009 | \$ | Ea | | |

| | COIL SPF | RIN | IGS | |
|--------|---------------------|-----|----------|----------|
| MIAAAA | 0-300kg load | 1 | TDC512 | \$ Pr |
| WWW. | CONSTANT 300kg load | 1 | TDC512HH | \$ Pr |





| FRONT | | | | | | |
|---------|---|----|----------|----|-----|--|
| CONTENT | DESCRIPTION | ۵T | PART NO | | RRP | |
| | PANHARD | R | ODS | | | |
| o——— | Adjustable (14mm ID sleeve) - to Chassis #2A626645 | 1 | TDPR-002 | \$ | Ea | |
| | Replacement Bush kit - TDPR-002 | 1 | TDUK-028 | \$ | Kt | |
| | Adjustable (16mm ID sleeve) - to Chassis #2626646 | 1 | TDPR-018 | \$ | Ea | |
| | Replacement Bush kit - TDPR-018 | 1 | TDUK-029 | \$ | Kt | |

| REAR | | | | | | |
|---------|-------------|-----|---------|-----|--|--|
| CONTENT | DESCRIPTION | QTY | PART NO | RRP | | |
| | | | | | | |
| | | | | | | |

| F | FRONT INDIVIDUAL COMPONENTS | | | | | |
|---|--|---|----------|----|----|--|
| | 2 Degress Castor Bush Kit with 38mm Wide Arms with 48mm tube length | 1 | TDUK-059 | \$ | Kt | |
| | Radius Rod to Chassis Bush Kit Fits 38mm Wide Arms | 1 | TDUK-060 | \$ | Kt | |
| | 2 Degress Castor Bush Kit with 44mm Wide Arms with 54mm tube length | 1 | TDUK-061 | \$ | Kt | |
| | Radius Rod to Chassis Bush Kit Fits 44mm Wide Arms | 1 | TDUK-062 | \$ | Kt | |

| FRONT REPLACEMENT BUSHES (QTY PER SHOCK) | | | | | | |
|--|-----------------|---|-------|----|----|--|
| | Fit Top Eyering | 4 | TW957 | \$ | Ea | |

| REAR REPLACEMENT BUSHES (QTY PER SHOCK) | | | | | | |
|---|-----------------------|---|----------|----|----|--|
| | Fit Top Eyering #1398 | 2 | ADJ00191 | \$ | Ea | |
| | Fit Bottom Pin #1398 | 1 | TW957 | \$ | Ea | |
| 8 | Fit Top Eyering #1397 | 1 | 415024 | \$ | Ea | |
| | Fit Bottom Pin #1397 | 2 | TW967 | \$ | Ea | |



LANDROVER DEFENDER 90 SERIES 1992-2016 EST. LIFT FRONT: 30MM | REAR: 30MM



FRONT FRONT SUSPENSION CHECK LIST You need to order the following items for the front end of your vehicle. Shock Absorber 2 Ea Coil Springs 1 Pr Panhard Rod (Optional) 1 Ea Steering Damper (Optional) 1 Ea

| CONTENT | DESCRIPTION | QTY | PART NO | RRP | | | |
|---------|----------------------------|-----|-----------------|-------|--|--|--|
| F | FOAM CELL - SHOCK ABSORBER | | | | | | |
| | Up to 30mm Lift | 2 | FC41049 | \$ Ea | | | |
| | 40MM ADJUSTA | ABI | LE - SHOCK ABSC | RBER | | | |
| | Up to 30mm Lift | 2 | BM401049 | \$ Ea | | | |
| | 45MM ADJUSTA | ABL | E - SHOCK ABSO | RBER | | | |
| 8 | Up to 30mm Lift | 2 | BMX1049/2 | \$ Ea | | | |
| | RALPH - | SH | OCK ABSORBER | | | | |
| | Up to 30mm Lift | 2 | TDR1049B | \$ Ea | | | |

| REAR | | | | | | |
|---|----------------|---|----|--|--|--|
| REAR SUSPENSIO | N CHECK LIST | | | | | |
| You need to order the following items for the rear end of your vehicle. | | | | | | |
| ₿₹ | Shock Absorber | 2 | Ea | | | |
| | Coil Springs | 1 | Pr | | | |

| CONTENT | DESCRIPTION | ğ | PART NO | RI | ₹P |
|---------|---|----|-----------------|-----|----|
| F | FOAM CELL - SHO | CK | ABSORBER | | |
| | Up to 30mm Lift - Conical Lower Bushes | 2 | FC41397 | \$ | Ea |
| | Flat 45mm Diameter Lower Bush | 2 | FC41398 | \$ | Ea |
| | 40MM ADJUSTA | BL | E - SHOCK ABSO | RBE | ER |
| 0 | Up to 30mm Lift - Conical Lower Bushes | 2 | BM401397 | \$ | Ea |
| | Flat 45mm Diameter Lower Bush | 2 | BM401398 | \$ | Ea |
| • | 45MM ADJUSTA | BL | .E - SHOCK ABSO | RBI | ΞR |
| | Up to 30mm Lift - Conical Lower Bushes | 2 | BMX1397/2 | \$ | Ea |
| 0 | Flat 45mm Diameter Lower Bush | 2 | BMX1398/2 | \$ | Ea |
| | RALPH - | SH | OCK ABSORBER | | |
| | Up to 30mm Lift - Conical Lower Bushes | 2 | TDR1397 | \$ | Ea |
| | Flat 45mm Diameter Lower Bush | 2 | TDR1398 | \$ | Ea |

Note: Conical Lower Bushes - Fit selected part number If the lower rubber bushes are conical in shape & fit into a metal housing.

Note: Flat 45mm in <u>Diameter Lower Bushes</u> - Fit selected part number if the lower rubber bushes are flat & approx. 45mm in diameter.

| | COIL SPI | RIN | IGS | |
|--|------------------------------------|-----|--------|----------|
| | Up to Steel Bar - Petrol | 1 | TDC505 | \$ Pr |
| | With Steel Bar & Winch - Petrol | 1 | TDC535 | \$ Pr |
| | Up to Steel Bar - Diesel | 1 | TDC535 | \$ Pr |
| | With Steel Bar & Winch - Diesel | 1 | TDC504 | \$ Pr |

| STEERING DAMPER | | | | | | |
|-----------------|--------------------|---|------------|----|----|--|
| | Heavy Duty | 1 | EXT5009 | \$ | Ea | |
| <u></u> | Return to Center | 1 | SS5009-P/S | \$ | Ea | |
| ○ ○ | 9 Stage Adjustable | 1 | SV5009 | \$ | Ea | |

| COIL SPRINGS | | | | | |
|--------------|---------------------|---|---------|----|----|
| - | 0-300kg load | 1 | TDC518 | \$ | Pr |
| | CONSTANT 300kg load | 1 | TDC518H | \$ | Pr |
| | CONSTANT 500kg load | 1 | TDC504 | \$ | Pr |



LANDROVER DEFENDER 90 SERIES 1992-2016 EST. LIFT FRONT: 30MM | REAR: 30MM



| FRONT | | | | | |
|------------------|---|-----|----------|-----|----|
| CONTENT | DESCRIPTION | QTY | PART NO | RRP | |
| | PANHARD | R | ODS | | |
| o -o | Adjustable (14mm ID sleeve) - to Chassis #2A626645 | 1 | TDPR-002 | \$ | Ea |
| | Replacement Bush kit - TDPR-002 | 1 | TDUK-028 | \$ | Kt |
| | Adjustable (16mm ID sleeve) - to Chassis #2626646 | 1 | TDPR-018 | \$ | Ea |
| | Replacement Bush kit - TDPR-018 | 1 | TDUK-029 | \$ | Kt |

| REAR | | | | | | | |
|---------|-------------|-----|---------|-----|--|--|--|
| CONTENT | DESCRIPTION | QTY | PART NO | RRP | | | |
| _ | | | | · | | | |

| FRONT INDIVIDUAL COMPONENTS | | | | | |
|-----------------------------|--|---|----------|----|----|
| | 2 Degress Castor Bush Kit with 38mm Wide Arms with 48mm tube length | 1 | TDUK-059 | \$ | Kt |
| | Radius Rod to Chassis Bush Kit Fits 38mm Wide Arms | 1 | TDUK-060 | \$ | Kt |
| | 2 Degress Castor Bush Kit with 44mm Wide Arms with 54mm tube length | 1 | TDUK-061 | \$ | Kt |
| | Radius Rod to Chassis Bush Kit Fits 44mm Wide Arms | 1 | TDUK-062 | \$ | Kt |

| FRONT REPLACEMENT BUSHES (QTY PER SHOCK) | | | | | | |
|--|-----------------|---|-------|----|----|--|
| | Fit Top Eyering | 4 | TW957 | \$ | Ea | |

| REAR REPLACEMENT BUSHES (QTY PER SHOCK) | | | | | | | |
|---|-----------------------|---|----------|----|----|--|--|
| 8 | Fit Top Eyering #1398 | 2 | ADJ00191 | \$ | Ea | | |
| | Fit Bottom Pin #1398 | 1 | TW957 | \$ | Ea | | |
| 8 | Fit Top Eyering #1397 | 1 | 415024 | \$ | Ea | | |
| | Fit Bottom Pin #1397 | 2 | TW967 | \$ | Ea | | |



LANDROVER DEFENDER 110, 130 SERIES 1992-2016 EST. LIFT FRONT: 30MM | REAR: 30MM



FRONT SUSPENSION CHECK LIST You need to order the following items for the front end of your vehicle. Shock Absorber 2 Ea Coil Springs 1 Pr Panhard Rod (Optional) 1 Ea Steering Damper (Optional) 1 Ea

| CONTENT | DESCRIPTION | QTY | PART NO | RR | P |
|---------|-----------------|------------|----------------|-----|----|
| F | FOAM CELL - SHO | CK | ABSORBER | | |
| | Up to 30mm Lift | 2 | FC41049 | \$ | Ea |
| | 40MM ADJUSTA | ABL | E - SHOCK ABSC | RBE | R |
| | Up to 30mm Lift | 2 | BM401049 | \$ | Ea |
| | 45MM ADJUSTA | ABL | E - SHOCK ABSO | RBE | R |
| 8 | Up to 30mm Lift | 2 | BMX1049/2 | \$ | Ea |
| | RALPH - | SH | OCK ABSORBER | | |
| | Up to 30mm Lift | 2 | TDR1049B | \$ | Ea |

| REAR | | | | | | | | |
|---|----------------------------|---|----|--|--|--|--|--|
| REAR SUSPENSIO | REAR SUSPENSION CHECK LIST | | | | | | | |
| You need to order the following items for the rear end of your vehicle. | | | | | | | | |
| اًا ا | Shock Absorber | 2 | Ea | | | | | |
| | Coil Springs | 1 | Pr | | | | | |

| CONTENT | DESCRIPTION | Ē | PART NO | F | RRP | | |
|---------|---|----|----------------|----|-----|--|--|
| F | FOAM CELL - SHOCK ABSORBER | | | | | | |
| | Up to 30mm Lift - Conical Lower Bushes | 2 | FC41397 | \$ | Ea | | |
| | Flat 45mm Diameter Lower Bush | 2 | FC41398 | \$ | Ea | | |
| | 40MM ADJUSTA | BL | E - SHOCK ABSO | RB | ER | | |
| 0 | Up to 30mm Lift - Conical Lower Bushes | 2 | BM401397 | \$ | Ea | | |
| | Flat 45mm Diameter Lower Bush | 2 | BM401398 | \$ | Ea | | |
| | 45MM ADJUSTA | BL | E - SHOCK ABSO | RB | ER | | |
| | Up to 30mm Lift - Conical Lower Bushes | 2 | BMX1397/2 | \$ | Ea | | |
| 8 | Flat 45mm Diameter Lower Bush | 2 | BMX1398/2 | \$ | Ea | | |
| | RALPH - | SH | OCK ABSORBER | | | | |
| | Up to 30mm Lift - Conical Lower Bushes | 2 | TDR1397 | \$ | Ea | | |
| | Flat 45mm Diameter Lower Bush | 2 | TDR1398 | \$ | Ea | | |

Note: <u>Conical Lower Bushes</u> - Fit selected part number If the lower rubber bushes are conical in shape & fit into a metal housing.

Note: <u>Flat 45mm in Diameter Lower Bushes</u> - Fit selected part number if the lower rubber bushes are flat & approx. 45mm in diameter.

| | COIL SPF | RIN | IGS | |
|------|----------------------------------|-----|--------|----------|
| | Up to Steel Bar-Petrol | 1 | TDC520 | \$ Pr |
| WWW. | With Steel Bar & Winch-Petrol | 1 | TDC514 | \$ Pr |

| STEERING DAMPER | | | | | | |
|--------------------------|--------------------|---|------------|----|----|--|
| | Heavy Duty | 1 | EXT5009 | \$ | Ea | |
| ○──₩₩₩ ₽ <u>±</u> | Return to Center | 1 | SS5009-P/S | \$ | Ea | |
| • ± | 9 Stage Adjustable | 1 | SV5009 | \$ | Ea | |

| COIL SPF | RIN | IGS | |
|-------------------------------------|-----|---------|----------|
| 0-300kg load - 110 Series | 1 | TDC536 | \$ Pr |
| 0-500kg load - 130 Series | 1 | TDC523 | \$ Pr |
| CONSTANT 500kg load - 130 Series | 1 | TDC522H | \$ Pr |



LANDROVER DEFENDER 110, 130 SERIES 1992-2016 EST. LIFT FRONT: 30MM | REAR: 30MM



| | FRONT | | | | | | |
|---------|---|-----|----------|----|-----|--|--|
| CONTENT | DESCRIPTION | ΩTΥ | PART NO | | RRP | | |
| | PANHARD RODS | | | | | | |
| · | Adjustable (14mm ID sleeve) - to Chassis #2A626645 | 1 | TDPR-002 | \$ | Ea | | |
| | Replacement Bush kit - TDPR-002 | 1 | TDUK-028 | \$ | Kt | | |
| ~ | Adjustable (16mm ID sleeve) - to Chassis #2626646 | 1 | TDPR-018 | \$ | Ea | | |
| | Replacement Bush kit - TDPR-018 | 1 | TDUK-029 | \$ | Kt | | |

| REAR | | | | | | |
|---------|-------------|-----|---------|-----|--|--|
| CONTENT | DESCRIPTION | QTY | PART NO | RRP | | |
| | | | | | | |
| | | | | | | |

| F | FRONT INDIVIDUAL COMPONENTS | | | | | | |
|---|--|---|----------|----|----|--|--|
| | 2 Degress Castor Bush Kit with 38mm Wide Arms with 48mm tube length | 1 | TDUK-059 | \$ | Kt | | |
| | Radius Rod to Chassis Bush Kit Fits 38mm Wide Arms | 1 | TDUK-060 | \$ | Kt | | |
| | 2 Degress Castor Bush Kit with 44mm Wide Arms with 54mm tube length | 1 | TDUK-061 | \$ | Kt | | |
| | Radius Rod to Chassis Bush Kit Fits 44mm Wide Arms | 1 | TDUK-062 | \$ | Kt | | |

| FRONT REPLACEMENT BUSHES (QTY PER SHOCK) | | | | | | |
|--|-----------------|---|-------|----|----|--|
| | Fit Top Eyering | 4 | TW957 | \$ | Ea | |

| REAR REPLACEMENT BUSHES (QTY PER SHOCK) | | | | | | |
|---|-----------------------|---|----------|----|----|--|
| 8 | Fit Top Eyering #1398 | 2 | ADJ00191 | \$ | Ea | |
| | Fit Bottom Pin #1398 | 1 | TW957 | \$ | Ea | |
| 8 | Fit Top Eyering #1397 | 1 | 415024 | \$ | Ea | |
| | Fit Bottom Pin #1397 | 2 | TW967 | \$ | Ea | |





FRONT SUSPENSION CHECK LIST You need to order the following items for the front end of your vehicle. Shock Absorber 2 Ea Coil Springs 1 Pr Panhard Rod (Optional) 1 Ea Steering Damper (Optional) 1 Ea

| CONTENT | DESCRIPTION | QTY | PART NO | RR | Р |
|---------|-----------------|-----|----------------|-----|----|
| F | FOAM CELL - SHO | CK | ABSORBER | | |
| | Up to 30mm Lift | 2 | FC41049 | \$ | Ea |
| | 40MM ADJUSTA | ABL | E - SHOCK ABSC | RBE | R |
| | Up to 30mm Lift | 2 | BM401049 | \$ | Ea |
| ŏ | 45MM ADJUST | ABL | E - SHOCK ABSO | RBE | R |
| | Up to 30mm Lift | 2 | BMX1049/2 | \$ | Ea |
| | RALPH - | SH | OCK ABSORBER | | |
| | Up to 30mm Lift | 2 | TDR1049B | \$ | Ea |

| REAR | | | | | | | |
|---|----------------|---|----|--|--|--|--|
| REAR SUSPENSION CHECK LIST | | | | | | | |
| You need to order the following items for the rear end of your vehicle. | | | | | | | |
| ii 33 | Shock Absorber | 2 | Ea | | | | |
| | Coil Springs | 1 | Pr | | | | |

| CONTENT | DESCRIPTION | ΩT≺ | PART NO | RRP | |
|---------|---|-----|----------------|-----|----|
| F | FOAM CELL - SHO | CK | ABSORBER | | |
| | Up to 30mm Lift - Conical Lower Bushes | 2 | FC41397 | \$ | Ea |
| | Flat 45mm Diameter Lower Bush | 2 | FC41398 | \$ | Ea |
| | 40MM ADJUSTA | BL | E - SHOCK ABSO | RBE | ₹ |
| | Up to 30mm Lift - Conical Lower Bushes | 2 | BM401397 | \$ | Ea |
| | Flat 45mm Diameter Lower Bush | 2 | BM401398 | \$ | Ea |
| | 45MM ADJUSTA | BL | E - SHOCK ABSO | RBE | र |
| | Up to 30mm Lift - Conical Lower Bushes | 2 | BMX1397/2 | \$ | Ea |
| 8 | Flat 45mm Diameter Lower Bush | 2 | BMX1398/2 | \$ | Ea |
| | RALPH - | SH | OCK ABSORBER | | |
| | Up to 30mm Lift - Conical Lower Bushes | 2 | TDR1397 | \$ | Ea |
| | Flat 45mm Diameter Lower Bush | 2 | TDR1398 | \$ | Ea |

Note: <u>Conical Lower Bushes</u> - Fit selected part number If the lower rubber bushes are conical in shape & fit into a metal housing.

Note: <u>Flat 45mm in Diameter Lower Bushes</u> - Fit selected part number if the lower rubber bushes are flat & approx. 45mm in diameter.

| | COIL SPE | RIN | IGS | |
|--------|-------------------|-----|--------|----------|
| MIAAAA | Up to Steel bar | 1 | TDC505 | \$ Pr |
| | Steel Bar & Winch | 1 | TDC504 | \$ Pr |

| STEERING DAMPER | | | | | |
|-----------------|--------------------|---|------------|----|----|
| — | Heavy Duty | 1 | EXT5000 | \$ | Ea |
| ·—########### | Return to Center | 1 | SS5000-P/S | \$ | Ea |
| O: | 9 Stage Adjustable | 1 | SV5000 | \$ | Ea |

| | PANHARD | R | ODS | |
|---------|---|---|----------|----------|
| o === o | Adjustable (14mm ID sleeve) - Up to Chassis #2A626645 | 1 | TDPR-002 | \$ Ea |
| | Replacement Bush kit - TDPR-002 | 1 | TDUK-028 | \$ Ea |

| COIL SPRINGS | | | | | |
|--------------|---------------------|---|---------|----|----|
| MIAAAA | 0-300kg load | 1 | TDC518 | \$ | Pr |
| | CONSTANT 300kg load | 1 | TDC518H | \$ | Pr |





| FRONT | | | | | |
|---------|--|-----|-----------|-----|----|
| CONTENT | DESCRIPTION | ΩTΥ | PART NO | RRP | |
| F | RONT INDIVIDUAL | _ C | OMPONENTS | | |
| | 2 Degress Castor Bush Kit with 38mm Wide Arms with 48mm tube length | 1 | TDUK-059 | \$ | Kt |
| | Radius Rod to Chassis Bush Kit Fits 38mm Wide Arms | 1 | TDUK-060 | \$ | Kt |
| | 2 Degress Castor Bush Kit with 44mm Wide Arms with 54mm tube length | 1 | TDUK-061 | \$ | Kt |
| | Radius Rod to Chassis Bush Kit Fits 44mm Wide Arms | 1 | TDUK-062 | \$ | Kt |

| | REAR | | | | | | | |
|---------|-------------|-----|---------|-----|--|--|--|--|
| CONTENT | DESCRIPTION | QTY | PART NO | RRP | | | | |
| | | | | | | | | |
| | | | | | | | | |
| | | | | | | | | |
| | | | | | | | | |
| | | | | | | | | |
| | | | | | | | | |
| | | | | | | | | |
| | | | | | | | | |

| FRONT REPLACEMENT BUSHES (QTY PER SHOCK) | | | | | | |
|--|----------------------|---|-------|----|----|--|
| | Fit Top & bottom pin | 4 | TW957 | \$ | Ea | |

| REAR REPLACEMENT BUSHES (QTY PER SHOCK) | | | | | | |
|---|-----------------------|---|----------|----|----|--|
| | Fit Top eyering #1397 | 1 | 415024 | \$ | Ea | |
| | Fit Bottom Pin #1397 | 2 | TW967 | \$ | Ea | |
| 8 | Fit Top eyering #1398 | 1 | ADJ00191 | \$ | Ea | |
| | Fit Bottom pin #1398 | 2 | TW957 | \$ | Ea | |



ANDROVER DISCOVERY SERIES II & III SII - 03/1999-04/2005, SIII - 04/2005-2009 EST. LIFT FRONT: 35MM | REAR: 35MM



FRONT

| | FRONT SUSPENSION CHECK LIST | | | | | | |
|----------------|-----------------------------|-------|------------------------------|--------|------------|--|--|
| You need to or | der the following item | s for | the front end of your v | ehicle |) . | | |
| | 33 | Sh | ock Absorber (Series II) | 2 | Ea | | |
| | | Со | il Springs (Series II & III) | 1 | Pr | | |
| 8 8 | | Ste | ering Damper (Optional) | 1 | Ea | | |
| | | | | | | | |
| CONTENT | DESCRIPTION | ΩŢ | PART NO | RR | Р | | |

| CONTENT | DESCRIPTION | QTY | PART NO | RRP |
|---------|-----------------------------------|-----|----------------|-------|
| F | FOAM CELL - SHO | CK | ABSORBER | |
| | Up to 35mm Lift Series II Only | 2 | FC41043 | \$ Ea |
| | 40MM ADJUSTA | ABI | E - SHOCK ABSO | RBER |
| 8 | Up to 35mm Lift Series II Only | 2 | BM401043 | \$ Ea |

| COIL SPRINGS - SERIES II ONLY | | | | | |
|-------------------------------|-------------------|---|---------|----|----|
| MIAAAA | Up to Steel bar | 1 | TDC530 | \$ | Pr |
| | Steel Bar & Winch | 1 | TDC530H | \$ | Pr |

| COIL SPRINGS - SERIES III ONLY - 40MM LIFT | | | | | | |
|--|-------------------|---|---------|----|----|--|
| MILLAAA | Up to Steel bar | 1 | TDC545 | \$ | Pr | |
| | Steel Bar & Winch | 1 | TDC545H | \$ | Pr | |

| STEERING DAMPER | | | | | |
|-----------------|--|---|------------|----|----|
| | Heavy Duty Replacement | 1 | EXT5003 | \$ | Ea |
| <u></u> | Return to Center (Only power steering) | 1 | SS5003-P/S | \$ | Ea |
| • ± | 9 Stage Adjustable | 1 | SV5003 | \$ | Ea |

| REAR | | | | | | | |
|---|--------------------------------|---|----|--|--|--|--|
| REAR SUSPENSION | REAR SUSPENSION CHECK LIST | | | | | | |
| You need to order the following items for the rear end of your vehicle. | | | | | | | |
| اًا الاع | Shock Absorber (Series II) | 2 | Ea | | | | |
| | Coil Springs (Series II & III) | 1 | Pr | | | | |

| CONTENT | DESCRIPTION | QTY | PART NO | RRP |
|---------|-----------------------------------|-----|-----------------|-------|
| F | FOAM CELL - SHO | CK | ABSORBER | |
| | Up to 35mm Lift Series II Only | 2 | FC41396 | \$ Ea |
| | 40MM ADJUSTA | \Βl | LE - SHOCK ABSO | RBER |
| 8 | Up to 35mm Lift Series II Only | 2 | BM401396 | \$ Ea |

| COIL SPRINGS - SERIES II ONLY | | | | | | |
|-------------------------------|---------------------|---|---------|----|----|--|
| MILLAAA | 0-300kg load | 1 | TDC508 | \$ | Pr | |
| | CONSTANT 300kg load | 1 | TDC508H | \$ | Pr | |

| COIL SPRINGS - SERIES III ONLY - 40MM LIFT | | | | | |
|--|-----------------------------------|---|---------|----|----|
| MILLAAA | 0-300kg load | 1 | TDC546 | \$ | Pr |
| | 0-300kg load CONSTANT 300kg load | 1 | TDC546H | \$ | Pr |





FRONT FRONT SUSPENSION CHECK LIST You need to order the following items for the front end of your vehicle. Shock Absorber Coil Springs 1 Pr Panhard Rod (Optional) Steering Damper (Optional) 1 Ea

| REAR | | | | | | | | |
|---|----------------|---|----|--|--|--|--|--|
| REAR SUSPENSION CHECK LIST | | | | | | | | |
| You need to order the following items for the rear end of your vehicle. | | | | | | | | |
| ii 33 | Shock Absorber | 2 | Ea | | | | | |
| | Coil Springs | 1 | Pr | | | | | |
| _ | | | | | | | | |

| CONTENT | DESCRIPTION | QTY | PART NO | RRP | | |
|----------------------------|---------------------------------------|-----|-----------------|-------|--|--|
| FOAM CELL - SHOCK ABSORBER | | | | | | |
| | Up to 35mm Lift Non Air suspension | 2 | FC41049 | \$ Ea | | |
| | 40MM ADJUSTA | λBI | LE - SHOCK ABSC | RBER | | |
| | Up to 35mm Lift Non Air suspension | 2 | BM401049 | \$ Ea | | |
| | 45MM ADJUSTA | \BI | E - SHOCK ABSC | RBER | | |
| 8 | Up to 35mm Lift Non Air suspension | 2 | BMX1049/2 | \$ Ea | | |
| | RALPH - | SH | OCK ABSORBER | | | |
| | Up to 35mm Lift Non Air suspension | 2 | TDR1049B | \$ Ea | | |

| CONTENT | DESCRIPTION | ۵Ţ | PART NO | RR | RP | |
|----------------------------|---------------------------------------|----|----------------|-----|----|--|
| FOAM CELL - SHOCK ABSORBER | | | | | | |
| | Up to 35mm Lift Non Air suspension | 2 | FC41398 | \$ | Ea | |
| | 40MM ADJUSTA | BL | E - SHOCK ABSO | RBE | R | |
| | Up to 35mm Lift Non Air suspension | 2 | BM401398 | \$ | Ea | |
| | 45MM ADJUSTA | BL | E - SHOCK ABSO | RBE | R | |
| | Up to 35mm Lift Non Air suspension | 2 | BMX1398/2 | \$ | Ea | |
| | RALPH - | SH | OCK ABSORBER | | | |
| | Up to 35mm Lift Non Air suspension | 2 | TDR1398 | \$ | Ea | |

| | COIL SPF | SIV | igs | |
|---|--|-----|--------|----------|
| • | OE Height - Petrol, Up to steel bar | 1 | TDC501 | \$ Pr |
| | Diesel - Up to Steel bar | 1 | TDC505 | \$ Pr |
| | With Steel bar & winch | 1 | TDC504 | \$ Pr |

| | COIL SPF | RIN | IGS | |
|---|---------------------|-----|---------|----------|
| • | 0-300kg load | 1 | TDC504 | \$ Pr |
| | CONSTANT 300kg load | 1 | TDC508 | \$ Pr |
| | CONSTANT 500kg load | | TDC508H | \$ Pr |

| STEERING DAMPERS | | | | | |
|------------------|--|---|------------|----|----|
| | Heavy Duty Replacement | 1 | EXT5000 | \$ | Ea |
| <u> </u> | Return to Center (Power Steering Only) | 1 | SS5000-P/S | \$ | Ea |
| ○€ | 9 Stage Adjustable | 1 | SV5000 | \$ | Ea |

| PANHARD RODS | | | | | | |
|--------------|------------------------------------|---|----------|----|----|--|
| · | Adjustable (14mm ID sleeve) | 1 | TDPR-002 | \$ | Ea | |
| | Replacement Bush kit - TDPR-002 | 1 | TDUK-028 | \$ | Kt | |
| ~ | Adjustable (16mm ID sleeve) | 1 | TDPR-018 | \$ | Ea | |
| | Replacement Bush kit - TDPR-018 | 1 | TDUK-029 | \$ | Kt | |

| | I IXOITI IX | ONT REPLACEMENT BUSHES (QTY PER SHOCK) | | | | |
|---------------------------------|-------------|--|---|-------|----|----|
| Fit Top & Bottom Pin 4 TW957 \$ | 0 | Fit Top & Bottom Pin | 4 | TW957 | \$ | Ea |

| REAR REPLACEMENT BUSHES (QTY PER SHOCK) | | | | | |
|---|-----------------|---|----------|----|----|
| | Fit Bottom Pin | 2 | TW957 | \$ | Ea |
| 8 | Fit Top Eyering | 1 | ADJ00191 | \$ | Ea |



LANDROVER RANGE ROVER - WITH AIR SUSPENSION 05/1995-2000 EST. LIFT FRONT: 35MM | REAR: 35MM



| FRONT | | | | | | | |
|----------------------------|--|-----|----------------|-----|----|--|--|
| CONTENT | DESCRIPTION | QTY | PART NO | R | RP | | |
| FOAM CELL - SHOCK ABSORBER | | | | | | | |
| | Up to 35mm Lift With Air suspension | 2 | FC41008 | \$ | Ea | | |
| | 40MM ADJUSTA | ABI | E - SHOCK ABSO | RBI | ER | | |
| | Up to 35mm Lift With Air suspension | 2 | BM401008 | \$ | Ea | | |
| | 45MM ADJUSTA | \BI | E - SHOCK ABSO | RB | ER | | |
| 8 | Up to 35mm Lift With Air suspension | 2 | BMX1008/2 | \$ | Ea | | |
| | RALPH - | SH | OCK ABSORBER | 2 | | | |
| | Up to 35mm Lift With Air suspension | 2 | TDR1008B | \$ | Ea | | |

| REAR | | | | | | | |
|---------|--|-----|-----------------|------|----|--|--|
| CONTENT | DESCRIPTION | QTY | PART NO | RRP | | | |
| F | FOAM CELL - SHO | Ck | ABSORBER | | | | |
| | Up to 35mm Lift With Air suspension | 2 | FC41397 | \$ | Ea | | |
| | 40MM ADJUSTA | \Βl | LE - SHOCK ABSC | RBER | | | |
| | Up to 35mm Lift With Air suspension | 2 | BM401397 | \$ | Ea | | |
| | 45MM ADJUSTABLE - SHOCK ABSORBER | | | | | | |
| 8 | Up to 35mm Lift With Air suspension | 2 | BMX1397/2 | \$ | Ea | | |
| | RALPH - | Sŀ | OCK ABSORBER | | | | |
| | Up to 35mm Lift With Air suspension | 2 | TDR1397 | \$ | Ea | | |

| STEERING DAMPERS | | | | | | |
|--------------------|--|---|------------|----|----|--|
| | Heavy Duty replacement | 1 | EXT5000 | \$ | Ea | |
| <u>~</u> ±_ | Return to Center (Power Steering Only) | 1 | SS5000-P/S | \$ | Ea | |
| ••••• • | 9 Stage Adjustable | 1 | SV5000 | | Ea | |

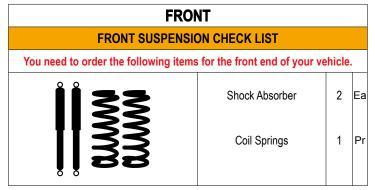
| PANHARD RODS | | | | | |
|--------------|------------------------------------|---|----------|----|----|
| o——— | Adjustable (14mm ID sleeve) | 1 | TDPR-002 | \$ | Ea |
| | Replacement Bush kit - TDPR-002 | 1 | TDUK-028 | \$ | Kt |

| FRONT REPLACEMENT BUSHES (QTY PER SHOCK) | | | | | |
|--|------------------------|---|-------|----|----|
| | Fits top & bottom pins | 2 | TW957 | \$ | Ea |

| REAR REPLACEMENT BUSHES (QTY PER SHOCK) | | | | | | | |
|---|------------------|---|--------|----|----|--|--|
| 8 | Fits top eyering | 1 | 415024 | \$ | Ea | | |
| | Fits bottom pin | 2 | TW967 | \$ | Ea | | |







| REAR | | | | | | | | |
|---------------------------------------|---|---|----|--|--|--|--|--|
| REAR SUSPENSIO | REAR SUSPENSION CHECK LIST | | | | | | | |
| You need to order the following items | You need to order the following items for the rear end of your vehicle. | | | | | | | |
| | Shock Absorber | 2 | Ea | | | | | |
| ii33 | Coil Springs | 1 | Pr | | | | | |

| CONTENT | DESCRIPTION | QTY | PART NO | RRP | | | | |
|---------|-------------------------------|-----|---------|-------|--|--|--|--|
| NI | NITROGEN GAS - SHOCK ABSORBER | | | | | | | |
| | Up to 25mm lift | 2 | BD2006T | \$ Ea | | | | |

| CONTENT | DESCRIPTION | QTY | PART NO | RRP | | | |
|-------------------------------|-----------------|-----|---------|-------|--|--|--|
| NITROGEN GAS - SHOCK ABSORBER | | | | | | | |
| | Up to 25mm lift | 2 | BD3020T | \$ Ea | | | |

| COIL SPRINGS | | | | | | |
|--------------|---------------------------------|---|--------|----|----|--|
| | 25mm lift - All applications | 1 | TDC402 | \$ | Pr | |

| COIL SPRINGS | | | | | | |
|--------------|---------------------------------|---|--------|----|----|--|
| | 25mm lift - All applications | 1 | TDC403 | \$ | Pr | |

| FRONT REPLACEMENT BUSHES (QTY PER SHOCK) | | | | | | |
|--|---------------------|---|--------|----|----|--|
| | Fits top pin | 2 | TW959 | \$ | Ea | |
| | Fits bottom eyering | 1 | 412773 | \$ | Ea | |

| REAR REPLACEMENT BUSHES (QTY PER SHOCK) | | | | | | |
|---|---------------------|---|--------------|----|----|--|
| | Fits top eyering | 1 | 404702 | \$ | Ea | |
| | Fits bottom eyering | 1 | 4W-SPF420-02 | \$ | Ea | |



LDV D90

2018 ON EST. LIFT FRONT: 40MM | REAR: 40MM



FRONT SUSPENSION CHECK LIST You need to order the following items for the front end of your vehicle. Assembled struts 2 Ea OR Struts 2 Ea Coil Springs 1 Pr Strut Top (Optional) 2 Ea

| CONTENT | DESCRIPTION | QTY | PART NO | F | RRP | | | |
|------------------------------|--|-------|------------------------------|-----|-----|--|--|--|
| ASSEMBLED STRUTS - FOAM CELL | | | | | | | | |
| Assemble | ed struts are made up of | : 1 x | strut, 1 x coil 1 x strut to | ор | | | | |
| | No Accessories | 2 | LDV-004 | \$ | Ea | | | |
| | With Steel Bar | 2 | LDV-005 | \$ | Ea | | | |
| | With Steel Bar & Winch | 2 | LDV-006 | \$ | Ea | | | |
| 3 | ASSEMBLED ST | RU | TS - 40MM ADJUS | STA | BLE | | | |
| 3 | Assembled struts are made up of: 1 x strut, 1 x coil 1 x strut top | | | | | | | |
| | No Accessories | 2 | LDV-001 | \$ | Ea | | | |
| | With Steel Bar | 2 | LDV-002 | \$ | Ea | | | |
| | With Steel Bar & Winch | 2 | LDV-003 | \$ | Ea | | | |
| | STRUT - FO | ΑN | CELL | | | | | |
| Ī | Up to 40mm Lift - Strut Only / No Coil / No Strut top | 2 | FC404926 | \$ | Ea | | | |
| I | STRUT - | 401 | MM ADJUSTABLE | | | | | |
| Ţ | Up to 40mm Lift - Strut Only / No Coil / No Strut top | 2 | BM404926 | \$ | Ea | | | |

| | / No Strut top | | | Ť | | |
|-------------------------|---|------|----------|----|----|--|
| STRUT - 40MM ADJUSTABLE | | | | | | |
| | Up to 40mm Lift - Strut Only / No Coil / No Strut top | 2 | BM404926 | \$ | Ea | |
| COIL SPRINGS | | | | | | |
| | OOIL OI I | XIII | .00 | | | |
| | Up to Steel Bar | 1 | TDC270 | \$ | Pr | |
| | With Steel Bar | 1 | TDC974 | \$ | Pr | |
| WVVVVE | With Otoci Bai | | _ | | | |

| REAR | | | | | | | |
|---------------------------------------|--------------------------------|--------|----|--|--|--|--|
| REAR SUSPENSIO | REAR SUSPENSION CHECK LIST | | | | | | |
| You need to order the following items | s for the rear end of your vel | hicle. | | | | | |
| * * | Shock Absorber | 2 | Ea | | | | |
| | Coil Springs | 2 | Ea | | | | |
| | | | | | | | |
| 1133 | Coil Insert Airbags (Optional) | 1 | Kt | | | | |
| | | | | | | | |

| CONTENT | DESCRIPTION | QTY | PART NO | RRP | | | | |
|----------------------------|--------------|-----|----------------|-------|--|--|--|--|
| FOAM CELL - SHOCK ABSORBER | | | | | | | | |
| ů | 40mm Lift | 2 | FC43049 | \$ Ea | | | | |
| | 40MM ADJUSTA | BI | E - SHOCK ABSO | RBER | | | | |
| 8 | 40mm Lift | 2 | BM403049 | \$ Ea | | | | |

| COIL SPRINGS | | | | |
|--------------|---------------------|---|---------|----|
| MIAAAA | 0-300kg load | 2 | TDC1086 | \$ |
| | CONSTANT 300kg load | 2 | TDC1087 | \$ |

| AIR ASSIST - COIL INSERT | | | | | | |
|--|---------------------------------------|---|----------|----|----|--|
| | Coil Insert Bag - 40mm Lift Height | 1 | TDAA-005 | \$ | Kt | |
| Note: Separate Air Assist components can be viewed on page 14. | | | | | | |

| FRONT INDIVIDUAL COMPONENTS | | | | | | |
|-----------------------------|-----------|---|----------|----|----|--|
| ·F·O | Strut Top | 2 | ISU-4929 | \$ | Ea | |

| FRONT REPLACEMENT BUSHES (QTY PER SHOCK) | | | | | | |
|--|---------------------|---|------------|----|----|--|
| | Fits bottom eyering | 1 | ADJ300/40A | \$ | Ea | |

| | AIR ASSIST - COIL INSERT WIRELESS AIR SYSTEM | | | | | | |
|---|--|--|--|--|--|--|--|
| Wireless Air System Suits Coil Insert Airbags 1 TDAS-002 \$ | Kt | | | | | | |

| REAR REPLACEMENT BUSHES (QTY PER SHOCK) | | | | | | |
|---|---------------------------|---|----------|----|----|--|
| | Fits top & bottom eyering | 2 | TW040-14 | \$ | Ea | |





2014 ON OE HEIGHT - HEAVY DUTY REAR SPRINGS



| FRONT | | | | | | | |
|---------|-------------|----|---------|-----|--|--|--|
| CONTENT | DESCRIPTION | TX | PART NO | RRP | | | |

| REAR | | | | | | | |
|----------------------------|-------------|-----|---------|-------|--|--|--|
| CONTENT | DESCRIPTION | QTY | PART NO | RRP | | | |
| FOAM CELL - SHOCK ABSORBER | | | | | | | |
| | OE Height | 2 | FC43050 | \$ Ea | | | |

| COIL SPRINGS | | | | | | |
|--------------|---------------------------|---|---------|----|----|--|
| | Heavy Duty - OE Height | 1 | TDC1097 | \$ | Pr | |

| AIR ASSIST - COIL INSERT | | | | | |
|--------------------------|------------------------------------|---|----------|----|----|
| | Coil insert bag kit - OE Height | 1 | TDAA-034 | \$ | Kt |

| AIR ASSIST - COIL INSERT WIRELESS AIR SYSTEM | | | | | |
|--|--|---|----------|----|----|
| | Wireless Air System Suits Coil Insert Airbags | 1 | TDAS-002 | \$ | Kt |



LDV T60

2017-08/2021 EST. LIFT FRONT: 40MM | REAR: 40MM



FRONT FRONT SUSPENSION CHECK LIST You need to order the following items for the front end of your vehicle. Assembled struts 2 Ea OR Struts 2 Ea Coil Springs 1 Pr Strut Top (Optional) 2 Ea

| 8 8 | ļļ | | Strut Top (Optional) | 2 | Ea | |
|----------|---|------------|------------------------------|---------|-----|--|
| CONTENT | DESCRIPTION | PART NO RR | | | | |
| А | SSEMBLED STRU | TS | - FOAM CELL | | | |
| Assembl | led struts are made up of | : 1 x | strut, 1 x coil 1 x strut to | р | | |
| | No bar or Alloy bar | 2 | LDV-004 | \$ | Ea | |
| | With Steel bar | 2 | LDV-005 | \$ | Ea | |
| * | With Steel bar & winch | 2 | LDV-006 | \$ | Ea | |
| 1 | ASSEMBLED ST | RU | TS - 40MM ADJUS | TAB | LE | |
| | Assembled struts are n | nade | up of: 1 x strut, 1 x coil 1 | x strut | top | |
| 8 | No bar or Alloy bar | 2 | LDV-001 | \$ | Ea | |
| | With Steel bar | 2 | LDV-002 | \$ | Ea | |
| | With Steel bar & winch | 2 | LDV-003 | \$ | Ea | |
| | STRUT - FO | ΑN | CELL | | | |
| I | Up to 40mm Lift - Strut Only/ No Coil/ No Strut top | 2 | FC404926 | \$ | Ea | |
| I | STRUT - | 401 | MM ADJUSTABLE | | | |
| Ţ | Up to 40mm Lift - Strut Only/ No Coil/ No Strut top | 2 | BM404926 | \$ | Ea | |

| REAR | | | | | | | | |
|---------------------------------------|---|---|----|--|--|--|--|--|
| REAR SUSPENSIO | REAR SUSPENSION CHECK LIST | | | | | | | |
| You need to order the following items | You need to order the following items for the rear end of your vehicle. | | | | | | | |
| | Shock Absorber | 2 | Ea | | | | | |
| | Leaf Springs | 2 | Ea | | | | | |
| | Leaf Spring Fitment kit | 1 | Kt | | | | | |
| | Bellows Airbags (Optional) | 1 | Kt | | | | | |

| CONTENT | DESCRIPTION | QTY | PART NO | RRP |
|----------|-----------------|-----|----------------|-------|
| F | FOAM CELL - SHO | Ck | ABSORBER | |
| ° | Up to 40mm Lift | 2 | FC43032 | \$ Ea |
| . | 40MM ADJUSTA | ABI | E - SHOCK ABSO | RBER |
| 8 | Up to 40mm Lift | 2 | BM403032 | \$ Ea |

| | COIL SPI | RIN | IGS | |
|--|---------------------------|-----|---------|----------|
| | No bar or Alloy bar | 1 | TDC270 | \$ Pr |
| | With Steel bar | 1 | TDC974 | \$ Pr |
| | With Steel bar & winch | 1 | TDC974H | \$ Pr |

| LEAF SPI | RIN | IGS | |
|---------------------|-----|---------|----------|
| 0-300kg load | 2 | FS214C | \$ Ea |
| CONSTANT 300kg load | 2 | FS214L | \$ Ea |
| CONSTANT 500kg load | 2 | FS214LL | \$ Ea |



LDV T60

2017-08/2021 EST. LIFT FRONT: 40MM | REAR: 40MM



| FRONT | | | | | | |
|---------|-------------|-----|---------|-----|--|--|
| CONTENT | DESCRIPTION | QTY | PART NO | RRP | | |

| REAR | | | | | | | | |
|----------|----------------------------------|-----|------------------|----------|-------|--|--|--|
| CONTENT | DESCRIPTION | QTY | PAR [*] | RRP | | | | |
| | LEAF SPRING FITMENT KIT | | | | | | | |
| | Urethane Shackle bushes | | | TDUK-071 | | | | |
| \cap | U-Bolts | | | TDUB-016 | | | | |
| | Greaseable Shackles | 1 | TDFK-013 | TDGS-391 | \$ Kt | | | |
| | Greaseable Pins | | 1D1 K-013 | TDGP-668 | φκι | | | |
| • | Transmission Spacer | | | TDSP-020 | | | | |
| 7 | Headlight Levelling Relocator | | | TDSP-019 | | | | |

| AIR ASSIST - BELLOWS | | | | | | |
|--|---|------|-----------------------|-----|----|--|
| | Bellows bag kit - 40mm lift | 1 | TDAA-126 | \$ | Kt | |
| | Bellows bag kit - OEM height | 1 | TDAA-125 | \$ | Kt | |
| Note: Sepa | arate Air Assist compone | ents | can be viewed on page | 14. | | |
| AIR ASSIST - BELLOWS WIRELESS AIR SYSTEM | | | | | | |
| | Wireless Air System Suits Bellows Bags | 1 | TDAS-001 | \$ | Kt | |

| FRONT INDIVIDUAL COMPONENTS | | | | | | |
|-----------------------------|-----------|---|----------|----|----|--|
| -E-0 | Strut Top | 2 | ISU-4929 | \$ | Ea | |

| REAR INDIVIDUAL COMPONENTS | | | | | | | |
|-----------------------------------|----------------------------------|-----|--------------|----|----|--|--|
| | Urethane Shackle bushes | 1 | TDUK-071 | \$ | Kt | | |
| \cap | U-Bolts | 2 | TDUB-016 | \$ | Kt | | |
| | Greaseable shackle kit | 1 | TDGS-391 | \$ | Kt | | |
| | Greaseable pin kit | 1 | TDGP-668 | \$ | Kt | | |
| • | Centre bearing spacer kit | 1 | TDSP-020 | \$ | Ea | | |
| | Note: Must be fitt | ted | to all kits. | | | | |
| 7 | Headlight Levelling Relocator | 1 | TDSP-019 | \$ | Ea | | |
| Note: Must be fitted to all kits. | | | | | | | |





FRONT FRONT SUSPENSION CHECK LIST You need to order the following items for the front end of your vehicle. Assembled struts 2 Ea OR Struts 2 Ea Coil Springs 1 Pr Strut Top (Optional) 2 Ea

| CONTENT | DESCRIPTION | ΔĬ | PART NO | | RRP | |
|----------|--|--------|-----------------------------|-----|-----|--|
| A | □ SSEMBLED STRU | TS | | | | |
| Assemble | ed struts are made up of | f: 1 x | strut, 1 x coil 1 x strut t | ор | | |
| | No bar or Alloy bar | 2 | LDV-004 | \$ | Ea | |
| | With Steel bar | 2 | LDV-005 | \$ | Ea | |
| <u>.</u> | With Steel bar & winch | 2 | LDV-006 | \$ | Ea | |
| • | ASSEMBLED ST | RU | TS - 40MM ADJU | STA | BLE | |
| | Assembled struts are made up of: 1 x strut, 1 x coil 1 x strut top | | | | | |
| Ţ | No bar or Alloy bar | 2 | LDV-001 | \$ | Ea | |
| | With Steel bar | 2 | LDV-002 | \$ | Ea | |
| | With Steel bar & winch | 2 | LDV-003 | \$ | Ea | |
| | STRUT - FO | ΑN | CELL | | | |
| Ī | Up to 40mm Lift - Strut Only/ No Coil/ No Strut top | 2 | FC404926 | \$ | Ea | |
| I | STRUT - | 401 | MM ADJUSTABLE | | | |
| Ţ | Up to 40mm Lift - Strut Only/ No Coil/ No Strut top | 2 | BM404926 | \$ | Ea | |

| REAR | | | | | | | | |
|---------------------------------------|-------------------------------|--------|----|--|--|--|--|--|
| REAR SUSPENSION CHECK LIST | | | | | | | | |
| You need to order the following items | s for the rear end of your ve | hicle. | | | | | | |
| å å o | Shock Absorber | 2 | Ea | | | | | |
| | Leaf Springs | 2 | Ea | | | | | |
| | Leaf Spring Fitment kit | 1 | Kt | | | | | |
| | Bellows Airbags (Optional) | 1 | Kt | | | | | |
| | | | | | | | | |

| CONTENT | DESCRIPTION | QTY | PART NO | RRP |
|---------|-----------------|-----|----------------|-------|
| F | FOAM CELL - SHO | OCK | ABSORBER | |
| ٥ | Up to 40mm Lift | 2 | FC43032 | \$ Ea |
| | 40MM ADJUSTA | 4BI | E - SHOCK ABSO | RBER |
| 8 | Up to 40mm Lift | 2 | BM403032 | \$ Ea |

| | COIL SPI | RIN | IGS | |
|--|---------------------------|-----|---------|----------|
| | No bar or Alloy bar | 1 | TDC270 | \$ Pr |
| | With Steel bar | 1 | TDC974 | \$ Pr |
| | With Steel bar & winch | 1 | TDC974H | \$ Pr |

| | LEAF SPI | RIN | igs | |
|--|---------------------|-----|---------|----------|
| | 0-300kg load | 2 | FS214C | \$ Ea |
| | CONSTANT 300kg load | 2 | FS214L | \$ Ea |
| | CONSTANT 500kg load | 2 | FS214LL | \$ Ea |





| FRONT | | | | | | |
|---------|-------------|-----|---------|-----|--|--|
| CONTENT | DESCRIPTION | ΩТΥ | PART NO | RRP | | |

| REAR | | | | | | | | | |
|---|-------------------------|-----|----------|----------|-------|---|----------|----------|-------|
| CONTENT | DESCRIPTION | QTY | PAR | RRP | | | | | |
| LEAF SPRING FITMENT KIT | | | | | | | | | |
| | Urethane Shackle bushes | | | TDUK-071 | | | | | |
| \cap | U-Bolts | 1 | | | 1 | , | TDFK-009 | TDUB-016 | \$ Kt |
| *************************************** | Greaseable Shackles | | 1DFK-009 | TDGS-391 | \$ Kt | | | | |
| | Greaseable Pins | | | TDGP-668 | | | | | |

| AIR ASSIST - BELLOWS | | | | | | | |
|----------------------|---|---|----------|----|----|--|--|
| | Bellows bag kit - OEM height | 1 | TDAA-118 | \$ | Kt | | |
| | Bellows bag kit - 40mm lift | 1 | TDAA-104 | \$ | Kt | | |
| Note: Sepa | Note: Separate Air Assist components can be viewed on page 14. | | | | | | |
| AIR ASS | AIR ASSIST - BELLOWS WIRELESS AIR SYSTEM | | | | | | |
| | Wireless Air System Suits Bellows Bags | 1 | TDAS-001 | \$ | Kt | | |

| FRONT INDIVIDUAL COMPONENTS | | | | | | | |
|-----------------------------|-----------|---|----------|----|----|--|--|
| -E-0 | Strut Top | 2 | ISU-4929 | \$ | Ea | | |

| REAR INDIVIDUAL COMPONENTS | | | | | | | |
|----------------------------|-------------------------|---|----------|----|----|--|--|
| | Urethane Shackle bushes | 1 | TDUK-071 | \$ | Kt | | |
| \cap | U-Bolts | 2 | TDUB-016 | \$ | Kt | | |
| | Greaseable shackle kit | 1 | TDGS-391 | \$ | Kt | | |
| | Greaseable pin kit | 1 | TDGP-668 | \$ | Kt | | |





COMING SOON

| FRONT | | | | | | | | |
|---------------------------------------|--|---|----|--|--|--|--|--|
| FRONT SUSPENSION | FRONT SUSPENSION CHECK LIST | | | | | | | |
| You need to order the following items | You need to order the following items for the front end of your vehicle. | | | | | | | |
| 11 | Struts | 2 | Ea | | | | | |
| | Coil Springs | 1 | Pr | | | | | |
| II33 | | | | | | | | |
| 1133 | | | | | | | | |
| libb | | | | | | | | |

| REAR | | | | | | | | |
|---------------------------------------|---|---|----|--|--|--|--|--|
| REAR SUSPENSIO | REAR SUSPENSION CHECK LIST | | | | | | | |
| You need to order the following items | You need to order the following items for the rear end of your vehicle. | | | | | | | |
| | Shock Absorber | 2 | Ea | | | | | |
| | Coil Springs | 1 | Pr | | | | | |
| | | | | | | | | |
| 1133 | | | | | | | | |
| | | | | | | | | |

| CONTENT | DESCRIPTION | QTY | PART NO | RRP | |
|---------|---|-----|----------|-------|--|
| | SHOCK AB | so | RBER | | |
| | Up to 40mm Lift - Strut Only / No Coil / No Strut top | 2 | FC404938 | \$ Ea | |

| CONTENT | DESCRIPTION | QTY | PART NO | RRP | | | |
|----------------|-----------------|-----|---------|-------|--|--|--|
| SHOCK ABSORBER | | | | | | | |
| | Up to 40mm Lift | 2 | FC43053 | \$ Ea | | | |

| COIL SPRINGS | | | | | |
|--------------|---|---|---------|----|----|
| MILLAAA | 40mm Lift No Accessories | 1 | TDC1102 | \$ | Pr |
| | 40mm Lift Up to Steel Bar & Winch | 1 | TDC1103 | \$ | Pr |

| COIL SPRINGS | | | | | | |
|--------------|----------------|---|---------|----|----|--|
| MIAAAA | 0-150kg load | 1 | TDC1104 | \$ | Pr | |
| | 150-300kg load | 1 | TDC1105 | \$ | Pr | |

| | AIR ASSIST - COIL INSERT | | | | | | | |
|------------|--|-----|-----------------------|-----|----|--|--|--|
| | Coil Insert bag - 40mm lift | 1 | TDAA-038 | \$ | Kt | | | |
| | Coil insert Bag - OE Height | 1 | TDAA-037 | \$ | Kt | | | |
| Note: Sepa | arate Air Assist compone | nts | can be viewed on page | 14. | | | | |
| AIR ASSIS | ST - COIL INSERT | WI | RELESS AIR SYS | ТЕМ | | | | |
| | Wireless Air System Suits Coil Insert Airbags | 1 | TDAS-002 | \$ | Kt | | | |





FRONT FRONT SUSPENSION CHECK LIST You need to order the following items for the front end of your vehicle. Struts Coil Springs 1 Pr

| REAR | | | | | | |
|---|-------------------------------|--------|----|--|--|--|
| REAR SUSPENSION | N CHECK LIST | | | | | |
| You need to order the following items | s for the rear end of your ve | hicle. | | | | |
| | Shock Absorber | 2 | Ea | | | |
| | Coil Springs | 1 | Pr | | | |
| | | | | | | |
| | | | | | | |
| iiss | | | | | | |

| CONTENT | DESCRIPTION | QTY | PART NO | RF | RP |
|---------|---|-----|---------|----|----|
| | SHOCK AB | so | RBER | | |
| | Up to 40mm Lift - Strut Only / No Coil / No Strut top | 2 | FC31008 | \$ | Ea |

| CONTENT | DESCRIPTION | QTY | PART NO | RRP | | | | |
|----------------|-----------------|-----|---------|-------|--|--|--|--|
| SHOCK ABSORBER | | | | | | | | |
| | Up to 40mm Lift | 2 | FC31009 | \$ Ea | | | | |

| COIL SPRINGS | | | | | |
|--------------|------------------------------|---|---------|----|----|
| | 40mm Lift Up to Steel Bar | 1 | TDC1082 | \$ | Pr |

| COIL SPRINGS | | | | | | |
|--------------|--------------|---|---------|----|----|--|
| | 0-300kg load | 1 | TDC1083 | \$ | Pr | |

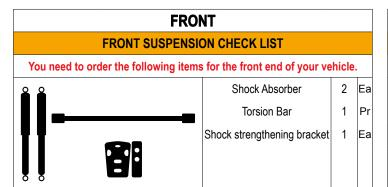


THIS PAGE IS INTENTIONALLY BLANK



MAZDA B2500, B2600, B4000 PC, PD, PE, PG, PH 1986-2006 EST. LIFT FRONT: 40MM | REAR: 40MM





| REAR | | | | | | | |
|---|---------------------------|---|----|--|--|--|--|
| REAR SUSPENSION CHECK LIST | | | | | | | |
| You need to order the following items for the rear end of your vehicle. | | | | | | | |
| | Shock Absorber | 2 | Ea | | | | |
| | Leaf Springs | 2 | Ea | | | | |
| | Urethane Shackle bush kit | 1 | Kt | | | | |
| | U-Bolts | 2 | Kt | | | | |
| _ _ | | | | | | | |

| CONTENT | DESCRIPTION | QTY | PART NO | | RRP | | | |
|---|----------------------------|-----|----------|----|-----|--|--|--|
| F | FOAM CELL - SHOCK ABSORBER | | | | | | | |
| | Up to 40mm lift | 2 | FC42051B | \$ | Ea | | | |
| Note: FC42051B is to be fitted to all applications where a Foam Cell or Adjustable shock is fitted to the rear | | | | | | | | |

| CONTENT | DESCRIPTION | QTY | PART NO | RRP | | | | |
|----------------------------|-----------------|-----|----------------|-------|--|--|--|--|
| FOAM CELL - SHOCK ABSORBER | | | | | | | | |
| | Up to 40mm lift | 2 | FC41232 | \$ Ea | | | | |
| | 40MM ADJUSTA | \BI | E - SHOCK ABSO | RBER | | | | |
| 8 | Up to 40mm lift | 2 | BM401232 | \$ Ea | | | | |

| | TORSIO | N B | AR | |
|-------|--|------|---|----------|
| - | 26mm / 926mm | 1 | 4WTB-1546 | \$ Pr |
| - ens | Note: Adjust torsion bar sure an minimum of 60r | s af | ter fitting shocks droop is maintained | |

| LEAF SPRING | | | | | | | |
|-------------|---------------------|---|-------|----|----|--|--|
| مر یہ | 0-300kg load | 2 | FS365 | \$ | Ea | | |
| | CONSTANT 300kg load | 2 | FS367 | \$ | Ea | | |

| FRONT INDIVIDUAL COMPONENTS | | | | | | |
|-----------------------------|----------------------------------|-------|-------------------------|----|----|--|
| | Shock mount strengthening kit | 1 | TDSK-020 | \$ | Ea | |
| Note: F | ailure to fit TDSK-020 w | ill c | ause top mount failure. | | | |

| REAR INDIVIDUAL COMPONENTS | | | | | | |
|----------------------------|------------------------------|---|----------|----|----|--|
| | Urethane Shackle bush kit | 1 | TDUK-034 | \$ | Kt | |
| \cap | U-Bolt kit | 2 | TDUB-005 | \$ | Kt | |

| FRONT REPLACEMENT BUSHES (QTY PER SHOCK) | | | | | | | |
|--|--------------------------------------|---|--------------|----|----|--|--|
| | Fits top pin | 1 | TW959 | \$ | Ea | | |
| | Fits top pin | 1 | TW961 | \$ | Ea | | |
| Ť | Fits bottom eyering- #42057 Only | 1 | 4W-SPF420-05 | \$ | Ea | | |
| | Fits bottom eyering - #42051 Only | 1 | 4W-SPF420-02 | \$ | Ea | | |

| REAR REPLACEMENT BUSHES (QTY PER SHOCK) | | | | | | | |
|---|-----------------------------------|---|--------------|----|----|--|--|
| 8 | Fits top eyering Foam cell | 1 | ADJ00191 | \$ | Ea | | |
| | Fits bottom eyering Foam cell | 1 | 4W-SPF420-02 | \$ | Ea | | |
| | Fits top eyering Adjustable | 1 | 230100 | \$ | Ea | | |
| Ī | Fits bottom eyering Adjustable | 1 | 230002 | \$ | Ea | | |



/2006-10/2011



Shock Absorber

Leaf Springs Leaf Spring Fitment Kit (Based on Leaf Spring Choice)

BM401232

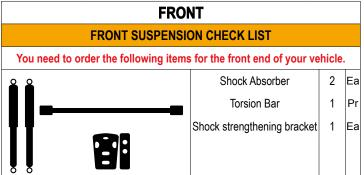
TDGP-668

2 Ea

2 Ea

1 Κt

Ea



| CONTENT | DESCRIPTION | ΣI | PART NO | RRP | | | | |
|--------------|---|----|----------|------|----|--|--|--|
| F | FOAM CELL - SHO | | | | | | | |
| | Up to 45mm Lift | 2 | FC42051B | \$ E | Ξa | | | |
| Note: FC4205 | Note: FC42051B is to be fitted to all applications where a Foam Cell or Adjustable shock is fitted to the rear | | | | | | | |

| 5 | 8 | | | | 0 0 | | | В | ellows Airbags (Optional) | 1 | ŀ | < t |
|--------|-----------------|-----|----------|-------|-----|------|-----------------|-----|---------------------------|-----|----|---------------|
| ONTENT | DESCRIPTION | QTY | PART NO | RRP | CON | TENT | DESCRIPTION | QTY | PART NO | R | RP | |
| l | FOAM CELL - SHO | CK | ABSORBER | | | F | FOAM CELL - SHO | Ck | ABSORBER | | | |
| Î | | | | | C | | Up to 45mm Lift | 2 | FC41232 | \$ | Е | ā |
| 1 | Up to 45mm Lift | 2 | FC42051B | \$ Ea | | | 40MM ADJUSTA | ABI | E - SHOCK ABSO | RBI | ER | |
| | | | | | | | | | | | | |

| TORSION BAR | | | | | |
|-------------|--|-------------|---|----|----|
| | 27mm / 1028mm | 1 | 4WTB-1440 | \$ | Pr |
| - ens | Note: Adjust torsion bars sure an minimum of 60n | s aft nm | ter fitting shocks droop is maintained | | |

| LEAF SPRING | | | | | | |
|---|---------------------|---|-----------|----|----|--|
| ميية | 0.200kg lood | 1 | FS368C-LH | \$ | Ea | |
| | 0-300kg load | 1 | FS368C-RH | \$ | Ea | |
| | CONCTANT 200kg load | 1 | FS368L-LH | \$ | Ea | |
| | CONSTANT 300kg load | | FS368L-RH | \$ | Ea | |
| Note: 1 Left hand and 1 right hand side leaf spring pack should be ordered. | | | | | | |

2

Up to 45mm Lift

REAR

REAR SUSPENSION CHECK LIST

You need to order the following items for the rear end of your vehicle.

LEAF SPRING FITMENT KIT - FITS FS368L Urethane Shackle TDUK-069 bushes **U-Bolts** TDUB-039 1 TDFK-001 Kt Greaseable Shackles TDGS-386/1 Greaseable Pins TDGP-668 **LEAF SPRING FITMENT KIT - FITS FS368C** Urethane Shackle TDUK-069 bushes **U-Bolts** TDUB-040 1 TDFK-002 Κt TDGS-386/1 Greaseable Shackles

| | AIR ASSIST - BELLOWS | | | | | | | |
|------------|---|------|-----------------------|-----|----|--|--|--|
| | Bellows bag kit - OEM height | 1 | TDAA-117 | \$ | Kt | | | |
| | Bellows bag kit - 45mm lift | 1 | TDAA-101 | \$ | Kt | | | |
| Note: Sepa | arate Air Assist compone | ents | can be viewed on page | 14. | | | | |
| AIR ASS | SIST - BELLOWS V | VIR | ELESS AIR SYST | ЕМ | | | | |
| | Wireless Air System Suits Bellows Bags | 1 | TDAS-001 | \$ | Kt | | | |

Greaseable Pins





| FRONT | | | | | | |
|---|-----------------------------------|---|----------|----|----|--|
| CONTENT | CONTENT DESCRIPTION 🗟 PART NO RRP | | | | | |
| FRONT INDIVIDUAL COMPONENTS | | | | | | |
| | Shock mount strengthening kit | 1 | TDSK-020 | \$ | Ea | |
| Note: Failure to fit TDSK-020 will cause top mount failure. | | | | | | |

| REAR | | | | | | | |
|----------------------------|------------------------------|-----|------------|-----|----|--|--|
| CONTENT | DESCRIPTION | QTY | PART NO | RRP | | | |
| REAR INDIVIDUAL COMPONENTS | | | | | | | |
| | Urethane Shackle bush kit | 1 | TDUK-069 | \$ | Kt | | |
| \cap | U-Bolt kit - FS368C Only | 2 | TDUB-040 | \$ | Kt | | |
| \cap | U-Bolt kit - FS368L Only | 2 | TDUB-039 | \$ | Kt | | |
| | Greaseable Shackle kit | 1 | TDGS-386/1 | \$ | Kt | | |
| | Greaseable Pin kit | 1 | TDGP-668 | \$ | Kt | | |

| FRONT REPLACEMENT BUSHES (QTY PER SHOCK) | | | | | | |
|--|--------------------------------------|---|--------------|----|----|--|
| | Fits top pin | 1 | TW959 | \$ | Ea | |
| | Fits top pin | 1 | TW961 | \$ | Ea | |
| Ì | Fits bottom eyering - #42057 Only | 1 | 4W-SPF420-05 | \$ | Ea | |
| | Fits bottom eyering - #42051 Only | 1 | 4W-SPF420-02 | \$ | Ea | |

| REAR REPLACEMENT BUSHES (QTY PER SHOCK) | | | | | | | |
|---|-----------------------------------|---|--------------|----|----|--|--|
| | Fits top eyering Foam cell | 1 | ADJ00191 | \$ | Ea | | |
| | Fits bottom eyering Foam cell | 1 | 4W-SPF420-02 | \$ | Ea | | |
| | Fits top eyering Adjustable | 1 | 230100 | \$ | Ea | | |
| Î | Fits bottom eyering Adjustable | 1 | 230002 | \$ | Ea | | |





FRONT FRONT SUSPENSION CHECK LIST You need to order the following items for the front end of your vehicle. Assembled struts Ea OR 2 Struts Ea Coil Springs Pr 1 Strut Top (Optional) 2 Ea Upper Control Arms (Optional) 1 Pr

| REA | \R | | | | | | |
|--------------------------------------|--|--------|----|--|--|--|--|
| REAR SUSPENSION CHECK LIST | | | | | | | |
| You need to order the following item | s for the rear end of your ve | hicle. | | | | | |
| | Shock Absorber | 2 | Ea | | | | |
| | Leaf Springs | 2 | Ea | | | | |
| | Leaf Spring Fitment Kit (Based on Leaf Spring Choice) | 1 | Kt | | | | |
| | Bellows Airbags (Optional) | 1 | Kt | | | | |
| | | | | | | | |
| | | | | | | | |
| | > | | | | | | |

| CONTENT | DESCRIPTION | QTY | PART NO | RRP | | |
|----------|--|--------|-----------------------------|-------------|----|--|
| A | SSEMBLED STRU | TS | - FOAM CELL | | | |
| Assemble | ed struts are made up of | f: 1 x | strut, 1 x coil 1 x strut t | ор | | |
| | Up to Steel Bar | 1 | MAZ-003-LH | - \$ | Ea | |
| | op to oteer bar | 1 | MAZ-003-RH | Ψ | La | |
| | With Steel Bar | 1 | MAZ-004-LH | -\$ | Ea | |
| | & Winch | 1 | MAZ-004-RH | Ф | Еа | |
| | ASSEMBLED ST | RU | TS - 40MM ADJU | STAB | LE | |
| \$ | Assembled struts are made up of: 1 x strut, 1 x coil 1 x strut top | | | | | |
| 8 | Up to Steel Bar | 1 | MAZ-001-LH | -\$ | Ea | |
| | | 1 | MAZ-001-RH | _ | La | |
| | With Steel Bar & Winch | 1 | MAZ-002-LH | \$ | Ea | |
| | | 1 | MAZ-002-RH | φ | La | |
| | STRUT - FO | ΑM | CELL | | | |
| i | Up to 40mm Lift - Strut Only/ No Coil/ No Strut top | 2 | FC404500 | \$ | Ea | |
| I | STRUT - | 40N | MM ADJUSTABLE | | | |
| Ţ | Up to 40mm Lift - Strut Only/ No Coil/ No Strut top | 2 | BM404500 | \$ | Ea | |

| CONTENT | DESCRIPTION | Q _T | PART NO | RRP | | | |
|----------------------------|-----------------|----------------|----------------|-------|--|--|--|
| FOAM CELL - SHOCK ABSORBER | | | | | | | |
| | Up to 40mm Lift | 2 | FC41232 | \$ Ea | | | |
| 1 | 40MM ADJUSTA | ABL | E - SHOCK ABSO | RBER | | | |
| 8 | Up to 40mm Lift | 2 | BM401232 | \$ Ea | | | |

| COIL SPRINGS | | | | | | |
|--------------|------------------------------------|---|----------|----|----|--|
| | Up to Steel Bar | 1 | TDC451 | \$ | Pr | |
| | With Steel bar or bar and winch | 1 | TDC451HL | \$ | Pr | |

| LEAF SPI | RIN | IGS | |
|---------------------|-----|---------|----------|
| 0-300kg load | 2 | FS369C | \$ Ea |
| CONSTANT 300kg load | 2 | FS369L | \$ Ea |
| CONSTANT 500kg load | 2 | FS369LL | \$ Ea |





| FRONT | | | | | | |
|---------|-------------|-----|---------|-----|--|--|
| CONTENT | DESCRIPTION | QTY | PART NO | RRP | | |

| FRONT | | | | | | | | |
|---------|--|-----|------------------|----------|-------|--|--|--|
| CONTENT | DESCRIPTION | QTY | PAR [*] | RRP | | | | |
| LEAF S | LEAF SPRING FITMENT KIT - FITS FS369L & LL | | | | | | | |
| | Urethane Shackle bushes | | | TDUK-070 | | | | |
| | U-Bolts | | | TDUB-039 | | | | |
| \cap | Greaseable Shackles | 1 | TDFK-003 | TDGS-390 | \$ Kt | | | |
| l I | Greaseable Pins | | | TDGP-668 | | | | |
| + | Transmission Spacer Kit | | | TDSP-007 | | | | |
| 4 | LEAF SPRING F | ITI | MENT KIT | - FITS F | S369C | | | |
| | Urethane Shackle bushes | | | TDUK-070 | | | | |
| | U-Bolts | | | TDUB-040 | | | | |
| | Greaseable Shackles | 1 | TDFK-004 | TDGS-390 | \$ Kt | | | |
| | Greaseable Pins | | | TDGP-668 | | | | |
| | Transmission Spacer Kit | | | TDSP-007 | | | | |

| UPPER CONTROL ARMS | | | | | | | | |
|--------------------|--------------------|---|----------|----|----|--|--|--|
| とじ | Upper Control Arms | 1 | TDCA-003 | \$ | Pr | | | |

Fitment of Tough Dog Upper Control arms to vehicles that have lifts fitted greater than 50mm may suffer from premature ball joint failure due to droop lengths. The use of strut spacers may also affect the performance and longevity of the UCA ball joint due to the limitations of the spherical bearing housing being breached or bound at full suspension droop. There will be no warranty either expressed or implied if the vehicle is used out of legal driving conditions that will include, but is not limited to, jumping of the vehicle.

| AIR ASSIST - BELLOWS | | | | | | |
|----------------------|----------------------------------|---|----------|----|----|--|
| | Bellows Bags Kit - OEM Height | 1 | TDAA-116 | \$ | Kt | |
| | Bellows Bags Kit - 40mm Lift | 1 | TDAA-102 | \$ | Kt | |
| | | | | | | |

Note: Separate Air Assist components can be viewed on page 14.

| UPPER CONTROL ARMS - REPLACEMENT COMPONENTS | | | | | | |
|---|--|---|----------|----|----|--|
| | Bush Kit to fit one UCA - for TDCA-003 | 1 | TDSK-003 | \$ | Ea | |
| | Ball joint kit to fit one UCA - for TDCA-003 | 1 | TDSK-004 | \$ | Ea | |

| FRONT INDIVIDUAL COMPONENTS | | | | | | |
|-----------------------------|-----------|---|----------|----|----|--|
| ·L·O | Strut Top | 2 | MAZ-4051 | \$ | Ea | |

| AIR ASSIST - BELLOWS WIRELESS AIR SYSTEM | | | | | | |
|--|--|---|----------|----|----|--|
| | Wireless Air System Suits Bellows Airbags | 1 | TDAS-001 | \$ | Kt | |

| F | REAR INDIVIDUAL COMPONENTS | | | | | | |
|--|---------------------------------------|---|----------|----|----|--|--|
| | Urethane shackle bush kit | 1 | TDUK-070 | \$ | Kt | | |
| \cap | U-Bolt kit - FS369C Only | 2 | TDUB-040 | \$ | Kt | | |
| \cap | U-Bolt kit - FS369L & FS369LL Only | 2 | TDUB-039 | \$ | Kt | | |
| | Greaseable shackle kit | 1 | TDGS-390 | \$ | Kt | | |
| ************************************** | Greaseable pin kit | 1 | TDGP-668 | \$ | Kt | | |
| TTeeees | Transmission Spacer kit | 1 | TDSP-007 | \$ | Ea | | |
| Note: Must be fitted to all Kits. | | | | | | | |

| FRONT REPLACEMENT BUSHES (QTY PER SHOCK) | | | | | | |
|--|---------------------|---|----------|----|----|--|
| | Fits bottom eyering | 1 | ADJ00305 | \$ | Ea | |

| REAR REPLACEMENT BUSHES (QTY PER SHOCK) | | | | | | |
|---|-----------------------------------|---|--------------|----|----|--|
| 8 | Fits top eyering Foam Cell | 1 | ADJ00191 | \$ | Ea | |
| | Fits bottom eyering Foam Cell | 1 | 4W-SPF420-02 | \$ | Ea | |
| | Fits top eyering Adjustable | 1 | 230100 | \$ | Ea | |
| 1 | Fits bottom eyering Adjustable | 1 | 230002 | \$ | Ea | |



MAZDA
BT-50
TF
08/2020 ON
EST. LIFT FRONT: 40MM | REAR: 40MM



FRONT FRONT SUSPENSION CHECK LIST You need to order the following items for the front end of your vehicle. Assembled struts 2 Ea OR Struts 2 Ea Coil Springs 1 Pr Strut Ton (Ontional) 2 Ea

| 0 0 | 0 0 | | Strut Top (Optional) | | 2 Ea | | |
|------------------------------|---|-------|------------------------------|--------|--------|--|--|
| CONTENT | DESCRIPTION | QTY | PART NO | F | RP | | |
| ASSEMBLED STRUTS - FOAM CELL | | | | | | | |
| Assembl | ed struts are made up of | : 1 x | strut, 1 x coil 1 x strut to | ор | | | |
| | No Accessories | 1 | ISU-003 | \$ | Ea | | |
| | With Steel Bar or Bar and Winch | 1 | ISU-004 | \$ | Ea | | |
| 3 | ASSEMBLED ST | RU | TS - 40MM ADJUS | STA | BLE | | |
| | Assembled struts are m | nade | up of: 1 x strut, 1 x coil 1 | x strı | ıt top | | |
| | No Accessories | 1 | ISU-001 | \$ | Ea | | |
| | With Steel Bar or Bar and Winch | 1 | ISU-002 | \$ | Ea | | |
| | STRUT - FO | ΑN | CELL | | | | |
| I | Up to 40mm Lift - Strut Only/ No Coil/ No Strut top | 2 | FC404929 | \$ | Ea | | |

| REAR | | | | | | | | |
|---|----------------------------|---|----|--|--|--|--|--|
| REAR SUSPENSION CHECK LIST | | | | | | | | |
| You need to order the following items for the rear end of your vehicle. | | | | | | | | |
| | Shock Absorber | 2 | Ea | | | | | |
| | Leaf Springs | 2 | Ea | | | | | |
| | Leaf Spring Fitment kit | 1 | Kt | | | | | |
| | Bellows Airbags (Optional) | 1 | Kt | | | | | |

| CONTENT | DESCRIPTION | QTY | PART NO | RRP |
|---------|-----------------|-----|----------------|-------|
| F | FOAM CELL - SHO | CK | ABSORBER | |
| ů | Up to 40mm Lift | 2 | FC43035 | \$ Ea |
| | 40MM ADJUSTA | \BI | E - SHOCK ABSO | RBER |
| | Up to 40mm Lift | 2 | BM403035 | \$ Ea |

| COIL SPRINGS | | | | | | |
|--------------|----------------------------------|---|---------|----|----|--|
| MILLAAA | No Accessories | 1 | TDC974 | \$ | Pr | |
| | With Steel Bar or Bar & Winch | 1 | TDC974H | \$ | Pr | |

Up to 40mm Lift - Strut Only/ No Coil/ No Strut top

STRUT - 40MM ADJUSTABLE

2

BM404929

\$

Ea

| LEAF SP | RIN | IGS | |
|---------------------|-----|---------|----------|
| 0-300kg load | 2 | FS215C | \$ Ea |
| CONSTANT 300KG load | 2 | FS214L | \$ Ea |
| CONSTANT 500KG load | 2 | FS214LL | \$ Ea |



MAZDA
BT-50
TF
08/2020 ON
EST. LIFT FRONT: 40MM | REAR: 40MM



TDSK-021

| | FRO | TNC | | |
|---------|-------------|----------|---------|-----|
| CONTENT | DESCRIPTION | <u> </u> | PART NO | RRP |

| | FROI | ΝT | | | |
|-------------|-------------------------|-----|------------|----------|----------|
| CONTENT | DESCRIPTION | QTY | PAR' | RRP | |
| LEAF | SPRING FITMEN | Τŀ | (IT - FITS | FS215C | |
| | Urethane Shackle bushes | | | TDUK-085 | |
| | U-Bolts | 1 | TDFK-011 | TDUB-016 | \$ Kt |
| \cap | Greaseable Shackles | | IDFK-011 | TDGS-902 | φ κι |
| <u> </u> | Greaseable Pins | | | TDGP-668 | |
| * | LEAF SPRING FI | ГΜ | ENT KIT | FITS FS2 | 14L & LL |
| | Urethane Shackle bushes | | | TDUK-085 | |
| | U-Bolts | | | TDUB-016 | |
| | Greaseable Shackles | 1 | TDFK-012 | TDGS-902 | \$ Kt |
| | Greaseable Pins | | | TDGP-668 | |

| UPPER CONTROL ARMS | | | | | |
|--------------------|--------------------|---|----------|----|----|
| こと | Upper Control Arms | 1 | TDCA-009 | \$ | Pr |

Fitment of Tough Dog Upper Control arms to vehicles that have lifts fitted greater than 50mm may suffer from premature ball joint failure due to droop lengths. The use of strut spacers may also affect the performance and longevity of the UCA ball joint due to the limitations of the spherical bearing housing being breached or bound at full suspension droop. There will be no warranty either expressed or implied if the vehicle is used out of legal driving conditions that will include, but is not limited to, jumping of the vehicle.

| AIR ASSIST - BELLOWS | | | | | |
|--|---------------------------------|---|----------|----|----|
| | Bellows bag kit - OEM height | 1 | TDAA-130 | \$ | Kt |
| | Bellows bag kit - 40mm lift | 1 | TDAA-131 | \$ | Kt |
| Note: Separate Air Assist components can be viewed on page 14. | | | | | |

Handbrake Relocation

| UPPER CONTROL ARMS - REPLACEMENT COMPONENTS | | | | | | |
|---|---|----------|----|----|--|--|
| Bush Kit to fit one UCA - for TDCA-009 | 1 | TDSK-026 | \$ | Ea | | |
| Ball joint kit to fit one | 1 | TDSK-027 | \$ | Ea | | |

| F | RONT INDIVIDUAL | _ C | OMPONENTS | |
|------|-----------------|-----|-----------|----------|
| 4E-0 | Strut Top | 2 | ISU-4929 | \$ Ea |

| AIR ASSIST - BELLOWS WIRELESS AIR SYSTEM | | | | | |
|--|--|---|----------|----|----|
| | Wireless Air System Suits Bellows Airbags | 1 | TDAS-001 | \$ | Kt |

| ŀ | KEAR INDIVIDUAL | C | JMPONEN 15 | |
|-----------|---|---|------------|----------|
| | Urethane Shackle bush kit | 1 | TDUK-085 | \$ Kt |
| \bigcap | U-Bolt kit | 2 | TDUB-016 | \$ Kt |
| | Greaseable Shackle kit | 1 | TDGS-902 | \$ Kt |
| | Greaseable Pin kit | 1 | TDGP-668 | \$ Kt |
| | Handbrake Relocation Bkt - Only with FS214L & FS214LL | 1 | TDSK-021 | \$ Ea |

| FRONT REPLACEMENT BUSHES (QTY PER SHOCK) | | | | | () |
|--|---------------------|---|------------|----|----|
| | Fits bottom eyering | 1 | ADJ300/40A | \$ | Ea |

| REAR RE | PLACEMENT BUS | SHE | ES (QTY PER SHO | CK) | |
|---------|---------------------------|-----|-----------------|-----|----|
| 8 | Rear top & bottom evering | 2 | TW038-16 | \$ | Ea |

FOR GVM UPGRADES, SEE PAGE 130



FRONT SUSPENSION CHECK LIST You need to order the following items for the front end of your vehicle. Struts 2 Ea Strut Top (Optional) 2 Ea

| REA | <u>R</u> | | |
|--------------------------------------|-------------------------------|--------|----|
| REAR SUSPENSION | N CHECK LIST | | |
| You need to order the following item | s for the rear end of your ve | hicle. | |
| | Shock Absorber | 2 | Ea |
| | Leaf Spring | 2 | Ea |
| | Leaf Spring Fitment Kit | 1 | Kt |
| | | | |
| | | | |
| | | | |
| | | | |

| CONTENT | DESCRIPTION | QTY | PART NO | RRP | | | | |
|---------|--|-------------------------|----------|------|----|--|--|--|
| | STRUT - FOAM CELL | | | | | | | |
| I | OEM Height - Strut Only/ No Coil/ No Strut top | 2 | FC404929 | \$ E | Ēa | | | |
| I | STRUT - | STRUT - 40MM ADJUSTABLE | | | | | | |
| | OEM Height - Strut Only/ No Coil/ No Strut top | 2 | BM404929 | \$ E | Ēa | | | |

| CONTENT | DESCRIPTION | QΤΥ | PART NO | RRP | | | |
|----------------------------|----------------------------------|-----|----------|-------|--|--|--|
| FOAM CELL - SHOCK ABSORBER | | | | | | | |
| Î | Standard Height | 2 | FC43035 | \$ Ea | | | |
| | 40MM ADJUSTABLE - SHOCK ABSORBER | | | | | | |
| 8 | Standard Height | 2 | BM403035 | \$ Ea | | | |

Note: The 4X2 Tough Dog rear suspension upgrade allows a vehicle to maintain factory ride height while carrying heavy payloads for extended periods of time. The suspension upgrade is not designed to increase the vehicle's ride height like traditional Tough Dog suspension solutions.

| LEAF SPRINGS | | | | | |
|--------------|---------------------|---|---------|----|----|
| | CONSTANT 200kg load | 2 | FS215C | \$ | Ea |
| | CONSTANT 400kg load | 2 | FS214L | \$ | Ea |
| | CONSTANT 600kg load | 2 | FS214LL | \$ | Ea |





| REAR | | | | | | |
|---|----------------------------|-----|----------|----------|-------|--|
| CONTENT | DESCRIPTION | QTY | PART | RRP | | |
| LEAF SPRING FITMENT KIT - FITS FS215C | | | | | | |
| | Urethane Shackle Bushes | | | TDUK-085 | | |
| \bigcap | U-Bolts | 1 | TDFK-011 | TDUB-016 | \$ Kt | |
| *************************************** | Greaseable Shackles | 1 | IDFK-VII | TDGS-902 | Φ KI | |
| | Greaseable Pins | | | TDGP-668 | | |

| LEAF SPRING FITMENT KIT - FITS FS214L & LL | | | | | | |
|--|-----------------------------|---|----------|----------|-------|--|
| | Urethane Shackle Bushes | 1 | | TDUK-085 | | |
| \bigcap | U-Bolt | | | TDUB-016 | | |
| *************************************** | Greasable Shackles | | TDFK-012 | TDGS-902 | \$ Kt | |
| <u>-</u> | Greaseable Pins | | | TDGP-668 | | |
| | Handbrake Relocation Kit | | | TDSP-021 | | |

| FRONT INDIVIDUAL COMPONENTS | | | | | | |
|-----------------------------|-----------|---|----------|----|----|--|
| ·F·O | Strut Top | 2 | ISU-4929 | \$ | Ea | |

| REAR INDIVIDUAL COMPONENTS | | | | | | |
|----------------------------|---|---|----------|----|----|--|
| | Urethane Shackle Bush Kit | 1 | TDUK-085 | \$ | Kt | |
| \cap | U-Bolt Kit | 2 | TDUB-016 | \$ | Kt | |
| | Greasable Shackle Kit | 1 | TDGS-902 | \$ | Kt | |
| | Greasable Pin Kit | 1 | TDGP-668 | \$ | Kt | |
| | Handbrake Relocation Bkt - Only with FS214L & FS214LL | 1 | TDSK-021 | \$ | Ea | |

| FRONT REPLACEMENT BUSHES (QTY PER SHOCK) | | | | | |
|--|---------------------|---|------------|----|----|
| | Fits bottom eyering | 1 | ADJ300/40A | \$ | Ea |

| REAR REPLACEMENT BUSHES (QTY PER SHOCK) | | | | | |
|---|---------------------------|---|----------|----|----|
| | Fits top & bottom eyering | 2 | TW038-16 | \$ | Ea |

GVM UPGRADE



MAZDA BT-50

4X2 / 4X4 'SINGLE CAB' (XT) - 07/2020-11/2021 4X2 / 4X4 'FREESTYLE CAB' (XT) - 07/2020-11/2021 4X2 / 4X4 'DUAL CAB' (XT. XTR. GT) - 07/2020-11/2021 3000_{KG*}

3695_{KG*}



WHAT YOU GET:

- EXTRA PAYLOAD UP TO 695KG
- UPGRADED SUSPENSION
- IMPROVED HANDLING & LOAD CARRYING

| VEHICLE SPECIFICATIONS | | | | |
|---------------------------|-------------------------------|-----------------|--|--|
| DESCRIPTION | ORIGINAL EQUIPMENT | TOUGH DOG | | |
| FRONT AXLE RATING | 1450KG | 1595KG | | |
| REAR AXLE RATING | 1910KG | 2100KG | | |
| GROSS VEHICLE MASS (GVM) | 3000KG - 3100KG | 3695KG | | |
| TOWING CAPACITY (BRAKED) | 3500KG | 3500KG | | |
| GROSS COMBINED MASS (GCM) | 5850KG - 6000KG | 5850KG - 6000KG | | |
| • Payload increa | se is based on model variant. | | | |

TOUGH DOG GVM UPGRADES CAN ONLY BE ORDERED THROUGH A TOUGH DOG APPROVED GVM DEALER

4X2 / 4X4 'SINGLE CAB' (XT) - 07/2020-11/2021

4X2 / 4X4 'FREESTYLE CAB' (XT) - 07/2020-11/2021

4X2 / 4X4 'DUAL CAB' (XT, XTR, GT) - 07/2020-11/2021

| DESCRIPTION | GVM UPGRADE | PART NO | RRP |
|--|-------------|-----------|-----|
| SINGLE/FREESTYLE CAB FRONT: NO ACCESSORIES REAR: 400KG MIN. LOAD | 3695KG | TDGVM-053 | |
| DUAL CAB FRONT: NO ACCESSORIES REAR: 300KG MIN. LOAD | 3695KG | TDGVM-053 | |



LOGIN INTO THE DEALER PORTAL TO START YOUR GVM ORDER!

WWW.TOUGHDOG.COM.AU/DEALER/PORTALHOME



MAZDA BT-50

4X2 / 4X4 'SINGLE CAB' (XT) - 11/2021 ON 4X2 / 4X4 'FREESTYLE CAB' (XT) - 11/2021 ON 4X2 / 4X4 'DUAL CAB' (XT. XTR. GT) - 11/2021 ON 3000_{KG*}

3695_{KG*}



WHAT YOU GET:

- EXTRA PAYLOAD UP TO 695KG
- UPGRADED SUSPENSION
- IMPROVED HANDLING & LOAD CARRYING

| VEHICLE SPECIFICATIONS | | | |
|---------------------------|--|--|--|
| DESCRIPTION | ORIGINAL EQUIPMENT | TOUGH DOG | |
| FRONT AXLE RATING | 1450KG | 1595KG | |
| REAR AXLE RATING | 1910KG | 2100KG | |
| GROSS VEHICLE MASS (GVM) | 3000KG - 3100KG | 3695KG | |
| TOWING CAPACITY (BRAKED) | 3500KG | 3500KG | |
| GROSS COMBINED MASS (GCM) | 5950KG - 4x4 3.0L 5500KG - 4x4 1.9L 5850KG - 4x2 3.0L 5500KG - 4x2 1.9L | 5950KG - 4X4 3.0L 5500KG - 4X4 1.9L 5850KG - 4X2 3.0L 5500KG - 4X2 1.9L | |

TOUGH DOG GVM UPGRADES CAN ONLY BE ORDERED THROUGH A TOUGH DOG APPROVED GVM DEALER

4X2 / 4X4 'SINGLE CAB' (XT) - 11/2021 ON

4X2 / 4X4 'FREESTYLE CAB' (XT) - 11/2021 ON

4X2 / 4X4 'DUAL CAB' (XT, XTR, GT) - 11/2021 ON

| DESCRIPTION | GVM UPGRADE | PART NO | RRP |
|--|-------------|-----------|-----|
| SINGLE/FREESTYLE CAB FRONT: NO ACCESSORIES REAR: 400KG MIN. LOAD | 3695KG | TDGVM-057 | |
| DUAL CAB FRONT: NO ACCESSORIES REAR: 300KG MIN. LOAD | 3695KG | TDGVM-057 | |



LOGIN INTO THE DEALER PORTAL TO START YOUR GVM ORDER!

WWW.TOUGHDOG.COM.AU/DEALER/PORTALHOME



MERCEDES-BENZ

12/2017-06/2020 EST. LIFT FRONT: 35MM | REAR: 35MM



FRONT FRONT SUSPENSION CHECK LIST You need to order the following items for the front end of your vehicle. 2 Ea Assembled struts OR Struts 2 Ea Coil Springs Pr Strut Top (Optional) Ea Upper Control Arms (Optional) 1 Pr

| CONTENT | DESCRIPTION | ΣTΥ | PART NO | RRP | | | |
|----------|--|------|------------------------------|-------|--|--|--|
| A | SSEMBLED STRU | TS | - FOAM CELL | | | | |
| Assemble | ed struts are made up of | :1 x | strut, 1 x coil 1 x strut to | pp | | | |
| * | No Accessories | 2 | MEC-003 | \$ Ea | | | |
| | With Steel Bar or Bar and Winch | 2 | MEC-004 | \$ Ea | | | |
| 3 | ASSEMBLED ST | RU | TS - 40MM ADJUS | TABLE | | | |
| \$ | Assembled struts are made up of: 1 x strut, 1 x coil 1 x strut top | | | | | | |
| J | No Accessories | 2 | MEC-001 | \$ Ea | | | |
| | With Steel Bar or Bar and Winch | 2 | MEC-002 | \$ Ea | | | |
| | STRUT - FO | ΑN | CELL | | | | |
| I | Up to 35mm Lift - Strut Only/ No Coil/ No Strut top | 2 | FC404925 | \$ Ea | | | |
| I | STRUT - | 40I | MM ADJUSTABLE | | | | |
| Ţ | Up to 35mm Lift - Strut Only/ No Coil/ No Strut top | 2 | BM404925 | \$ Ea | | | |

| REAR | | | | | | | |
|---|--------------------------------|---|----|--|--|--|--|
| REAR SUSPENSION CHECK LIST | | | | | | | |
| You need to order the following items for the rear end of your vehicle. | | | | | | | |
| ii 22 | Shock Absorber | 2 | Ea | | | | |
| | Coil Springs | 1 | Pr | | | | |
| ii ss | Panhard Rod (Optional) | 1 | Ea | | | | |
| | Coil Insert Airbags (Optional) | 1 | Kt | | | | |

| CONTENT | DESCRIPTION | QTY | PART NO | RRP |
|---------|-----------------|-----|-----------------|-------|
| F | FOAM CELL - SHC | Ck | ABSORBER | |
| Î | Up to 35mm Lift | 2 | FC41369 | \$ Ea |
| • | 40MM ADJUSTA | ٩BI | LE - SHOCK ABSC | RBER |
| 8 | Up to 35mm Lift | 2 | BM401369 | \$ Ea |

| | COIL SPI | RIN | IGS | |
|--------|----------------------------------|-----|---------|----------|
| MIAAAA | No Accessories | 1 | TDC1008 | \$ Pr |
| | With Steel Bar or Bar & Winch | 1 | TDC1009 | \$ Pr |

| COIL SPRINGS | | | | | |
|--------------|---------------------|---|-----------|----|----|
| | 0-300kg load | 1 | TDC774 | \$ | Pr |
| | CONSTANT 300kg load | 1 | TDC774H | \$ | Pr |
| 1 | CONSTANT 500kg load | | TDC774VHL | \$ | Pr |

| | PANHARI | R | ODS | |
|-----------------|------------------------|---|----------|----------|
| o o | Adjustable panhard rod | 1 | TDPR-300 | \$ Ea |



MERCEDES-BENZ

12/2017-06/2020 EST. LIFT FRONT: 35MM | REAR: 35MM





| REAR | | | | | | |
|---|---|-----|----------|-----|----|--|
| CONTENT | DESCRIPTION | QTY | PART NO | RRP | | |
| AIR ASSIST - COIL INSERT | | | | | | |
| | Coil insert bag kit - OE Height only | 1 | TDAA-016 | \$ | Kt | |
| | Coil insert bag kit - 35mm lift | 1 | TDAA-007 | \$ | Kt | |
| Note: Separate Air Assist components can be viewed on page 14. | | | | | | |

| UPPER CONTROL ARMS - REPLACEMENT COMPONENTS | | | | | | |
|---|---|---|----------|----|----|--|
| | Bush Kit to fit one UCA - for TDCA-007 | 1 | TDSK-011 | \$ | Ea | |
| | Ball joint kit to fit one UCA - for TDCA-007 | 1 | TDSK-012 | \$ | Ea | |

| AIR ASSIS | ST - COIL INSERT | WI | RELESS AIR SYS | ГЕМ | |
|-----------|--|----|----------------|-----|----|
| | Wireless Air System Suits Coil Insert Airbags | 1 | TDAS-002 | \$ | Kt |

| FRONT INDIVIDUAL COMPONENTS | | | | | |
|-----------------------------|-----------|---|----------|----|----|
| Tro | Strut Top | 2 | NIS-3030 | \$ | Ea |

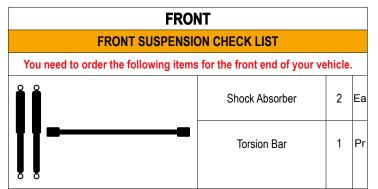
| FRONT REPLACEMENT BUSHES (QTY PER SHOCK) | | | | | |
|--|----------------------|---|------------|----|----|
| | Front bottom eyering | 1 | ADJ300/40A | \$ | Ea |

| REAR REPLACEMENT BUSHES (QTY PER SHOCK) | | | | | |
|---|---------------------|---|----------|----|----|
| | Rear top eyering | 1 | 404702 | \$ | Ea |
| | Rear bottom eyering | 1 | TW042-14 | \$ | Ea |

135







| REAR | | | | | | | |
|---|--------------------|---|----|--|--|--|--|
| REAR SUSPENSION CHECK LIST | | | | | | | |
| You need to order the following items for the rear end of your vehicle. | | | | | | | |
| | Shock Absorber | 2 | Ea | | | | |
| | Leaf Springs | 2 | Ea | | | | |
| | Urethane Bush kit | 1 | Kt | | | | |
| | U-Bolt kits | 2 | Kt | | | | |
| • • — ! ! | Anti Inversion kit | 1 | Ea | | | | |

| CONTENT | DESCRIPTION | QTY | PART NO | RRP | | | | | |
|----------|---|-----|----------|-------|--|--|--|--|--|
| F | FOAM CELL - SHOCK ABSORBER | | | | | | | | |
| | Up to 35mm Lift | 2 | FC42057B | \$ Ea | | | | | |
| Note: Fo | Note: FC42057B is to be fitted to all applications where a Foam Cell or Adjustable shock is fitted to the rear | | | | | | | | |

| CONTENT | DESCRIPTION | QTY | PART NO | RRP | | | | |
|-------------------------------|----------------------------|-----|----------------|-----|----|--|--|--|
| NITROGEN GAS - SHOCK ABSORBER | | | | | | | | |
| <u> </u> | Up to 35mm Lift | 2 | BD1382T | \$ | Ea | | | |
| | FOAM CELL - SHOCK ABSORBER | | | | | | | |
| | Up to 35mm Lift | 2 | FC41382 | \$ | Ea | | | |
| | 40MM ADJUSTA | BI | E - SHOCK ABSO | RBE | R | | | |
| | Up to 35mm Lift | 2 | BM401382 | \$ | Ea | | | |





REAR INDIVIDUAL COMPONENTS

TDUK-066/31

\$

Kt

Urethane shackle

bush kit

| | Note: Must be fi | tted | to all kits. | |
|-----------|-------------------------------|------|--------------|----------|
| | Anti inversion bracket kit | 1 | TDSK-023 | \$ Ea |
| \bigcap | U-bolt kit | 2 | TDUB-006 | \$ Kt |

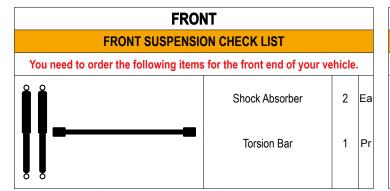
| FRONT REPLACEMENT BUSHES (QTY PER SHOCK) | | | | | | |
|--|----------------------|---|--------|----|----|--|
| | Front top pin | 2 | TW959 | \$ | Ea | |
| | Front bottom eyering | 1 | 412772 | \$ | Ea | |

| REAR REPLACEMENT BUSHES (QTY PER SHOCK) | | | | | | |
|---|------------------|---|--------|----|----|--|
| | Rear top eyering | 2 | 404702 | \$ | Ea | |



CHALLENGER PA II (COIL REAR) 06/2000-2007 LIFT FRONT: 35MM | REAR: 35MM





| REAR | | | | | | | |
|---------------------------------------|---|---|----|--|--|--|--|
| REAR SUSPENSIO | REAR SUSPENSION CHECK LIST | | | | | | |
| You need to order the following items | You need to order the following items for the rear end of your vehicle. | | | | | | |
| Ů Š | Shock Absorber | 2 | Ea | | | | |
| | Coil Springs | 1 | Pr | | | | |

| CONTENT | DESCRIPTION | QTY | PART NO | RRF |) | | | | |
|-------------|---|-----|----------|-----|----|--|--|--|--|
| F | FOAM CELL - SHOCK ABSORBER | | | | | | | | |
| | FC42057B | 2 | FC42057B | \$ | Ea | | | | |
| Note: Fo | Note: FC42057B is to be fitted to all applications where a Foam Cell or Adjustable shock is fitted to the rear | | | | | | | | |

| CONTENT | DESCRIPTION | QTY | PART NO | RRP | | | | | |
|---------|----------------------------------|-----|----------|-------|--|--|--|--|--|
| F | FOAM CELL - SHOCK ABSORBER | | | | | | | | |
| ٥ | Up to 35mm Lift | 2 | FC41439 | \$ Ea | | | | | |
| | 40MM ADJUSTABLE - SHOCK ABSORBER | | | | | | | | |
| 0 | Up to 35mm Lift | 2 | BM401439 | \$ Ea | | | | | |

| TORSION BAR | | | | | | |
|---|-----------------|---|-----------|----|----|--|
| | 27.5mm / 1307mm | 1 | 4WTB-0203 | \$ | Pr | |
| Note: Adjust torsion bars after fitting shocks - ensure an minimum of 60mm droop is maintained | | | | | | |

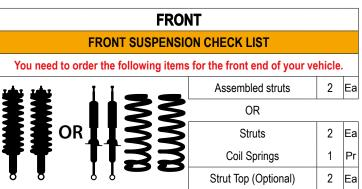
| COIL SPRINGS | | | | | |
|--------------|-----------------------------------|---|----------|----|----|
| MILLAAAA | 0-300kg load | 2 | TDC640 | \$ | Pr |
| | 0-300kg load CONSTANT 300kg load | 2 | TDC632SL | \$ | Pr |

| FRONT REPLACEMENT BUSHES (QTY PER SHOCK) | | | | | | |
|--|----------------------|---|--------|----|----|--|
| | Front top pin | 2 | TW959 | \$ | Ea | |
| | Front bottom eyering | 1 | 412772 | \$ | Ea | |

| REAR REPLACEMENT BUSHES (QTY PER SHOCK) | | | | | | |
|---|---------------------|---|----------|----|----|--|
| | Rear top eyering | 1 | 404702 | \$ | Ea | |
| | Rear bottom eyering | 1 | TW038-16 | \$ | Ea | |







| CONTENT | DESCRIPTION | QTY | PART NO | RRP | | | |
|----------|------------------------------------|------|------------------------------|---------|-----|--|--|
| A | SSEMBLED STRU | TS | - FOAM CELL | | | | |
| Assemble | ed struts are made up of | :1 x | strut, 1 x coil 1 x strut to | ор | | | |
| raka: | Up to Steel bar | 2 | MIT-060/03 | \$ | Ea | | |
| | With Steel Bar & Winch | 2 | MIT-060/04 | \$ | Ea | | |
| • | ASSEMBLED STRUTS - 40MM ADJUSTABLE | | | | | | |
| 3 | Assembled struts are m | nade | up of: 1 x strut, 1 x coil 1 | x strut | top | | |
| Ţ | Up to Steel bar | 2 | MIT-060/01 | \$ | Ea | | |
| | With Steel Bar & Winch | 2 | MIT-060/02 | \$ | Ea | | |

| STRUT - FOAM CELL | | | | | |
|-------------------|---|-------------|---------------|----|----|
| I | Up to 25mm Lift - Strut Only/ No Coil/ No Strut top | 2 | FC404800 | \$ | Ea |
| I | STRUT - | 40 I | MM ADJUSTABLE | | |
| | Up to 25mm Lift - Strut Only/ No Coil/ No Strut top | 2 | BM404800 | \$ | Ea |

| COIL SPRINGS | | | | | | |
|--------------|------------------|---|---------|----|----|--|
| MIAAAA | Up to bar | 1 | TDC670 | \$ | Pr | |
| | With Bar & Winch | 1 | TDC670H | \$ | Pr | |

| FRONT INDIVIDUAL COMPONENTS | | | | | | | |
|-----------------------------|-----------|---|----------|----|----|--|--|
| | Strut Top | 2 | MIT-4040 | \$ | Ea | | |

| FRONT REPLACEMENT BUSHES (QTY PER SHOCK) | | | | | | |
|--|----------------------|---|-----------|----|----|--|
| Ì | Front bottom eyering | 1 | ADJ300/50 | \$ | Ea | |

| REAR | | | | | | | |
|---------------------------------------|---|---|----|--|--|--|--|
| REAR SUSPENSIO | REAR SUSPENSION CHECK LIST | | | | | | |
| You need to order the following items | You need to order the following items for the rear end of your vehicle. | | | | | | |
| ii ss | Shock Absorber | 2 | Ea | | | | |
| | Coil Springs | 1 | Pr | | | | |

| CONTENT | DESCRIPTION | ۵Ţ | PART NO | RRP |
|---------|-----------------|-----|-----------------|-------|
| F | FOAM CELL - SHO | Ck | ABSORBER | |
| ů | Up to 25mm Lift | 2 | FC41440B | \$ Ea |
| | 40MM ADJUSTA | ABI | LE - SHOCK ABSC | RBER |
| 8 | Up to 25mm Lift | 2 | BM401440 | \$ Ea |

| COIL SPRINGS | | | | | |
|--|---------------------|---|----------|----|----|
| | 0-300kg load | 1 | TDC636L | \$ | Pr |
| | CONSTANT 300kg load | 1 | TDC636HL | \$ | Pr |
| Use of CONSTANT load springs without load will result in tailshaft vibration | | | | | |

| REAR REPLACEMENT BUSHES (QTY PER SHOCK) | | | | | | |
|---|---------------------|---|----------|----|----|--|
| | Rear top eyering | 1 | 404702 | \$ | Ea | |
| | Rear bottom eyering | 1 | TW038-16 | \$ | Ea | |



THIS PAGE IS INTENTIONALLY BLANK





| FRONT | | | | | | |
|---------|-------------|-----|---------|-----|--|--|
| CONTENT | DESCRIPTION | QTY | PART NO | RRP | | |

| REAR | | | | | |
|---------|----------------|------------|-----------------|-------|--|
| CONTENT | DESCRIPTION | QTY | PART NO | RRP | |
| NIT | ROGEN GAS - SH | 100 | CK ABSORBER | | |
| | OE Height | 2 | BD1382T | \$ Ea | |
| | 40mm Lift | 2 | BD1388T | \$ Ea | |
| | FOAM CEL | L - | SHOCK ABSORBE | ER | |
| | OE Height | 2 | FC41382 | \$ Ea | |
| I | 40mm Lift | 2 | FC41388 | \$ Ea | |
| | 40MM ADJUSTA | ABI | LE - SHOCK ABSO | RBER | |
| | OE Height | 2 | BM401382 | \$ Ea | |
| | 40mm Lift | 2 | BM401388 | \$ Ea | |

| TORSION BARS | | | | | | |
|--|----------------|---|-----------|----|----|--|
| | 26mm /1277.5mm | 1 | 4WTB-1726 | \$ | Pr | |
| Note: Adjust torsion bars after fitting shocks - ensure an minimum of 60mm droop is maintained | | | | | | |

| REAR INDIVIDUAL COMPONENTS | | | | | |
|----------------------------|------------------------------|---|-------------|----|----|
| | Urethane Shackle bush kit | 1 | TDUK-021/35 | \$ | Kt |
| \cap | U-Bolt kit | 2 | TDUB-006 | \$ | Kt |

| REAR REPLACEMENT BUSHES (QTY PER SHOCK) | | | | | | |
|---|-----------------------------|---|--------|----|----|--|
| | Fit top & bottom eyering | 2 | 404702 | \$ | Ea | |



MITSUBISH L300 4WD SC, SD, SE, SF, SG, SH 05/1983-1994 EST. LIFT FRONT: 40MM | REAR: 40MM



| FRONT | | | | | | | |
|---------|-------------------------|-------|---------------------|----------|----|--|--|
| CONTENT | DESCRIPTION | QTY | PART NO | RF | RP | | |
| NIT | ROGEN GAS - S | HOO | CK ABSORBER | 1 | | | |
| | Up to 40mm lift | 2 | BD2058T | \$ | Ea | | |
| ۵ | FOAM CEL | L - : | SHOCK ABSORB | ER | | | |
| 8 | Up to 40mm lift | 2 | FC42058B | \$ | Ea | | |
| N | ote: BD2058T can be fit | ted t | o all applications. | , | | | |

| REAR | | | | | | |
|---------|--------------------------------|-------|----------------|-------|--|--|
| CONTENT | DESCRIPTION | QTY | PART NO | RRP | | |
| NIT | TROGEN GAS - SI | 100 | CK ABSORBER | | | |
| | OE Height - SC, SD, SE Only | 2 | BD1366T | | | |
| | 40mm Lift - SC, SD, SE Only | 2 | BD1382T | ¢ | | |
| | OE height - SF, SG, SH Only | 2 | BD1386T | \$ Ea | | |
| | 40mm Lift - SF, SG, SH Only | 2 | BD1400T | | | |
| | | | | | | |
| | FOAM CEL | L - : | SHOCK ABSORBI | ĒR | | |
| Ě | OE Height - SC, SD, SE Only | 2 | FC41366 | | | |
| | 40mm Lift - SC, SD, SE Only | 2 | FC41382 | \$ Ea | | |
| I | OE height - SF, SG, SH Only | 2 | FC41386 | ф са | | |
| 8 | 40mm Lift - SF, SG, SH Only | 2 | FC41400 | | | |
| | | | | | | |
| | 40MM ADJUSTA | ABL | E - SHOCK ABSO | RBER | | |
| | OE Height - SC, SD, SE Only | 2 | BM401366 | | | |
| | 40mm Lift - SC, SD, SE Only | 2 | BM401382 | | | |
| | OE height - SF, SG, SH Only | 2 | BM401386 | \$ Ea | | |
| | 40mm Lift - SF, SG, SH Only | 2 | BM401400 | | | |

| TORSION BARS | | | | | | | |
|--------------|--|---|-----------|----|----|--|--|
| | 26mm / 1277.5mm - SC, SD, SE | 1 | 4WTB-1726 | \$ | Pr | | |
| - en | Note: Adjust torsion bars after fitting shocks - ensure an minimum of 60mm droop is maintained | | | | | | |

| REAR INDIVIDUAL COMPONENTS | | | | | | |
|----------------------------|------------------------------|---|----------|----|----|--|
| | Urethane shackle bush kit | 1 | TDUK-005 | \$ | Kt | |
| \bigcap | U-bolt kit | 2 | TDUB-006 | \$ | Kt | |

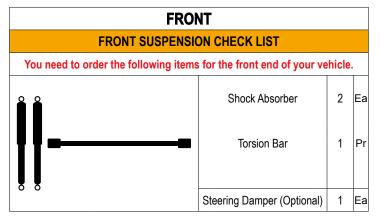
| REAR REPLACEMENT BUSHES (QTY PER SHOCK) | | | | | | | |
|---|---------------|---|-------|----|----|--|--|
| | Front top pin | 2 | TW959 | \$ | Ea | | |

| REAR REPLACEMENT BUSHES (QTY PER SHOCK) | | | | | | |
|---|---|---|--------|----|----|--|
| | Fits top & bottom eyering #1366 & #1382 | 2 | 404702 | \$ | Ea | |
| | Fits top eyering #1386 & #1400 | 1 | 404702 | \$ | Ea | |
| | Fits bottom pin#1386 & #1400 | 2 | TW959 | \$ | Ea | |



VITSUBISH PAJERO/MONTERO LEAF REAR NA-NG & NH 05/1983-1994 & 05/1991-06/1993 EST LIFT FRONT: 40MM | REAR: 40MM





| REAR SUSPENSION CHECK LIST | | | | | | | |
|---|---|---|--|--|--|--|--|
| You need to order the following items for the rear end of your vehicle. | | | | | | | |
| Shock Absorber | 2 | Ea | | | | | |
| Leaf Spring | 2 | Ea | | | | | |
| Urethane Shackle Bush kit | 1 | Kt | | | | | |
| U-Bolt kits | 2 | Kt | | | | | |
| Greaseable Shackle kit | 1 | Kt | | | | | |
| Greaseable Pin kit | 1 | Kt | | | | | |
| | Shock Absorber Leaf Spring Urethane Shackle Bush kit U-Bolt kits Greaseable Shackle kit | Shock Absorber 2 Leaf Spring 2 Urethane Shackle Bush kit 1 U-Bolt kits 2 Greaseable Shackle kit 1 | | | | | |

| CONTENT | DESCRIPTION | QTY | PART NO | RRF | • | | | |
|----------|--|-----|----------|-----|----|--|--|--|
| F | FOAM CELL - SHOCK ABSORBER | | | | | | | |
| Î | 40mm lift NA-NG Only | 2 | FC42058B | \$ | Ea | | | |
| | 40mm lift NH Only | 2 | FC42057B | \$ | Ea | | | |
| Note: FO | Note: FC42057B & FC42058B can be fitted to all applications. | | | | | | | |

| CONTENT | DESCRIPTION | QTY | PART NO | RRP | | | | |
|---------|----------------------------|-----|-----------------|-------|--|--|--|--|
| F | FOAM CELL - SHOCK ABSORBER | | | | | | | |
| Î | Up to 40mm lift | 2 | FC41382 | \$ Ea | | | | |
| | 40MM ADJUSTA | ABI | LE - SHOCK ABSO | RBER | | | | |
| 8 | Up to 40mm lift | 2 | BM401382 | \$ Ea | | | | |

| TORSION BAR | | | | | | |
|---|-----------------|---|-----------|----|----|--|
| | 26mm / 1277.5mm | 1 | 4WTB-1726 | \$ | Pr | |
| Note: Adjust torsion bars after fitting shocks - ensure an minimum of 60mm droop is maintained | | | | | | |

| LEAF SPRINGS | | | | | | |
|--------------|---------------------|---|--------|----|----|--|
| مر به | 0-300kg load | 2 | FS021 | \$ | Ea | |
| | CONSTANT 300kg load | 2 | FS021H | \$ | Ea | |

| STEERING DAMPERS | | | | | |
|-------------------------|--|---|------------|----|----|
| ○ ──₩₩₩₩ ;± | Return to Center - Mounts present in vehicle | 1 | SS5013-P/S | \$ | Ea |
| ○ ──₩₩₩₩ ;±; | Return to Center - Mounts not present in vehicle | 1 | SS5016-P/S | \$ | Ea |

| REAR INDIVIDUAL COMPONENTS | | | | | | |
|----------------------------|------------------------------|---|----------|----|----|--|
| | Urethane Shackle bush kit | 1 | TDUK-005 | \$ | Kt | |
| \cap | U-Bolt kit | 2 | TDUB-006 | \$ | Kt | |
| | Greaseable Pin kit | 1 | TDGP-004 | \$ | Kt | |
| | Greaseable Shackle kit | 1 | TDGS-900 | \$ | Kt | |

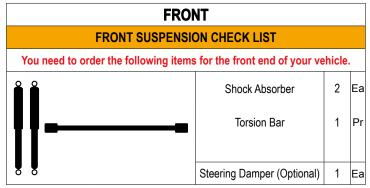
| FRONT REPLACEMENT BUSHES (QTY PER SHOCK) | | | | | | |
|--|---|---|--------|----|----|--|
| | Fits top pin | 2 | TW959 | \$ | Ea | |
| | Fits bottom eyering (Only for FC42057B) | 1 | 412772 | \$ | Ea | |

| REAR REPLACEMENT BUSHES (QTY PER SHOCK) | | | | | | |
|---|------------------------------|---|--------|----|----|--|
| | Fits top & bottom eyering | 2 | 404702 | \$ | Ea | |



MITSUBISHI PAJERO/MONTERO COIL REAR NF-NG & NH-NL 08/1988-1991 & 05/1991-2002 EST. LIFT FRONT: 40MM | REAR: 40MM





| REAR | | | | | | | |
|---|----------------|---|----|--|--|--|--|
| REAR SUSPENSION CHECK LIST | | | | | | | |
| You need to order the following items for the rear end of your vehicle. | | | | | | | |
| ŮŮ₹₹ | Shock Absorber | 2 | Ea | | | | |
| | Coil Springs | 1 | Pr | | | | |

| CONTENT | DESCRIPTION | QTY | PART NO | RRP | | | |
|----------------------------|---|--------------|--|-------|--|--|--|
| FOAM CELL - SHOCK ABSORBER | | | | | | | |
| ů | 40mm lift NF-NG Only | 2 | FC42058B | \$ Ea | | | |
| | 40mm lift NH-NL Only | 2 | FC42057B | \$ Ea | | | |
| Note: FC4 where | 42057B & FC42058B are a Foam Cell or Adjustabl | to b e sh | e fitted to all application ock is fitted to the rear. | ns | | | |

| CONTENT | DESCRIPTION | QTY | PART NO | RRP | | |
|---------|---------------------------------|-----|----------------|-------|--|--|
| F | FOAM CELL - SHOCK ABSORBER | | | | | |
| | Up to 40mm lift (NF-NG Only) | 2 | FC41439 | | | |
| | OE Height (NH-NL Only) | 2 | FC41170B | \$ Ea | | |
| | Up to 40mm lift (NH-NL Only) | 2 | FC41178B | | | |
| 1 | 40MM ADJUSTA | ABL | E - SHOCK ABSO | RBER | | |
| 8 | Up to 40mm lift (NF-NG Only) | 2 | BM401439 | | | |
| | OE Height (NH-NL Only) | 2 | BM401170 | \$ Ea | | |
| | Up to 40mm lift (NH-NL Only) | 2 | BM401178 | | | |

| TORSION BARS | | | | | |
|--|-------------------------------|---|-----------|----|----|
| | 26mm / 1277.5mm (91-05/96) | 1 | 4WTB-1726 | \$ | Pr |
| | 27.5mm / 1307mm (06-96-00) | 1 | 4WTB-0203 | \$ | Pr |
| Note: Adjust torsion bars after fitting shocks - ensure an minimum of 60mm droop is maintained | | | | | |

| COIL SPRINGS | | | | | |
|--------------|---------------------|---|----------|----|----|
| MIAAAA | 0-300kg load | 1 | TDC632SL | \$ | Pr |
| | CONSTANT 300kg load | 1 | TDC632L | \$ | Pr |

| STEERING DAMPERS | | | | | |
|------------------|--|---|------------|----|----|
| ∘ | Return to Center - Mounts present in vehicle | 1 | SS5013-P/S | \$ | Ea |
| | Return to Center - Mounts not present in vehicle | 1 | SS5016-P/S | \$ | Ea |

| FRONT REPLACEMENT BUSHES (QTY PER SHOCK) | | | | | | |
|--|---|---|--------|----|----|--|
| | Fits top pin | 2 | TW959 | \$ | Ea | |
| | Fits bottom eyering (Only for FC42057B) | 1 | 412772 | \$ | Ea | |

| REAR REPLACEMENT BUSHES (QTY PER SHOCK) | | | | | | |
|---|---------------------|---|----------|----|----|--|
| | Fits top pin | 2 | 402267 | \$ | Ea | |
| | Fits bottom eyering | 1 | TW038-16 | \$ | Ea | |





FRONT SUSPENSION CHECK LIST You need to order the following items for the front end of your vehicle. Assembled struts 2 Ea OR Struts 2 Ea Coil Springs 1 Pr Strut Top (Optional) 2 Ea

| <u> </u> | 8 8 | Strut Top (Optional) | | 2 | Ea | | | |
|------------------------------|---|----------------------|------------------------------|--------|-------|--|--|--|
| CONTENT | DESCRIPTION | QTY | PART NO | RRP | | | | |
| ASSEMBLED STRUTS - FOAM CELL | | | | | | | | |
| Assemble | ed struts are made up of | :1x | strut, 1 x coil 1 x strut to | р | | | | |
| | With Steel Bar - Petrol | 2 | MIT-050/04 | \$ | Ea | | | |
| | With Steel Bar - Diesel | 2 | MIT-050/05 | \$ | Ea | | | |
| | With Steel bar & Winch | 2 | MIT-050/06 | \$ | Ea | | | |
| | OE Height | 2 | MIT-050/07 | \$ | Ea | | | |
| # | ASSEMBLED STRUTS - 40MM ADJUSTABLE | | | | | | | |
| | Assembled struts are m | nade | up of: 1 x strut, 1 x coil 1 | x stru | t top | | | |
| • | With Steel Bar - Petrol | 2 | MIT-050/01 | \$ | Ea | | | |
| | With Steel Bar - Diesel | 2 | MIT-050/02 | \$ | Ea | | | |
| | With Steel bar & Winch | 2 | MIT-050/03 | \$ | Ea | | | |
| | STRUT - FO | ΑN | CELL | | | | | |
| Ī | Up to 40mm Lift - Strut Only/ No Coil/ No Strut top | 2 | FC404300 | \$ | Ea | | | |
| 1 | STRUT - | 40I | MM ADJUSTABLE | | | | | |
| | Up to 40mm Lift - Strut Only/ No Coil/ No Strut top | 2 | BM404300 | \$ | Ea | | | |

| COIL SPRINGS - LWB | | | | | | |
|--------------------|---------------------------|---|---------|----|----|--|
| | OE Height | 1 | TDC631 | \$ | Pr | |
| | With Steel bar - Petrol | 1 | TDC633 | \$ | Pr | |
| | With Steel bar - Diesel | 1 | TDC633L | \$ | Pr | |
| | With Steel Bar & Winch | 1 | TDC633H | \$ | Pr | |

| REAR | | | | | | | |
|---|--------------------------------|---|----|--|--|--|--|
| REAR SUSPENSION CHECK LIST | | | | | | | |
| You need to order the following items for the rear end of your vehicle. | | | | | | | |
| ii 33 | Shock Absorber | 2 | Ea | | | | |
| | Coil Springs | 1 | Pr | | | | |
| | Coil Insert Airbags (Optional) | 1 | Kt | | | | |

| CONTENT | DESCRIPTION | QTY | PART NO | RRP | | | |
|----------------------------|-----------------|-----|---------|-------|--|--|--|
| FOAM CELL - SHOCK ABSORBER | | | | | | | |
| | Up to 40mm Lift | 2 | FC41148 | \$ Ea | | | |

| | COIL SPRING | GS | - LWB | |
|--|------------------------------------|----|----------|----------|
| | 0-300kg load - OE Height | 1 | TDC635S | \$ Pr |
| | CONSTANT 300kg load - OE Height | 1 | TDC635 | \$ Pr |
| | 0-300kg load | 1 | TDC635 | \$ Pr |
| | CONSTANT 300kg load | 1 | TDC635H | \$ Pr |
| | CONSTANT 500kg load | 1 | TDC635HH | \$ Pr |







| REAR | | | | | | |
|--------------------|---------------------|-----|---------|-----|----|--|
| CONTENT | DESCRIPTION | QTY | PART NO | RRP | | |
| COIL SPRINGS - SWB | | | | | | |
| MIAAAA | 0-300kg load | 1 | TDC635S | \$ | Pr | |
| | CONSTANT 300kg load | 1 | TDC635 | \$ | Pr | |

| | AIR ASSIST - C | OI | L INSERT | |
|------------|--|-----|-----------------------|------|
| | Coil Insert bag - OEM Height | 1 | TDAA-012 | \$ K |
| | Coil Insert bag - 40mm lift | 1 | TDAA-006 | \$ K |
| Note: Sepa | arate Air Assist compone | nts | can be viewed on page | 14. |
| AIR ASSIS | ST - COIL INSERT | WI | RELESS AIR SYST | ГЕМ |
| | Wireless Air System Suits Coil Insert Airbags | 1 | TDAS-002 | \$ K |

| FRONT INDIVIDUAL COMPONENTS | | | | | | |
|-----------------------------|-----------|---|----------|----|----|--|
| II. 0 | Strut Top | 2 | MIT-4038 | \$ | Ea | |

| FRONT REPLACEMENT BUSHES (QTY PER SHOCK) | | | | | |
|--|----------------------|---|------------|----|----|
| Ì | Front bottom eyering | 1 | ADJ300/40A | \$ | Ea |

| REAR REPLACEMENT BUSHES (QTY PER SHOCK) | | | | | | |
|---|---------------------|---|------------|----|----|--|
| | Fits top pin | 2 | TW959 | \$ | Ea | |
| | Fits bottom eyering | 1 | 4W-BS101CH | \$ | Ea | |





FRONT FRONT SUSPENSION CHECK LIST You need to order the following items for the front end of your vehicle. Assembled struts 2 Ea OR Struts 2 Ea Coil Springs 1 Pr Strut Top (Optional) 2 Ea Upper Control Arms (Optional) 1 Pr

| | | Up | per Control Arms (Option | al) | 1 Pr | | | |
|------------------------------|--|------|-----------------------------|-----|------|--|--|--|
| CONTENT | DESCRIPTION | QTY | PART NO | R | RRP | | | |
| ASSEMBLED STRUTS - FOAM CELL | | | | | | | | |
| Assemble | ed struts are made up of | :1 x | strut, 1 x coil 1 x strut t | ор | | | | |
| | With No Bar / Alloy Bar | 2 | MIT-061/05 | \$ | Ea | | | |
| | With Steel Bar | 2 | MIT-061/06 | \$ | Ea | | | |
| * | With Steel Bar & Winch | 2 | MIT-061/07 | \$ | Ea | | | |
| 3 | ASSEMBLED STRUTS - 40MM ADJUSTABLE | | | | | | | |
| * | Assembled struts are made up of: 1 x strut, 1 x coil 1 x strut top | | | | | | | |
| 8 | With No Bar / Alloy Bar | 2 | MIT-061/01 | \$ | Ea | | | |
| | With Steel Bar | 2 | MIT-061/02 | \$ | Ea | | | |
| | With Steel Bar & Winch | 2 | MIT-061/03 | \$ | Ea | | | |
| | STRUT - FO | ΑM | CELL | | | | | |
| Ī | Up to 20mm Lift - Strut Only/ No Coil/ No Strut top | 2 | FC404800 | \$ | Ea | | | |
| I | STRUT - | 401 | MM ADJUSTABLE | | | | | |
| | Up to 20mm Lift - Strut Only/ No Coil/ No Strut top | 2 | BM404800 | \$ | Ea | | | |

| REAR | | | | | | | | |
|---------------------------------------|---|---|----|--|--|--|--|--|
| REAR SUSPENSION | REAR SUSPENSION CHECK LIST | | | | | | | |
| You need to order the following items | You need to order the following items for the rear end of your vehicle. | | | | | | | |
| حج اْ اْ | Shock Absorber | 2 | Ea | | | | | |
| | Coil Springs | 1 | Pr | | | | | |
| ដែន | Coil Insert Airbags (Optional) | 1 | Kt | | | | | |

| CONTENT | DESCRIPTION | QTY | PART NO | RRP |
|---------|-----------------|-----|----------------|-------|
| F | FOAM CELL - SHO | CK | ABSORBER | |
| ů | Up to 20mm Lift | 2 | FC41440B | \$ Ea |
| | 40MM ADJUSTA | ABL | E - SHOCK ABSO | RBER |
| | Up to 20mm Lift | 2 | BM401440 | \$ Ea |

| | COIL SP | RIN | IGS | |
|----------------------|----------------------------|-----|----------|----------|
| A 1 1 1 1 1 1 | With No Bar / Alloy Bar | 1 | TDC681 | \$ Pr |
| | With Steel Bar | 1 | TDC681L | \$ Pr |
| | With Steel Bar & Winch | 1 | TDC681HL | \$ Pr |

| COIL SPRINGS | | | | | |
|---|---------------------|---|----------|----|----|
| | 0-300kg load | 1 | TDC638L | \$ | Pr |
| | CONSTANT 300kg load | 1 | TDC638HL | \$ | Pr |
| Use of Constant Load spring without load will result in tailshaft vibration | | | | | |



MITSUBISHI PAJERO SPORT QE, QF 2015 ON EST. LIFT FRONT: 20MM | REAR: 20MM



| FRONT | | | | | | |
|--------------------|--------------------|-----|----------|-----|----|--|
| CONTENT | DESCRIPTION | QTY | PART NO | RRP | | |
| UPPER CONTROL ARMS | | | | | | |
| UU | Upper Control Arms | 1 | TDCA-006 | \$ | Pr | |

Fitment of Tough Dog Upper Control arms to vehicles that have lifts fitted greater than 50mm may suffer from premature ball joint failure due to droop lengths. The use of strut spacers may also affect the performance and longevity of the UCA ball joint due to the limitations of the spherical bearing housing being breached or bound at full suspension droop. There will be no warranty either expressed or implied if the vehicle is used out of legal driving conditions that will include, but is not limited to, jumping of the vehicle.

| REAR | | | | | | | |
|---|---------------------------------|-----|----------|----|----|--|--|
| CONTENT | DESCRIPTION | QTY | PART NO | R | RP | | |
| | AIR ASSIST - COIL INSERT | | | | | | |
| | Coil Insert bag - OEM height | 1 | TDAA-015 | \$ | Kt | | |
| | Coil Insert bag - 20mm lift | 1 | TDAA-001 | \$ | Kt | | |
| Note: Separate Air Assist components can be viewed on page 14. | | | | | | | |

| UPPER CONTROL ARMS - REPLACEMENT COMPONENTS | | | | | | | |
|---|--|---|----------|----|----|--|--|
| | Bush Kit to fit one UCA - for TDCA-006 | 1 | TDSK-009 | \$ | Ea | | |
| | Ball joint kit to fit one UCA - for TDCA-006 | 1 | TDSK-010 | \$ | Ea | | |
| | | | | | | | |
| F | FRONT INDIVIDUAL COMPONENTS | | | | | | |
| Æ 0 | Strut Top | 2 | MIT-4040 | \$ | Ea | | |

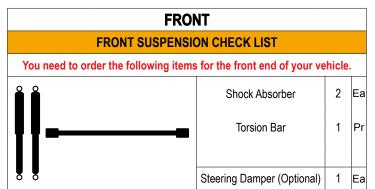
| AIR ASSIST - COIL INSERT WIRELESS AIR SYSTEM | | | | | | |
|--|--|---|----------|----|----|--|
| | Wireless Air System Suits Coil Insert Airbags | 1 | TDAS-002 | \$ | Kt | |

| FRONT REPLACEMENT BUSHES (QTY PER SHOCK) | | | | | | |
|--|----------------------|---|-----------|----|----|--|
| | Front bottom eyering | 1 | ADJ300/50 | \$ | Ea | |

| REAR REPLACEMENT BUSHES (QTY PER SHOCK) | | | | | | | |
|---|---------------------|---|----------|----|----|--|--|
| | Fits top eyering | 1 | 404702 | \$ | Ea | | |
| | Fits bottom eyering | 1 | TW038-16 | \$ | Ea | | |







| CONTENT | DESCRIPTION | ΩTY | PART NO | RRP | | | |
|---------|-------------------------------|-----|----------|-------|--|--|--|
| NIT | NITROGEN GAS - SHOCK ABSORBER | | | | | | |
| 8 | All models Up to MK | 2 | BD2058T | \$ Ea | | | |
| - | 40mm Lift MK Only | 2 | BD2057T | \$ Ea | | | |
| | FOAM CELL - SHOCK ABSORBER | | | | | | |
| 8 | Up to 40mm Lift - MK Only | 2 | FC42057B | \$ Ea | | | |

| TORSION BARS | | | | | | |
|--------------|---|---|-----------|----|----|--|
| - | 26mm / 1277.5mm | 1 | 4WTB-1726 | \$ | Pr | |
| | 26mm / 1370mm | 1 | 4WTB-1736 | \$ | Pr | |
| - en | Note: Adjust torsion bars after fitting shocks - ensure an minimum of 60mm droop is maintained | | | | | |

| REAR | | | | | | | | |
|---|----------------------------|---|----|--|--|--|--|--|
| REAR SUSPENSIO | REAR SUSPENSION CHECK LIST | | | | | | | |
| You need to order the following items for the rear end of your vehicle. | | | | | | | | |
| | Shock Absorber | 2 | Ea | | | | | |
| | Leaf Springs | 1 | Ea | | | | | |
| | Leaf Spring Fitment Kit | 1 | Kt | | | | | |
| | Anti Inversion Kit | 1 | Ea | | | | | |
| 8 8 ! ! | | | | | | | | |

| CONTENT | DESCRIPTION | QTY | PART NO | RRP | | | |
|-------------------------------|--------------|-----|----------------|------|---|--|--|
| NITROGEN GAS - SHOCK ABSORBER | | | | | | | |
| | 40mm Lift | 2 | BD1388T | \$ E | а | | |
| FOAM CELL - SHOCK ABSORBE | | | | | | | |
| | 40mm Lift | 2 | FC41388 | \$ E | а | | |
| | 40MM ADJUSTA | BI | E - SHOCK ABSO | RBER | | | |
| | 40mm Lift | 2 | BM401388 | \$ E | а | | |

| LEAF SPRINGS | | | | | | |
|---|---------------------|---|-----------|----|--|--|
| | 0-300kg load | 2 | FS021 \$ | Ea | | |
| | CONSTANT 300kg load | 2 | FS021H \$ | Ea | | |
| Some Special Edition models are equipped with Heavy Duty leaf packs | | | | | | |

| LEAF SPRING FITMENT KIT - FITS ALL KITS | | | | | | | | |
|---|------------------------------|--|-----------|-------------|-------|--|--|--|
| | Urethane Shackle Bush Kit | | | TDUK-021/31 | | | | |
| \cap | U-Bolt Kit | | TDE1/ 040 | TDUB-006 | \$ Kt | | | |
| # 1 | Greasable Shackle Kit | | TDFK-016 | TDGS-900 | \$ Kt | | | |
| | Anti Inversion Kit | | | TDSK-023 | | | | |

| REAR INDIVIDUAL COMPONENTS | | | | | | |
|--|------------------------------|---|-------------|----|----|--|
| | Urethane Shackle Bush Kit | 1 | TDUK-021/31 | \$ | Kt | |
| \bigcap | U-Bolt Kit | 2 | TDUB-006 | \$ | Kt | |
| | Greasable Shackle Kit | 1 | TDGS-900 | \$ | Kt | |
| | Anti Inversion Kit | 1 | TDSK-023 | \$ | Ea | |
| Note: Must be fitted to all kits. | | | | | | |

| FRONT REPLACEMENT BUSHES (QTY PER SHOCK) | | | | | | |
|--|------------------------------|---|--------|----|----|--|
| | Fits top pin | 2 | TW959 | \$ | Ea | |
| | Fits bottom eyering #2057 | 1 | 412772 | \$ | Ea | |

| REAR REPLACEMENT BUSHES (QTY PER SHOCK) | | | | | | |
|---|------------------------------|---|--------|----|----|--|
| | Fits top & bottom eyering | 2 | 404702 | \$ | Ea | |



THIS PAGE IS INTENTIONALLY BLANK



MITSUBISHI
TRITON
ML-MN
07/2006-2015
EST. LIFT FRONT: 25MM | REAR: 25MM



FRONT FRONT SUSPENSION CHECK LIST You need to order the following items for the front end of your vehicle. Ea Assembled struts OR Struts 2 Ea Coil Springs 1 Pr Strut Top (Optional) Ea Upper Control Arms (Optional) Pr 1

| 1 | | | | | | | |
|---|----------------------------|---|----|--|--|--|--|
| REAR SUSPENSIO | REAR SUSPENSION CHECK LIST | | | | | | |
| You need to order the following items for the rear end of your vehicle. | | | | | | | |
| | Shock Absorber | 2 | Ea | | | | |
| | Leaf Spring | 2 | Ea | | | | |
| | Leaf Spring Fitment Kit | 1 | Kt | | | | |
| | Bellows Airbags (Optional) | 1 | Kt | | | | |
| | | | | | | | |

REAR

| CONTENT | DESCRIPTION | QTY | PART NO | R | RP | |
|-------------------|---|-------|------------------------------|----------|--------|--|
| A | SSEMBLED STRU | TS | - FOAM CELL | | | |
| Assemble | ed struts are made up of | : 1 x | strut, 1 x coil 1 x strut to | ор | | |
| | Petrol / Diesel / Bar | 2 | MIT-060/03 | \$ | Ea | |
| | Petrol / Diesel / Bar / Winch | 2 | MIT-060/04 | \$ | Ea | |
| | OE Height | 2 | MIT-060/06 | \$ | Ea | |
| 3 | ASSEMBLED ST | RU | TS - 40MM ADJUS | STAE | BLE | |
| | Assembled struts are m | ade | up of: 1 x strut, 1 x coil 1 | . x strı | ut top | |
| | Petrol / Diesel / Bar | 2 | MIT-060/01 | \$ | Ea | |
| | Petrol / Diesel / Bar / Winch | 2 | MIT-060/02 | \$ | Ea | |
| STRUT - FOAM CELL | | | | | | |
| Ī | Up to 25mm Lift - Strut Only/ No Coil/ No Strut top | 2 | FC404800 | \$ | Ea | |
| I | STRUT - | 40I | MM ADJUSTABLE | | | |
| | Up to 25mm Lift - Strut Only/ No Coil/ No Strut top | 2 | BM404800 | \$ | Ea | |

| CONTENT | DESCRIPTION | QTY | PART NO | RRP |
|---------|-----------------|-----|----------------|-------|
| ПИ | ROGEN GAS - SH | 100 | CK ABSORBER | |
| | Up to 25mm Lift | 2 | BD1383T | \$ Ea |
| | FOAM CELI | L - | SHOCK ABSORBE | ₽R |
| | Up to 25mm Lift | 2 | FC41383 | \$ Ea |
| | 40MM ADJUSTA | BI | E - SHOCK ABSO | RBER |
| | Up to 25mm Lift | 2 | BM401383 | \$ Ea |

| COIL SPRINGS | | | | | | |
|--------------|----------------------------------|---|---------|----|----|--|
| | Petrol / Diesel / Bar | 1 | TDC670 | \$ | Pr | |
| | Petrol / Diesel / Bar / Winch | 1 | TDC670H | \$ | Pr | |
| | OE Height | 1 | TDC670S | \$ | Pr | |

| LEAF SPI | RIN | IGS | |
|---------------------|-----|---------|----------|
| 0-300kg load | 2 | FS122C | \$ Ea |
| CONSTANT 300kg load | 2 | FS122L | \$ Ea |
| CONSTANT 500kg load | 2 | FS122LL | \$ Ea |

WARNING - REAR OVERHANG

Due to excessive overhang created by the design of the vehicle, vehicles carrying **greater than 600kg load constantly in the rear** should be fitted with a front spring one specification lighter than normal specification. This would guard against "See-Saw" effect at the rear of the vehicle. Failure to observe will result in the rear leaf spring riding lower than the desired height and cause potential front shock damage.



MITSUBISHI TRITON ML-MN 07/2006-2015 EST. LIFT FRONT: 25MM | REAR: 25MM



| | FRO | TNC | | |
|---------|-------------|-----|---------|-----|
| CONTENT | DESCRIPTION | QTY | PART NO | RRP |

| REAR | | | | | | | |
|---------|---|-----|----------|-------------|----|-----|--|
| CONTENT | DESCRIPTION | QTY | PAR | T NO | | RRP | |
| LEAF | LEAF SPRING FITMENT KIT - FITS ALL KITS | | | | | | |
| | Urethane Shackle Bush Kit | | | TDUK-021/31 | | | |
| \cap | U-Bolt Kit | 1 | TDFK-017 | TDUB-036 | \$ | Kt | |
| 43 day | Greasable Shackle Kit | | | TDGS-900 | | | |

| UPPER CONTROL ARMS | | | | | | |
|--------------------|--------------------|---|----------|----|----|--|
| UU | Upper Control Arms | 1 | TDCA-006 | \$ | Pr | |

Fitment of Tough Dog Upper Control arms to vehicles that have lifts fitted greater than 50mm may suffer from premature ball joint failure due to droop lengths. The use of strut spacers may also affect the performance and longevity of the UCA ball joint due to the limitations of the spherical bearing housing being breached or bound at full suspension droop. There will be no warranty either expressed or implied if the vehicle is used out of legal driving conditions that will include, but is not limited to, jumping of the vehicle.

| Bellows Bag Kit | AIR ASSIST - BELLOWS | | | | | | |
|----------------------------------|----------------------|--------------------------------|---|----------|----|----|--|
| Bellows Bag Kit 1 TDAA-105 \$ Kt | 22 | Bellows Bag Kit - OE Height | 1 | TDAA-134 | \$ | Kt | |
| | | Bellows Bag Kit - 25mm Lift | 1 | TDAA-105 | \$ | Kt | |

Note: Separate Air Assist components can be viewed on page 14.

| UPPER CONTROL ARMS - REPLACEMENT COMPONENTS | | | | | | | |
|---|---|---|----------|----|----|--|--|
| | Bush Kit to fit one UCA - for TDCA-006 | 1 | TDSK-009 | \$ | Ea | | |
| | Ball joint kit to fit one | 1 | TDSK-010 | ¢ | Fa | | |

| | UCA - for TDCA-006 | 1 | TDSK-010 | \$ Ea |
|---|--------------------|---|-----------|----------|
| | | | | |
| F | RONT INDIVIDUAL | C | OMPONENTS | |

| AIR ASSIST - BELLOWS WIRELESS AIR SYSTEM | | | | | | |
|--|--|---|----------|----|----|--|
| | Wireless Air System Suits Bellows Airbags | 1 | TDAS-001 | \$ | Kt | |

| FRONT INDIVIDUAL COMPONENTS | | | | | |
|-----------------------------|-----------|---|----------|----|----|
| 1 10 | Strut Top | 2 | MIT-4040 | \$ | Ea |

| REAR INDIVIDUAL COMPONENTS | | | | | | | |
|----------------------------|--|---|-------------|----|----|--|--|
| | Urethane Shackle Bush Kit - OE Springs Only | 1 | TDUK-021/41 | \$ | Kt | | |
| | Urethane Shackle Bush Kit - Tough Dog Springs Only | 1 | TDUK-021/31 | \$ | Kt | | |
| \cap | U-Bolt Kit | 2 | TDUB-036 | \$ | Kt | | |
| | Greasable Shackle Kit | 1 | TDGS-900 | \$ | Kt | | |

| FRONT REPLACEMENT BUSHES (QTY PER SHOCK) | | | | | | |
|--|---------------------|---|-----------|----|----|--|
| | Fits bottom eyering | 1 | ADJ300/50 | \$ | Ea | |

| REAR REPLACEMENT BUSHES (QTY PER SHOCK) | | | | | | |
|---|--------------------------------|---|----------|----|----|--|
| | Fits top & bottom eyering (FC) | 2 | 404702 | \$ | Ea | |
| | Fits top eyering (BM) | 1 | TW038-16 | \$ | Ea | |
| | Fits bottom eyering (BM) | 1 | 404702 | \$ | Ea | |



MITSUBISHI TRITON MQ 01/2016-2018 EST. LIFT FRONT: 20MM | REAR: 20MM



FRONT FRONT SUSPENSION CHECK LIST You need to order the following items for the front end of your vehicle. Ea Assembled struts OR 2 Struts Ea Coil Springs 1 Pr Strut Top (Optional) Ea Upper Control Arms (Optional) Pr 1

| REA | REAR | | | | | | |
|---------------------------------------|---|---|----|--|--|--|--|
| REAR SUSPENSIO | N CHECK LIST | | | | | | |
| You need to order the following items | You need to order the following items for the rear end of your vehicle. | | | | | | |
| | Shock Absorber | 2 | Ea | | | | |
| | Leaf Spring | 2 | Ea | | | | |
| | Leaf Spring Fitment Kit | 1 | Kt | | | | |
| | Bellows Airbags (Optional) | 1 | Kt | | | | |
| | | | | | | | |
| | | | | | | | |

| CONTENT | DESCRIPTION | QTY | PART NO | | RP | | |
|--|--|-----|-----------------|------|-----|--|--|
| ASSEMBLED STRUTS - FOAM CELL | | | | | | | |
| Assembled struts are made up of: 1 x strut, 1 x coil 1 x strut top | | | | | | | |
| | Diesel - No Accessories | 2 | MIT-061/05 | \$ | Ea | | |
| | Diesel - With bar | 2 | MIT-061/06 | \$ | Ea | | |
| * | Diesel - With Bar & Winch | 2 | MIT-061/07 | \$ | Ea | | |
| | ASSEMBLED ST | RU | TS - 40MM ADJUS | STAI | BLE | | |
| - | Assembled struts are made up of: 1 x strut, 1 x coil 1 x strut top | | | | | | |
| 8 | Diesel - No Accessories | 2 | MIT-061/01 | \$ | Ea | | |
| | Diesel - With bar | 2 | MIT-061/02 | \$ | Ea | | |
| | Diesel - With Bar & Winch | 2 | MIT-061/03 | \$ | Ea | | |
| | STRUT - FO | ΑN | CELL | | | | |
| Ī | Up to 20mm Lift - Strut Only/ No Coil/ No Strut top | 2 | FC404800 | \$ | Ea | | |
| I | STRUT - | 401 | MM ADJUSTABLE | | | | |
| | Up to 20mm Lift - Strut Only/ No Coil/ No Strut top | 2 | BM404800 | \$ | Ea | | |

| CONTENT | DESCRIPTION | PART NO | | RRP |
|---------|-----------------|---------|-----------------|-------|
| NIT | ROGEN GAS - SH | 100 | CK ABSORBER | |
| | Up to 20mm Lift | 2 | BD3012T | \$ Ea |
| | FOAM CEL | | SHOCK ABSORBI | ≣R |
| | Up to 20mm Lift | 2 | FC43012 | \$ Ea |
| | 40MM ADJUSTA | BI | LE - SHOCK ABSC | RBER |
| | Up to 20mm Lift | 2 | BM403012 | \$ Ea |

| | COIL SPF | RIN | IGS | |
|----------------------|--|-----|----------|----------|
| * • • • • • • | 20mm Lift No Accessories | 1 | TDC681 | \$ Pr |
| | 20mm lift Diesel with bar | 1 | TDC681L | \$ Pr |
| | 20mm lift - Diesel with Steel Bar & Winch | 1 | TDC681HL | \$ Pr |

| | | LEAF SP | SIN | IGS | |
|--|--------------|---------------------|--------|----------|----------|
| | 0-300kg load | 2 | FS123C | \$ Ea | |
| | | CONSTANT 300KG load | 2 | FS123L | \$ Ea |
| | | CONSTANT 500KG load | 2 | FS123LL | \$ Ea |

WARNING - REAR OVERHANG

Due to excessive overhang created by the design of the vehicle, vehicles carrying **greater than 600kg load constantly in the rear** should be fitted with a front spring one specification lighter than normal specification. This would guard against "See-Saw" effect at the rear of the vehicle. Failure to observe will result in the rear leaf spring riding lower than the desired height and cause potential front shock damage.



MITSUBISHI TRITON MQ 01/2016-2018 EST. LIFT FRONT: 20MM | REAR: 20MM



| | FRO | TNC | | |
|---------|-------------|-----|---------|-----|
| CONTENT | DESCRIPTION | ΩTY | PART NO | RRP |

| REAR | | | | | | | |
|-----------|-------------------------------------|-----|----------|----------|-------|--|--|
| CONTENT | DESCRIPTION | QTY | PAR' | T NO | RRP | | |
| LEAF | SPRING FITMENT | KI | T - FITS | ALL KITS | ; | | |
| | Urethane Shackle Bush Kit | | | TDUK-077 | | | |
| \bigcap | U-Bolt Kit | | | TDUB-016 | | | |
| 13 0 | Greasable Shackle Kit | 1 | TDFK-018 | TDGS-901 | \$ Kt | | |
| | Greaseable Pin kit | | | TDGP-668 | | | |
| — | Centre Bearing Strengthening kit | | | TDSP-008 | | | |

| UPPER CONTROL ARMS | | | | | | | |
|--------------------|--------------------|---|----------|----|----|--|--|
| こじ | Upper Control Arms | 1 | TDCA-006 | \$ | Pr | | |

Fitment of Tough Dog Upper Control arms to vehicles that have lifts fitted greater than 50mm may suffer from premature ball joint failure due to droop lengths. The use of strut spacers may also affect the performance and longevity of the UCA ball joint due to the limitations of the spherical bearing housing being breached or bound at full suspension droop. There will be no warranty either expressed or implied if the vehicle is used out of legal driving conditions that will include, but is not limited to, jumping of the vehicle.

| AIR ASSIST - BELLOWS | | | | | | | |
|--|--------------------------------|---|----------|----|----|--|--|
| | Bellows Bag Kit - OE Height | 1 | TDAA-119 | \$ | Kt | | |
| | Bellows Bag Kit - 20mm Lift | 1 | TDAA-106 | \$ | Kt | | |
| Note: Separate Air Assist components can be viewed on page 14. | | | | | | | |

| UPPER CONTROL ARMS - REPLACEMENT COMPONENTS | | | | | | | | |
|---|---|---|----------|----|----|--|--|--|
| | Bush Kit to fit one UCA - for TDCA-006 | 1 | TDSK-009 | \$ | Ea | | | |
| | Ball joint kit to fit one | 1 | TDSK-010 | \$ | Ea | | | |

| FRONT INDIVIDUAL COMPONENTS | | | | | | |
|-----------------------------|-----------|---|----------|----|----|--|
| | Strut Top | 2 | MIT-4040 | \$ | Ea | |

| AIR ASSIST - BELLOWS WIRELESS AIR SYSTEM | | | | | | | |
|--|--|---|----------|----|----|--|--|
| | Wireless Air System Suits Bellows Airbags | 1 | TDAS-001 | \$ | Kt | | |

| REAR INDIVIDUAL COMPONEN 15 | | | | | | | |
|-----------------------------|-------------------------------------|---|----------|----|----|--|--|
| | Urethane Shackle bush kit | 1 | TDUK-077 | \$ | Kt | | |
| \bigcap | U-Bolt kit | 2 | TDUB-016 | \$ | Kt | | |
| | Greaseable Shackle kit | 1 | TDGS-901 | \$ | Kt | | |
| | Greaseable Pin kit | 1 | TDGP-668 | \$ | Kt | | |
| ++ | Centre Bearing Strengthening kit | 1 | TDSP-008 | \$ | Ea | | |

| FRONT REPLACEMENT BUSHES (QTY PER SHOCK) | | | | | |
|--|---------------------|---|-----------|----|----|
| | Fits bottom eyering | 1 | ADJ300/50 | \$ | Ea |

| REAR REPLACEMENT BUSHES (QTY PER SHOCK) | | | | | | |
|---|---------------------|---|----------|----|----|--|
| | Fits top eyering | 1 | 404702 | \$ | Ea | |
| | Fits bottom eyering | 1 | TW038-16 | \$ | Ea | |

Note: Must be fitted to all Kits





FRONT FRONT SUSPENSION CHECK LIST You need to order the following items for the front end of your vehicle. Ea Assembled struts OR 2 Struts Ea Coil Springs 1 Pr Strut Top (Optional) 2 Ea Upper Control Arms (Optional) Pr 1

| REA | REAR | | | | | |
|---------------------------------------|---|---|----|--|--|--|
| REAR SUSPENSIO | N CHECK LIST | | | | | |
| You need to order the following items | You need to order the following items for the rear end of your vehicle. | | | | | |
| | Shock Absorber | 2 | Ea | | | |
| | Leaf Spring | 2 | Ea | | | |
| | Leaf Spring Fitment Kit | 1 | Kt | | | |
| | Bellows Airbags (Optional) | 1 | Kt | | | |
| ▎▕▋▋██░░░░░▀▀▀ | | | | | | |
| | | | | | | |

| CONTENT | DESCRIPTION | QTY | PART NO | l | RRP | | | |
|------------------------------|--|-------------|-----------------------------|-----|-----|--|--|--|
| ASSEMBLED STRUTS - FOAM CELL | | | | | | | | |
| Assemble | ed struts are made up of | :1x | strut, 1 x coil 1 x strut t | ор | | | | |
| | Diesel No Accessories | 2 | MIT-004 | \$ | Ea | | | |
| | Diesel - With Steel bar | 2 | MIT-005 | \$ | Ea | | | |
| | Diesel -With Bar & Winch | 2 | MIT-006 | \$ | Ea | | | |
| | ASSEMBLED ST | RU | TS - 40MM ADJU | STA | BLE | | | |
| # | Assembled struts are made up of: 1 x strut, 1 x coil 1 x strut top | | | | | | | |
| 8 | Diesel No Accessories | 2 | MIT-001 | \$ | Ea | | | |
| | Diesel - With Steel bar | 2 | MIT-002 | \$ | Ea | | | |
| | Diesel - With Bar & Winch | 2 | MIT-003 | \$ | Ea | | | |
| | STRUT - FO | ΑN | I CELL | | | | | |
| Ī | Up to 20mm Lift - Strut Only/ No Coil/ No Strut top | 2 | FC404800 | \$ | Ea | | | |
| I | STRUT - | 40 I | MM ADJUSTABLE | | | | | |
| Ţ | Up to 20mm Lift - Strut Only/ No Coil/ No Strut top | 2 | BM404800 | \$ | Ea | | | |

| CONTENT | DESCRIPTION | QΤΥ | PART NO | RRP |
|---------|-----------------|-----|-----------------|-------|
| NIT | ROGEN GAS - SH | Ю | CK ABSORBER | |
| | Up to 20mm Lift | 2 | BD3012T | \$ Ea |
| | FOAM CELI | | SHOCK ABSORBE | ER |
| | Up to 20mm Lift | 2 | FC43012 | \$ Ea |
| | 40MM ADJUSTA | BI | _E - SHOCK ABSO | RBER |
| | Up to 20mm Lift | 2 | BM403012 | \$ Ea |

| COIL SPRINGS | | | | | | |
|----------------------|--|---|---------|----|----|--|
| A • • • • • • | 20mm Lift No Accessories | 1 | TDC1029 | \$ | Pr | |
| | 20mm lift - Diesel with Steel bar | 1 | TDC1030 | \$ | Pr | |
| | 20mm lift - Diesel with Steel Bar & Winch | 1 | TDC1031 | \$ | Pr | |

| | LEAF SPI | RIN | IGS | |
|--|---------------------|-----|---------|----------|
| | 0-300kg load | 2 | FS123C | \$ Ea |
| | CONSTANT 300kg load | 2 | FS123L | \$ Ea |
| | CONSTANT 500kg load | 2 | FS123LL | \$ Ea |

WARNING - REAR OVERHANG

Due to excessive overhang created by the design of the vehicle, vehicles carrying **greater than 600kg load constantly in the rear** should be fitted with a front spring one specification lighter than normal specification. This would guard against "See-Saw" effect at the rear of the vehicle. Failure to observe will result in the rear leaf spring riding lower than the desired height and cause potential front shock damage.





| | FRO | TNC | | |
|---------|-------------|-----|---------|-----|
| CONTENT | DESCRIPTION | QTY | PART NO | RRP |

| | REA | R | | | |
|----------|-------------------------------------|-----|------------------|----------|-------|
| CONTENT | DESCRIPTION | QTY | PAR [*] | T NO | RRP |
| LEAF | SPRING FITMENT | K | T - FITS | ALL KITS | |
| | Urethane Shackle Bush Kit | | | TDUK-077 | |
| \cap | U-Bolt Kit | | | TDUB-016 | |
| 63 C3 | Greasable Shackle Kit | 1 | TDFK-018 | TDGS-901 | \$ Kt |
| | Greaseable Pin kit | | | TDGP-668 | |
| — | Centre Bearing Strengthening kit | | | TDSP-008 | |

| UPPER CONTROL ARMS | | | | | | |
|--------------------|--------------------|---|----------|----|----|--|
| UU | Upper Control Arms | 1 | TDCA-006 | \$ | Pr | |

Fitment of Tough Dog Upper Control arms to vehicles that have lifts fitted greater than 50mm may suffer from premature ball joint failure due to droop lengths. The use of strut spacers may also affect the performance and longevity of the UCA ball joint due to the limitations of the spherical bearing housing being breached or bound at full suspension droop. There will be no warranty either expressed or implied if the vehicle is used out of legal driving conditions that will include, but is not limited to, jumping of the vehicle.

| AIR ASSIST - BELLOWS | | | | | | | |
|--|--------------------------------|---|----------|----|----|--|--|
| 22 | Bellows Bag Kit - OE Height | 1 | TDAA-119 | \$ | Kt | | |
| | Bellows Bag Kit - 20mm Lift | 1 | TDAA-106 | \$ | Kt | | |
| Note: Separate Air Assist components can be viewed on page 14. | | | | | | | |

| UPPER CONTROL ARMS - REPLACEMENT COMPONENTS | | | | | | |
|--|---|----------|----|----|--|--|
| Bush Kit to fit one UCA - for TDCA-006 | 1 | TDSK-009 | \$ | Ea | | |
| Ball joint kit to fit one UCA - for TDCA-006 | 1 | TDSK-010 | \$ | Ea | | |

| FRONT INDIVIDUAL COMPONENTS | | | | | |
|-----------------------------|-----------|---|----------|----|----|
| ·E·O | Strut Top | 2 | MIT-4040 | \$ | Ea |

| AIR ASSIST - BELLOWS WIRELESS AIR SYSTEM | | | | | | | |
|--|--|---|----------|----|----|--|--|
| | Wireless Air System Suits Bellows Airbags | 1 | TDAS-001 | \$ | Kt | | |

| REAR INDIVIDUAL COMPONENTS | | | | | | |
|----------------------------|-------------------------------------|---|----------|----|----|--|
| | Urethane Shackle Bush Kit | 1 | TDUK-077 | \$ | Kt | |
| \bigcap | U-Bolt Kit | 2 | TDUB-016 | \$ | Kt | |
| | Greasable Shackle Kit | 1 | TDGS-901 | \$ | Kt | |
| | Greasable Pin Kit | 1 | TDGP-668 | \$ | Kt | |
| 1 | Centre Bearing Strengthening Kit | 1 | TDSP-008 | \$ | Ea | |

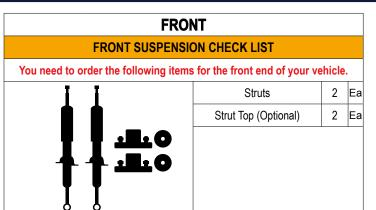
| FRONT REPLACEMENT BUSHES (QTY PER SHOCK) | | | | | |
|--|---------------------|---|-----------|----|----|
| | Fits bottom eyering | 1 | ADJ300/50 | \$ | Ea |

| REAR REPLACEMENT BUSHES (QTY PER SHOCK) | | | | | | | |
|---|---------------------|---|----------|----|----|--|--|
| | Fits top eyering | 1 | 404702 | \$ | Ea | | |
| | Fits bottom eyering | 1 | TW038-16 | \$ | Ea | | |

Note: Must be fitted to all Kits.







| CONTENT | DESCRIPTION | QTY | PART NO | RRP |
|---------|--|-----|---------------|-------|
| | STRUT - FO | ΑN | I CELL | |
| I | OEM Height - Strut Only/ No Coil/ No Strut top | 2 | FC404800 | \$ Ea |
| I | STRUT - | 401 | MM ADJUSTABLE | |
| | OEM Height - Strut Only/ No Coil/ No Strut top | 2 | BM404800 | \$ Ea |

Note: The 4X2 Tough Dog rear suspension upgrade allows a vehicle to maintain factory ride height while carrying heavy payloads for extended periods of time. The suspension upgrade is not designed to increase the vehicle's ride height like traditional Tough Dog suspension solutions.



| CONTENT | DESCRIPTION | QTY | PART NO | RRF | • | | |
|---------|-------------------------------|-----|----------------|------|----|--|--|
| NIT | NITROGEN GAS - SHOCK ABSORBER | | | | | | |
| ٥ | Standard Height | 2 | BD3012T | \$ | Ea | | |
| | FOAM CELL - SHOCK ABSORBER | | | | | | |
| | Standard Height | 2 | FC43012 | \$ | Ea | | |
| | 40MM ADJUSTA | BL | E - SHOCK ABSO | RBEF | ₹ | | |
| 8 | Standard Height | 2 | BM403012 | \$ | Ea | | |

| LEAF SPRINGS | | | | | | |
|--------------|---------------------|---|---------|----|----|--|
| | 0-300kg load | 2 | FS123C | \$ | Ea | |
| | CONSTANT 300kg load | 2 | FS123L | \$ | Ea | |
| | CONSTANT 500kg load | 2 | FS123LL | \$ | Ea | |

| LEAF SPRING FITMENT KIT - FITS ALL KITS | | | | | | | | |
|---|-------------------------------------|---|---|----------|----------|-------|--|--|
| | Urethane Shackle Bush Kit | | | TDUK-077 | | | | |
| \cap | U-Bolt Kit | 1 | | TDUB-016 | | | | |
| 18 C1 | Greasable Shackle Kit | | 1 | TDFK-018 | TDGS-901 | \$ Kt | | |
| | Greaseable Pin kit | | | | TDGP-668 | | | |
| | Centre Bearing Strengthening kit | | | TDSP-008 | | | | |

| FRONT INDIVIDUAL COMPONENTS | | | | | | |
|-----------------------------|-----------|---|----------|----|----|--|
| Æ 0 | Strut Top | 2 | MIT-4040 | \$ | Ea | |

| REAR INDIVIDUAL COMPONENTS | | | | | | | |
|-----------------------------------|-------------------------------------|---|----------|----|----|--|--|
| | Urethane Shackle Bush Kit | 1 | TDUK-077 | \$ | Kt | | |
| \bigcap | U-Bolt Kit | 2 | TDUB-016 | \$ | Kt | | |
| | Greasable Shackle Kit | 1 | TDGS-901 | \$ | Kt | | |
| | Greasable Pin Kit | 1 | TDGP-668 | \$ | Kt | | |
| 1 | Centre Bearing Strengthening Kit | 1 | TDSP-008 | \$ | Ea | | |
| Note: Must be fitted to all Kits. | | | | | | | |

| FRONT REPLACEMENT BUSHES (QTY PER SHOCK) | | | | | | |
|--|---------------------|---|-----------|----|----|--|
| | Fits bottom eyering | 1 | ADJ300/50 | \$ | Ea | |

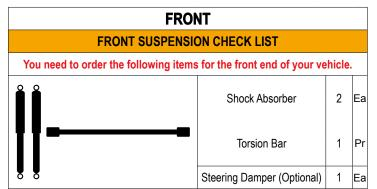
| REAR REPLACEMENT BUSHES (QTY PER SHOCK) | | | | | | |
|---|---------------------|---|----------|----|----|--|
| | Fits top eyering | 1 | 404702 | \$ | Ea | |
| | Fits bottom eyering | 1 | TW038-16 | \$ | Ea | |



THIS PAGE IS INTENTIONALLY BLANK

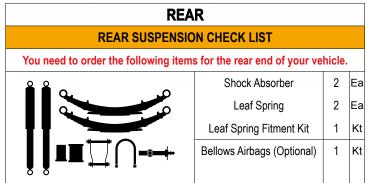






| CONTENT | DESCRIPTION | QTY | PART NO | RRP |
|---------|-----------------|-----|----------|-------|
| F | FOAM CELL - SHO | OCK | ABSORBER | |
| | 40mm Lift | 2 | FC42052B | \$ Ea |

| | TORSIO | N B | AR | | | |
|------|---|-----|-----------|----|----|--|
| | 26mm / 1203mm - 86-97 Only | 1 | 4WTB-1456 | \$ | Pr | |
| _ | 26mm / 890mm - 97 On | 1 | 4WTB-1446 | \$ | Pr | |
| - en | Note: Adjust torsion bars after fitting shocks - ensure an minimum of 60mm droop is maintained | | | | | |



| CONTENT | DESCRIPTION | QTY | PART NO | RRP | | | |
|-------------------------------|--------------|-----|----------------|-------|--|--|--|
| NITROGEN GAS - SHOCK ABSORBER | | | | | | | |
| | OE Height | 2 | BD1366T | \$ Ea | | | |
| | 40mm Lift | 2 | BD1382T | р са | | | |
| ľ | FOAM CELI | : | SHOCK ABSORBE | ER | | | |
| | OE Height | 2 | FC41366B | \$ Ea | | | |
| I | 40mm Lift | 2 | FC41382B | \$ Ea | | | |
| | 40MM ADJUSTA | \ΒL | E - SHOCK ABSO | RBER | | | |
| · · | OE Height | 2 | BM401366 | ę Го | | | |
| | 40mm Lift | 2 | BM401382 | \$ Ea | | | |

| LEAF SPI | RIN | IGS | |
|---------------------|-----|--------|----------|
| 0-300kg load | 2 | T63-LH | \$ Ea |
| 0-300kg load | 2 | T63-RH | \$ Ea |
| CONSTANT 300kg load | 2 | Т63Н | \$ Ea |

| LEAF SPRING FITMENT KIT | | | | | | | | |
|---|------------------------------|---|----------|----------|-------|--|--|--|
| | Urethane Shackle Bush Kit | | | TDUK-007 | | | | |
| \cap | U-Bolt Kit | | TDFK-019 | TDUB-012 | | | | |
| *************************************** | Greasable Shackle Kit | 1 | | TDGS-668 | \$ Kt | | | |
| | Greasable Pin Kit | | | TDGP-669 | | | | |

| STEERING DAMPERS | | | | | | | | | |
|------------------|----------------------------------|---|------------|----|----|--|--|--|--|
| - | HD Replacement damper - D21 Only | 1 | SD14035 | \$ | Ea | | | | |
| | HD Replacement damper - D22 | 1 | EXT5925 | \$ | Ea | | | | |
| <u>~</u> | Return to Center - D22 | 1 | SS5925-P/S | \$ | Ea | | | | |
| ○€ ■ | 9 Stage Adjustable - D22 | 1 | SV5925 | \$ | Ea | | | | |

| AIR ASSIST - BELLOWS | | | | | | | | |
|----------------------|---|-----|-----------------------|-----|----|--|--|--|
| 22 | Bellows Bag kit - OEM Height (D22 Only) | 1 | TDAA-124 | \$ | Kt | | | |
| | Bellows Bag kit - 40mm lift (D22 Only) | 1 | TDAA-107 | \$ | Kt | | | |
| Note: Sep | arate Air Assist compone | nts | can be viewed on page | 14. | | | | |
| AIR ASS | SIST - BELLOWS W | /IR | ELESS AIR SYST | EM | | | | |
| | Wireless Air System Suits Bellows Airbags | 1 | TDAS-001 | \$ | Kt | | | |







| REAR | | | | | | | | | |
|----------------------------|------------------------------|---|----------|----|----|--|--|--|--|
| CONTENT DESCRIPTION | | | | | | | | | |
| REAR INDIVIDUAL COMPONENTS | | | | | | | | | |
| | Urethane Shackle bush kit | 1 | TDUK-007 | \$ | Kt | | | | |
| \cap | U-Bolt kit | 2 | TDUB-012 | \$ | Kt | | | | |
| | Greaseable Shackle kit | 1 | TDGS-668 | \$ | Kt | | | | |
| ·····§ | Greaseable Pin kit | 1 | TDGP-669 | \$ | Kt | | | | |

| FRONT REPLACEMENT BUSHES (QTY PER SHOCK) | | | | | | | | |
|--|---------------------|---|--------|----|----|--|--|--|
| | Fits top pin | 2 | TW959 | \$ | Ea | | | |
| | Fits bottom eyering | 1 | 412773 | \$ | Ea | | | |

| REAR REPLACEMENT BUSHES (QTY PER SHOCK) | | | | | | | |
|---|------------------|---|--------|----|----|--|--|
| | Fits top eyering | 2 | 404702 | \$ | Ea | | |



FRONT FRONT SUSPENSION CHECK LIST You need to order the following items for the front end of your vehicle. Ea Assembled struts OR Struts 2 Ea Coil Springs Pr Strut Top (Optional) 2 Ea Pr Upper Control Arms (Optional) 1

| | | | \ 1 | | | | | |
|--|---|--|----------------|-----|------|--|--|--|
| CONTENT | DESCRIPTION | QTY | PART NO | | RRP | | | |
| А | SSEMBLED STRU | TS | - FOAM CELL | | | | | |
| Assembled struts are made up of: 1 x strut, 1 x coil 1 x strut top | | | | | | | | |
| ± | Petrol /Diesel / Bar | 2 | NIS-040/04 | \$ | Ea | | | |
| | Petrol / Diesel / Bar / Winch | 2 | NIS-040/05 | \$ | Ea | | | |
| • | ASSEMBLED ST | RU | TS - 40MM ADJU | ST/ | ABLE | | | |
| • | Assembled struts are m | Assembled struts are made up of: 1 x strut, 1 x coil 1 x strut top | | | | | | |
| 8 | Petrol /Diesel / Bar | 2 | NIS-040/01 | \$ | Ea | | | |
| | Petrol / Diesel / Bar / Winch | 2 | NIS-040/02 | \$ | Ea | | | |
| | STRUT - FO | ΑM | CELL | | | | | |
| İ | Up to 40mm Lift - Strut Only/ No Coil/ No Strut top | 2 | FC404700 | \$ | Ea | | | |
| I | STRUT - | 401 | MM ADJUSTABLE | | | | | |
| Ţ | Up to 40mm Lift - Strut Only/ No Coil/ No Strut top | 2 | BM404700 | \$ | Ea | | | |

| REAR | | | | | | | | |
|--------------------------------------|---------------------------------------|---|----|--|--|--|--|--|
| REAR SUSPENSION CHECK LIST | | | | | | | | |
| You need to order the following item | ems for the rear end of your vehicle. | | | | | | | |
| | Shock Absorber | 2 | Ea | | | | | |
| | Leaf Spring | 2 | Ea | | | | | |
| | Leaf Spring Fitment Kit | 1 | Kt | | | | | |
| | Bellows Airbags (Optional) | 1 | Kt | | | | | |
| | | | | | | | | |
| | | | | | | | | |

| CONTENT | DESCRIPTION | QTY | PART NO | RRP | | | | | |
|-------------------------------|----------------------------|-----|----------------|-------|--|--|--|--|--|
| NITROGEN GAS - SHOCK ABSORBER | | | | | | | | | |
| | Up to 40mm Lift | 2 | BD1368T | \$ Ea | | | | | |
| <u> </u> | FOAM CELL - SHOCK ABSORBER | | | | | | | | |
| | Up to 40mm Lift | 2 | FC41368 | \$ Ea | | | | | |
| 8 | 40MM ADJUSTA | BI | E - SHOCK ABSO | RBER | | | | | |
| | Up to 40mm Lift | 2 | BM401368 | \$ Ea | | | | | |

| COIL SPRINGS | | | | | | |
|--------------|--|---|---------|----|----|--|
| MIAAAA | 40mm Lift - Petrol / Diesel / Bar | 1 | TDC770 | \$ | Pr | |
| | 40mm lift - Petrol / Diesel / Bar / Winch | 1 | TDC770H | \$ | Pr | |

| LEAF SPRINGS | | | | | | | |
|--------------|---------------------|---|-------|----|----|--|--|
| | 0-300kg load | 2 | T85C | \$ | Ea | | |
| | CONSTANT 300kg load | 2 | T85L | \$ | Ea | | |
| | CONSTANT 500kg load | 2 | T85LL | \$ | Ea | | |

| LEAF SPRING FITMENT KIT | | | | | | | | | |
|---|------------------------------|---|----------|----------|------|------------|--|--|--|
| | Urethane Shackle Bush Kit | 1 | | TDUK-068 | | | | | |
| \cap | U-Bolt Kit | | TDFK-020 | TDUB-016 | Ф 1 | /1 | | | |
| # T T T T T T T T T T T T T T T T T T T | Greasable Shackle Kit | | 1DFK-020 | TDGS-667 | \$ K | ⟨ t | | | |
| | Greasable Pin Kit | | | TDGP-668 | | | | | |



| FRONT | | | | | | | | |
|-----------------------------------|--------------------|---|----------|----|----|--|--|--|
| CONTENT DESCRIPTION PART NO RRP | | | | | | | | |
| UPPER CONTROL ARMS | | | | | | | | |
| UU | Upper Control Arms | 1 | TDCA-007 | \$ | Pr | | | |

Fitment of Tough Dog Upper Control arms to vehicles that have lifts fitted greater than 50mm may suffer from premature ball joint failure due to droop lengths. The use of strut spacers may also affect the performance and longevity of the UCA ball joint due to the limitations of the spherical bearing housing being breached or bound at full suspension droop. There will be no warranty either expressed or implied if the vehicle is used out of legal driving conditions that will include, but is not limited to, jumping of the vehicle.

| REAR | | | | | | | |
|---|---------------------------------|-----|----------|----|----|--|--|
| CONTENT | DESCRIPTION | QTY | PART NO | R | RP | | |
| AIR ASSIST - BELLOWS | | | | | | | |
| 22 | Bellows bag kit - OEM Height | 1 | TDAA-120 | \$ | Kt | | |
| | Bellows bag kit - 40mm lift | 1 | TDAA-108 | \$ | Kt | | |
| Note: Separate Air Assist components can be viewed on page 14. | | | | | | | |

| UPPER CONTROL ARMS - REP | L/ | ACEMENT COMPO | NENT | S |
|--|----|---------------|------|----|
| Bush Kit to fit one UCA - for TDCA-007 | 1 | TDSK-011 | \$ | Ea |
| Ball joint kit to fit one UCA - for TDCA-007 | 1 | TDSK-012 | \$ | Ea |

| FRONT INDIVIDUAL COMPONENTS | | | | | | |
|-----------------------------|-----------|---|----------|----|----|--|
| -E-0 | Strut Top | 2 | NIS-3030 | \$ | Ea | |

| AIR ASSIST - BELLOWS WIRELESS AIR SYSTEM | | | | | | | | |
|--|--|---|----------|----|----|--|--|--|
| | Wireless Air System Suits Bellows Airbags | 1 | TDAS-001 | \$ | Kt | | | |

| REAR INDIVIDUAL COMPONENTS | | | | | | | |
|----------------------------|------------------------------|---|----------|----|----|--|--|
| | Urethane Shackle bush kit | 1 | TDUK-068 | \$ | Kt | | |
| \bigcap | U-Bolt kit | 2 | TDUB-016 | \$ | Kt | | |
| \Box | Greaseable Shackle kit | 1 | TDGS-667 | \$ | Kt | | |
| | Greaseable Pin kit | 1 | TDGP-668 | \$ | Kt | | |

| FRONT REPLACEMENT BUSHES (QTY PER SHOCK) | | | | | | | | |
|--|---------------------|---|------------|----|----|--|--|--|
| Î | Fits bottom eyering | 1 | ADJ300/40A | \$ | Ea | | | |

| REAR REPLACEMENT BUSHES (QTY PER SHOCK) | | | | | | | |
|---|---------------------|---|----------|----|----|--|--|
| | Fits top eyering | 1 | 404702 | \$ | Ea | | |
| | Fits bottom eyering | 1 | TW042-14 | \$ | Ea | | |





FRONT FRONT SUSPENSION CHECK LIST You need to order the following items for the front end of your vehicle. Assembled struts Ea OR 2 Struts Ea Coil Springs Pr Strut Top (Optional) 2 Ea Upper Control Arms (Optional) 1 Pr

| CONTENT | DESCRIPTION | QTY | PART NO | RRF | P | | | |
|------------------------------|--|-------|------------------------------|-------|----|--|--|--|
| ASSEMBLED STRUTS - FOAM CELL | | | | | | | | |
| Assemble | ed struts are made up of | : 1 x | strut, 1 x coil 1 x strut to | р | | | | |
| | Petrol /Diesel / Bar | 2 | NIS-040/07 | \$ | Ea | | | |
| * | Petrol / Diesel / Bar / Winch | 2 | NIS-040/08 | \$ | Ea | | | |
| | ASSEMBLED ST | RU | TS - 40MM ADJUS | STABL | E | | | |
| \$ | Assembled struts are made up of: 1 x strut, 1 x coil 1 x strut top | | | | | | | |
| 8 | Petrol /Diesel / Bar | 2 | NIS-040/06 | \$ | Ea | | | |
| | Petrol / Diesel / Bar / Winch | 2 | NIS-040/03 | \$ | Ea | | | |
| | STRUT - FO | ΑN | CELL | | | | | |
| Ī | Up to 40mm Lift - Strut Only/ No Coil/ No Strut top | 2 | FC404700 | \$ | Ea | | | |
| 1 | STRUT - | 40I | MM ADJUSTABLE | | | | | |
| | Up to 40mm Lift - Strut Only/ No Coil/ No Strut top | 2 | BM404700 | \$ | Ea | | | |

| REA | REAR | | | | | | | |
|---|----------------------------|---|----|--|--|--|--|--|
| REAR SUSPENSION | N CHECK LIST | | | | | | | |
| You need to order the following items for the rear end of your vehicle. | | | | | | | | |
| | Shock Absorber | 2 | Ea | | | | | |
| | Leaf Spring | 2 | Ea | | | | | |
| 0 | Leaf Spring Fitment Kit | 1 | Kt | | | | | |
| | Bellows Airbags (Optional) | 1 | Kt | | | | | |
| | | | | | | | | |
| 0 0 | | | | | | | | |

| CONTENT | DESCRIPTION | QTY | PART NO | RRP |
|---------|-----------------|-----|----------------|-------|
| NIT | ROGEN GAS - SH | 100 | CK ABSORBER | |
| | Up to 40mm Lift | 2 | BD1368T | \$ Ea |
| | FOAM CELI | L - | SHOCK ABSORBE | ER |
| | Up to 40mm Lift | 2 | FC41368 | \$ Ea |
| 8 | 40MM ADJUSTA | ABI | E - SHOCK ABSO | RBER |
| | Up to 40mm Lift | 2 | BM401368 | \$ Ea |

| | COIL SPE | RIN | IGS | |
|--------------|--|-----|---------|----------|
| | 40mm Lift - Petrol / Diesel / Bar | 1 | TDC772 | \$ Pr |
| WVVVV | 40mm lift - Petrol / Diesel / Bar / Winch | 1 | TDC772H | \$ Pr |

| LEAF SPI | RIN | IGS | |
|---------------------|-----|-------|----------|
| 0-300kg load | 2 | T85C | \$ Ea |
| CONSTANT 300kg load | 2 | T85L | \$ Ea |
| CONSTANT 500kg load | 2 | T85LL | \$ Ea |

| LEAF SPRING FITMENT KIT | | | | | | | | |
|-------------------------|------------------------------|---|----------|----------|-------|--|--|--|
| | Urethane Shackle Bush Kit | | | TDUK-068 | | | | |
| \cap | U-Bolt Kit | | TDEK 000 | TDUB-016 | | | | |
| 49 | Greasable Shackle Kit | 1 | TDFK-020 | TDGS-667 | \$ Kt | | | |
| | Greasable Pin Kit | | | TDGP-668 | | | | |





| FRONT | | | | | | |
|--------------------|--------------------|-----|----------|----|-----|--|
| CONTENT | DESCRIPTION | QTY | PART NO | ١ | RRP | |
| UPPER CONTROL ARMS | | | | | | |
| UU | Upper Control Arms | 1 | TDCA-007 | \$ | Pr | |

Fitment of Tough Dog Upper Control arms to vehicles that have lifts fitted greater than 50mm may suffer from premature ball joint failure due to droop lengths. The use of strut spacers may also affect the performance and longevity of the UCA ball joint due to the limitations of the spherical bearing housing being breached or bound at full suspension droop. There will be no warranty either expressed or implied if the vehicle is used out of legal driving conditions that will include, but is not limited to, jumping of the vehicle.

| REAR | | | | | | |
|---|---------------------------------|-----|----------|----|----|--|
| CONTENT | DESCRIPTION | QTY | PART NO | RI | RP | |
| AIR ASSIST - BELLOWS | | | | | | |
| 22 | Bellows bag kit - OEM Height | 1 | TDAA-120 | \$ | Kt | |
| | Bellows bag kit - 40mm lift | 1 | TDAA-108 | \$ | Kt | |
| Note: Separate Air Assist components can be viewed on page 14. | | | | | | |

| UPPER CONTROL ARMS - REPLACEMENT COMPONENTS | | | | | |
|--|---|----------|----|----|--|
| Bush Kit to fit one UCA - for TDCA-007 | 1 | TDSK-011 | \$ | Ea | |
| Ball joint kit to fit one UCA - for TDCA-007 | 1 | TDSK-012 | \$ | Ea | |

| FRONT INDIVIDUAL COMPONENTS | | | | | | |
|-----------------------------|-----------|---|----------|----|----|--|
| -E •0 | Strut Top | 2 | NIS-3030 | \$ | Ea | |

| AIR ASSIST - BELLOWS WIRELESS AIR SYSTEM | | | | | |
|--|--|---|----------|----|----|
| | Wireless Air System Suits Bellows Airbags | 1 | TDAS-001 | \$ | Kt |

| | REAR INDIVIDUAL COMPONENTS | | | | | | |
|---|----------------------------|------------------------------|---|----------|----|----|--|
| | | Urethane shackle Bush kit | 1 | TDUK-068 | \$ | Kt | |
| | | U-bolt kit | 2 | TDUB-016 | \$ | Kt | |
| | | Greasable shackle kit | 1 | TDGS-667 | \$ | Kt | |
| 8 | - | Greasable pin kit | 1 | TDGP-668 | \$ | Kt | |

| FRONT REPLACEMENT BUSHES (QTY PER SHOCK) | | | | | |
|--|----------------------|---|------------|----|----|
| Ĩ | Front bottom eyering | 1 | ADJ300/40A | \$ | Ea |

| REAR REPLACEMENT BUSHES (QTY PER SHOCK) | | | | | | |
|---|---------------------|---|----------|----|----|--|
| | Rear top eyering | 1 | 404702 | \$ | Ea | |
| | Rear bottom eyering | 1 | TW042-14 | \$ | Ea | |





FRONT FRONT SUSPENSION CHECK LIST You need to order the following items for the front end of your vehicle. Ea Assembled struts OR 2 Struts Ea Coil Springs Pr Strut Top (Optional) Ea Upper Control Arms (Optional) 1 Pr

| CONTENT | DESCRIPTION | QTY | PART NO | RRP | | | | |
|------------------------------|--|-------|------------------------------|--------|--|--|--|--|
| ASSEMBLED STRUTS - FOAM CELL | | | | | | | | |
| Assemble | ed struts are made up of | : 1 x | strut, 1 x coil 1 x strut to | ор | | | | |
| | Petrol /Diesel / Bar | 2 | NIS-300/07 | \$ Ea | | | | |
| * | Petrol / Diesel / Bar / Winch | 2 | NIS-300/08 | \$ Ea | | | | |
| * | ASSEMBLED ST | RU | TS - 40MM ADJUS | STABLE | | | | |
| - \$ | Assembled struts are made up of: 1 x strut, 1 x coil 1 x strut top | | | | | | | |
| 8 | Petrol / Diesel / Bar | 2 | NIS-300/05 | \$ Ea | | | | |
| | Petrol / Diesel / Bar / Winch | 2 | NIS-300/06 | \$ Ea | | | | |
| | STRUT - FO | ΑN | CELL | | | | | |
| I | Up to 35mm Lift - Strut Only/ No Coil/ No Strut top | 2 | FC404710 | \$ Ea | | | | |
| I | STRUT - | 401 | MM ADJUSTABLE | | | | | |
| Ţ | Up to 35mm Lift - Strut Only/ No Coil/ No Strut top | 2 | BM404710 | \$ Ea | | | | |

| REAR | | | | | | | |
|---|--------------------------------|---|----|--|--|--|--|
| REAR SUSPENSION | REAR SUSPENSION CHECK LIST | | | | | | |
| You need to order the following items for the rear end of your vehicle. | | | | | | | |
| ii 22 | Shock Absorber | 2 | Ea | | | | |
| | Coil Springs | 1 | Pr | | | | |
| ii ss | Panhard Rods (Optional) | 1 | Ea | | | | |
| | Coil Insert Airbags (Optional) | 1 | Kt | | | | |

| CONTENT | DESCRIPTION | QTY | PART NO | RRP |
|---------|-----------------|-----|----------------|-------|
| F | OAM CELL - SHO | Ck | ABSORBER | |
| | Up to 35mm Lift | 2 | FC41369 | \$ Ea |
| | 40MM ADJUSTA | BI | E - SHOCK ABSO | RBER |
| 8 | Up to 35mm Lift | 2 | BM401369 | \$ Ea |

| COIL SPRINGS | | | | | |
|--------------|--|---|---------|----|----|
| MIAAAA | 35mm Lift - Petrol / Diesel / Bar | 1 | TDC773 | \$ | Pr |
| | 35mm Lift - Petrol / Diesel / Bar / Winch | 1 | TDC773H | \$ | Pr |

| COIL SPF | RIN | IGS | |
|---------------------|-----|-----------|----------|
| 0-300kg load | 1 | TDC774 | \$ Pr |
| CONSTANT 300kg load | 1 | TDC774H | \$ Pr |
| CONSTANT 500kg load | | TDC774VHL | \$ Pr |

| | PANHARD | R | ODS | |
|---|------------|---|----------|----------|
| · | Adjustable | 1 | TDPR-300 | \$ Ea |



NISSAN NAVARA NP300 - COIL REAR 07/2015 - 11/2020



TDAS-002

\$

Κt

EST. LIFT FRONT: 35MM | REAR: 35MM

| FRONT | | | | | | |
|---------|--------------------|-----|----------|----|-----|--|
| CONTENT | DESCRIPTION | QTY | PART NO | R | RRP | |
| | UPPER CONTROL ARMS | | | | | |
| UU | Upper Control Arms | 1 | TDCA-007 | \$ | Pr | |

Fitment of Tough Dog Upper Control arms to vehicles that have lifts fitted greater than 50mm may suffer from premature ball joint failure due to droop lengths. The use of strut spacers may also affect the performance and longevity of the UCA ball joint due to the limitations of the spherical bearing housing being breached or bound at full suspension droop. There will be no warranty either expressed or implied if the vehicle is used out of legal driving conditions that will include, but is not limited to, jumping of the vehicle.

| REAR | | | | | | |
|---|---------------------------------|-----|----------|----|----|--|
| CONTENT | DESCRIPTION | QTY | PART NO | R | RP | |
| | AIR ASSIST - COIL INSERT | | | | | |
| | Coil Insert bag - OEM Height | 1 | TDAA-016 | \$ | Kt | |
| | Coil insert Bag - 35mm lift | 1 | TDAA-007 | \$ | Kt | |
| Note: Separate Air Assist components can be viewed on page 14. | | | | | | |

AIR ASSIST - COIL INSERT WIRELESS AIR SYSTEM

Wireless Air System Suits Coil insert Airbags

| UPPER CONTROL ARMS - REPLACEMENT COMPONENTS | | | | | | |
|--|---|----------|----|----|--|--|
| Bush Kit to fit one UCA - for TDCA-007 | 1 | TDSK-011 | \$ | Ea | | |
| Ball joint kit to fit one UCA - for TDCA-007 | 1 | TDSK-012 | \$ | Ea | | |

| FRONT INDIVIDUAL COMPONENTS | | | | | |
|-----------------------------|-----------|---|----------|----|----|
| -1 | Strut Top | 2 | NIS-3030 | \$ | Ea |

| FRONT REPLACEMENT BUSHES (QTY PER SHOCK) | | | | | |
|--|---------------------|---|------------|----|----|
| | Fits bottom eyering | 1 | ADJ300/40A | \$ | Ea |

| REAR REPLACEMENT BUSHES (QTY PER SHOCK) | | | | | | |
|---|---------------------|---|----------|----|----|--|
| | Fits top eyering | 1 | TW038-16 | \$ | Ea | |
| | Fits bottom eyering | 1 | TW042-14 | \$ | Ea | |



NISSAN NAVARA NP300 - COIL REAR (S5) 11/2020 ON

NOT WARRIOR PRO 4X4



ST. LIFT FRONT: 20MM | REAR: 20MM

FRONT FRONT SUSPENSION CHECK LIST You need to order the following items for the front end of your vehicle. Assembled struts 2 Ea OR Struts 2 Ea Coil Springs 1 Pr Strut Top (Optional) 2 Ea Upper Control Arms (Optional) 1 Pr

| | | Up | per Control Arms (Optiona | al) 1 | Pr | | |
|----------|---|--|------------------------------|-------|----|--|--|
| CONTENT | DESCRIPTION | QTY | PART NO | RR | P | | |
| A | SSEMBLED STRU | TS | - FOAM CELL | | | | |
| Assemb | ed struts are made up of | : 1 x | strut, 1 x coil 1 x strut to | р | | | |
| | No Accessories | 2 | NIS-300/07 | \$ | Ea | | |
| * | Petrol / Diesel / Bar / Bar & Winch | 2 | NIS-300/08 | \$ | Ea | | |
| * | ASSEMBLED ST | RU | TS - 40MM ADJUS | STAB | LE | | |
| \$ | Assembled struts are m | Assembled struts are made up of: 1 x strut, 1 x coil 1 x strut top | | | | | |
| 8 | No Accessories | 2 | NIS-300/05 | \$ | Ea | | |
| | Petrol / Diesel / Bar / Bar & Winch | 2 | NIS-300/06 | \$ | Ea | | |
| | STRUT - FO | ΑN | CELL | | | | |
| I | Up to 20mm Lift - Strut Only/ No Coil/ No Strut top | 2 | FC404710 | \$ | Ea | | |
| I | STRUT - | STRUT - 40MM ADJUSTABLE | | | | | |

| REAR | | | | | | | |
|---|--------------------------------|---|----|--|--|--|--|
| REAR SUSPENSION | REAR SUSPENSION CHECK LIST | | | | | | |
| You need to order the following items for the rear end of your vehicle. | | | | | | | |
| حج اْ اْ | Shock Absorber | 2 | Ea | | | | |
| | Coil Springs | 1 | Pr | | | | |
| ii ss | Panhard Rods (Optional) | 1 | Ea | | | | |
| | Coil Insert Airbags (Optional) | 1 | Kt | | | | |

| CONTENT | DESCRIPTION | QTY | PART NO | RRP |
|---------|-----------------|-----|-----------------|-------|
| F | OAM CELL - SHO | Ck | ABSORBER | |
| | Up to 20mm Lift | 2 | FC41369 | \$ Ea |
| | 40MM ADJUSTA | BI | LE - SHOCK ABSO | RBER |
| 8 | Up to 20mm Lift | 2 | BM401369 | \$ Ea |

| | COIL SPF | RIN | IGS | |
|---------|---|-----|---------|----------|
| MILLAAA | 20mm Lift - Petrol / Diesel / No Accessories | 1 | TDC773 | \$ Pr |
| | 20mm lift - Petrol / Diesel / Bar / Bar & Winch | 1 | TDC773H | \$ Pr |

2

BM404710

Up to 20mm Lift - Strut Only/ No Coil/ No Strut top

| COIL SPRINGS | | | | | |
|--------------|---------------------|---|-----------|----|----|
| | 0-300kg load | 1 | TDC774H | \$ | Pr |
| CIYYW | CONSTANT 300kg load | 1 | TDC774VHL | \$ | Pr |
| | CONSTANT 500kg load | 1 | TDC1037 | \$ | Pr |

| | PANHARD | R | ODS | |
|-------------|------------|---|----------|----------|
| | Adjustable | 1 | TDPR-300 | \$ Ea |

Ea



NAVARA NP300 - COIL REAR (S5) NOT WARRIOR PRO 4X4 11/2020 ON

ST. LIFT FRONT: 20MM | REAR: 20MM



| FRONT | | | | | | |
|--------------------|--------------------|-----|----------|----|----|--|
| CONTENT | DESCRIPTION | QTY | PART NO | R | RP | |
| UPPER CONTROL ARMS | | | | | | |
| UU | Upper Control Arms | 1 | TDCA-007 | \$ | Pr | |

Fitment of Tough Dog Upper Control arms to vehicles that have lifts fitted greater than 50mm may suffer from premature ball joint failure due to droop lengths. The use of strut spacers may also affect the performance and longevity of the UCA ball joint due to the limitations of the spherical bearing housing being breached or bound at full suspension droop. There will be no warranty either expressed or implied if the vehicle is used out of legal driving conditions that will include, but is not limited to, jumping of the vehicle.

| REAR | | | | | | |
|---|---------------------------------|-----|----------|----|----|--|
| CONTENT | DESCRIPTION | QTY | PART NO | R | RP | |
| | AIR ASSIST - COIL INSERT | | | | | |
| | Coil Insert bag - OEM Height | 1 | TDAA-016 | \$ | Kt | |
| | Coil insert Bag - 35mm lift | 1 | TDAA-007 | \$ | Kt | |
| Note: Separate Air Assist components can be viewed on page 14. | | | | | | |

| ι | JPPER CONTROL ARMS - RE | PL/ | ACEMENT COMPO | NE | ENTS |
|---|--|-----|---------------|----|------|
| | Bush Kit to fit one UCA - for TDCA-007 | 1 | TDSK-011 | \$ | Ea |
| | Ball joint kit to fit one UCA - for TDCA-007 | 1 | TDSK-012 | \$ | Ea |

| FRONT INDIVIDUAL COMPONENTS | | | | | |
|-----------------------------|-----------|---|----------|----|----|
| 1 .0 | Strut Top | 2 | NIS-3030 | \$ | Ea |

| AIR ASSIST - COIL INSERT WIRELESS AIR SYSTEM | | | | | | |
|--|--|---|----------|----|----|--|
| | Wireless Air System Suits Coil insert Airbags | 1 | TDAS-002 | \$ | Kt | |

| REAR REPLACEMENT BUSHES (QTY PER SHOCK) | | | | | | |
|---|---------------------|---|----------|----|----|--|
| | Fits top eyering | 1 | TW038-16 | \$ | Ea | |
| | Fits bottom eyering | 1 | TW042-14 | \$ | Ea | |





FRONT FRONT SUSPENSION CHECK LIST You need to order the following items for the front end of your vehicle. Ea Assembled struts OR 2 Struts Ea Coil Springs 1 Pr Strut Top (Optional) 2 Ea Upper Control Arms (Optional) 1 Pr

| CONTENT | DESCRIPTION | QTY | PART NO | RRP | | |
|----------|--|------|------------------------------|-----|-----|--|
| A | SSEMBLED STRU | TS | - FOAM CELL | | | |
| Assemble | ed struts are made up of | :1 x | strut, 1 x coil 1 x strut to | ор | | |
| | Petrol /Diesel / Bar | 2 | NIS-300/07 | \$ | Ea | |
| * | Petrol / Diesel / Bar / Winch | 2 | NIS-300/08 | \$ | Ea | |
| • | ASSEMBLED ST | RU | TS - 40MM ADJUS | STA | BLE | |
| • | Assembled struts are made up of: 1 x strut, 1 x coil 1 x strut top | | | | | |
| 8 | Petrol /Diesel / Bar | 2 | NIS-300/05 | \$ | Ea | |
| | Petrol / Diesel / Bar / Winch | 2 | NIS-300/06 | \$ | Ea | |
| | STRUT - FO | ΑM | CELL | | | |
| Ī | Up to 35mm Lift - Strut Only/ No Coil/ No Strut top | 2 | FC404710 | \$ | Ea | |
| I | STRUT - | 401 | MM ADJUSTABLE | | | |
| Ţ | Up to 35mm Lift - Strut Only/ No Coil/ No Strut top | 2 | BM404710 | \$ | Ea | |

| REAR | | | | | | |
|---|----------------------------|---|----|--|--|--|
| REAR SUSPENSION | REAR SUSPENSION CHECK LIST | | | | | |
| You need to order the following items for the rear end of your vehicle. | | | | | | |
| | Shock Absorber | 2 | Ea | | | |
| | Leaf Spring | 2 | Ea | | | |
| | Leaf Spring Fitment Kit | 1 | Kt | | | |
| | Bellows Airbags (Optional) | 1 | Kt | | | |
| | | | | | | |
| 0 0 | | | | | | |

| CONTENT | DESCRIPTION | QTY | PART NO | RRP | | | |
|----------------------------|-----------------|-----|-----------------|-------|--|--|--|
| FOAM CELL - SHOCK ABSORBER | | | | | | | |
| | Up to 35mm Lift | 2 | FC43017 | \$ Ea | | | |
| | 40MM ADJUSTA | ۱BI | LE - SHOCK ABSO | RBER | | | |
| | Up to 35mm Lift | 2 | BM403017 | \$ Ea | | | |

| COIL SPRINGS | | | | | | |
|--------------|---|---|---------|----|----|--|
| MILLAAA | 35mm Lift- Petrol / Diesel / Bar | 1 | TDC773 | \$ | Pr | |
| | 35mm lift- Petrol / Diesel / Bar / Winch | 1 | TDC773H | \$ | Pr | |

| LEAF SPI | RIN | IGS | |
|---------------------|-----|-------|----------|
| 0-300kg load | 2 | T86C | \$ Ea |
| CONSTANT 300kg load | 2 | T86L | \$ Ea |
| CONSTANT 500kg load | 2 | T86LL | \$ Ea |

| LEAF SPRING FITMENT KIT | | | | | | | | | |
|---|---------------------------|---|-----------|----------|-------|--|--|--|--|
| | Urethane Shackle bush kit | | | TDUK-079 | | | | | |
| \cap | U-Bolt kit | | TDE1/ 004 | TDUB-005 | | | | | |
| *************************************** | Greaseable Shackle kit | 1 | TDFK-021 | TDGS-669 | \$ Kt | | | | |
| <u>S</u> | Greaseable Pin kit | | | TDGP-668 | | | | | |





| FRONT | | | | | | | | |
|---------|--------------------|-----|----------|-------|--|--|--|--|
| CONTENT | DESCRIPTION | QTY | PART NO | RRP | | | | |
| | UPPER CONT | RC | LARMS | | | | | |
| UU | Upper Control Arms | 1 | TDCA-007 | \$ Pi | | | | |

Fitment of Tough Dog Upper Control arms to vehicles that have lifts fitted greater than 50mm may suffer from premature ball joint failure due to droop lengths. The use of strut spacers may also affect the performance and longevity of the UCA ball joint due to the limitations of the spherical bearing housing being breached or bound at full suspension droop. There will be no warranty either expressed or implied if the vehicle is used out of legal driving conditions that will include, but is not limited to, jumping of the vehicle.

| REAR | | | | | | | |
|------------|---|-----|----------|-------|--|--|--|
| CONTENT | DESCRIPTION | QTY | PART NO | RRP | | | |
| | AIR ASSIST - 0 | COI | L INSERT | | | | |
| | Bellows bag - 35mm lift | 1 | TDAA-109 | \$ Kt | | | |
| Note: Sepa | Note: Separate Air Assist components can be viewed on page 14. | | | | | | |

| I | UPPER CONTROL ARMS - REPLACEMENT COMPONENTS | | | | | | | |
|---|--|---|----------|----|----|--|--|--|
| | Bush Kit to fit one UCA - for TDCA-007 | 1 | TDSK-011 | \$ | Ea | | | |
| | Ball joint kit to fit one UCA - for TDCA-007 | 1 | TDSK-012 | \$ | Ea | | | |

| FRONT INDIVIDUAL COMPONENTS | | | | | |
|-----------------------------|-----------|---|----------|----|----|
| 1 | Strut Top | 2 | NIS-3030 | \$ | Ea |

| AIR ASS | AIR ASSIST - BELLOWS WIRELESS AIR SYSTEM | | | | | | | |
|---------|--|---|----------|----|----|--|--|--|
| | Wireless Air System Suits Bellows Airbags | 1 | TDAS-001 | \$ | Kt | | | |

| REAR INDIVIDUAL COMPONENTS | | | | | | | |
|--|------------------------------|---|----------|----|----|--|--|
| | Urethane Shackle bush kit | 1 | TDUK-079 | \$ | Kt | | |
| \cap | U-Bolt kit | 2 | TDUB-005 | \$ | Kt | | |
| | Greaseable Shackle kit | 1 | TDGS-669 | \$ | Kt | | |
| ************************************** | Greaseable Pin kit | 1 | TDGP-668 | \$ | Kt | | |

| FRONT REPLACEMENT BUSHES (QTY PER SHOCK) | | | | | | |
|--|----------------------|---|------------|----|----|--|
| Ī | Front bottom eyering | 1 | ADJ300/40A | \$ | Ea | |

| REAR REPLACEMENT BUSHES (QTY PER SHOCK) | | | | | | | |
|---|--------------------------|---|--------|----|----|--|--|
| | Rear top & bottomeyering | 2 | 404702 | \$ | Ea | | |





| FRONT | | | | | | | | |
|---------|---|-----|---------------|----|-----|--|--|--|
| CONTENT | DESCRIPTION | QTY | PART NO | | RRP | | | |
| | STRUT - FOAM CELL | | | | | | | |
| | OE Height - Strut Only/ No Coil/ No Strut top | 2 | FC404700 | \$ | Ea | | | |
| I | STRUT - | 401 | MM ADJUSTABLE | | | | | |
| | OE Height - Strut Only/ No Coil/ No Strut top | 2 | BM404700 | \$ | Ea | | | |

| REAR | | | | | | | | |
|---------|----------------------------|-----|-----------------|------|----|--|--|--|
| CONTENT | DESCRIPTION | QTY | PART NO | RRP | | | | |
| ı | FOAM CELL - SHOCK ABSORBER | | | | | | | |
| ٥ | OE Height | 2 | FC43017 | \$ E | Ea | | | |
| | 40MM ADJUST | ABI | LE - SHOCK ABSO | RBER | | | | |
| 8 | OE Height | 2 | BM403017 | \$ E | Ea | | | |

Note: The 4X2 Tough Dog rear suspension upgrade allows a vehicle to maintain factory ride height while carrying heavy payloads for extended periods of time. The suspension upgrade is not designed to increase the vehicle's ride height like traditional Tough Dog suspension solutions.

| LEAF SPRINGS | | | | | | |
|--------------|---------------------|---|-------|----|----|--|
| | 0-600kg load | 2 | T86C | \$ | Ea | |
| | CONSTANT 600kg load | 2 | T86L | \$ | Ea | |
| | CONSTANT 800kg load | 2 | T86LL | \$ | Ea | |

| LEAF SPRING FITMENT KIT | | | | | | | |
|-------------------------|---------------------------|---|-------------------|----------|------|--|--|
| | Urethane Shackle bush kit | | | TDUK-079 | | | |
| \cap | U-Bolt kit | 1 | 1 TDFK-021 | TDUB-005 | ¢ Kt | | |
| | Greasable Shackle kit | | | TDGS-669 | ψ Kt | | |
| | Greasable Pin kit | | | TDGP-668 | | | |

| FRONT INDIVIDUAL COMPONENTS | | | | | |
|-----------------------------|-----------|---|----------|----|----|
| 1 | Strut Top | 2 | NIS-3030 | \$ | Ea |

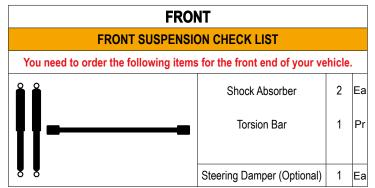
| REAR INDIVIDUAL COMPONENTS | | | | | | |
|----------------------------|------------------------------|---|----------|----|----|--|
| | Urethane Shackle bush kit | 1 | TDUK-079 | \$ | Kt | |
| | U-Bolt kit | 2 | TDUB-005 | \$ | Kt | |
| | Greasable Shackle kit | 1 | TDGS-669 | \$ | Kt | |
| | Greasable Pin kit | 1 | TDGP-668 | \$ | Kt | |



THIS PAGE IS INTENTIONALLY BLANK







| REAR | | | | | | | |
|---|----------------------------|---|----|--|--|--|--|
| REAR SUSPENSION | REAR SUSPENSION CHECK LIST | | | | | | |
| You need to order the following items for the rear end of your vehicle. | | | | | | | |
| ŮŮ₹₹ | Shock Absorber | 2 | Ea | | | | |
| | Coil Springs | 1 | Pr | | | | |

| CONTENT | DESCRIPTION | QTY | PART NO | RRP | | | |
|-------------------------------|-----------------|-----|---------------|-------|--|--|--|
| NITROGEN GAS - SHOCK ABSORBER | | | | | | | |
| | Up to 30mm Lift | 2 | BD2057T | \$ Ea | | | |
| | FOAM CELI | | SHOCK ABSORBE | R | | | |
| 8 | Up to 30mm Lift | 2 | FC42057B | \$ Ea | | | |

| CONTENT | DESCRIPTION | QΤΥ | PART NO | RRP | | | | |
|---------|----------------------------------|-------|---------------|-------|--|--|--|--|
| NIT | NITROGEN GAS - SHOCK ABSORBER | | | | | | | |
| | Up to 30mm Lift | 2 | BD1382T | \$ Ea | | | | |
| | FOAM CELI | L - : | SHOCK ABSORBE | ER | | | | |
| | Up to 30mm Lift | 2 | FC41382B | \$ Ea | | | | |
| | 40MM ADJUSTABLE - SHOCK ABSORBER | | | | | | | |
| 3 | Up to 30mm Lift | 2 | BM401382 | \$ Ea | | | | |

| TORSION BARS | | | | | | |
|--|---------------|---|-----------|----|----|--|
| - | 26mm / 1232mm | 1 | 4WTB-1458 | \$ | Pr | |
| Note: Adjust torsion bars after fitting shocks - ensure an minimum of 60mm droop is maintained | | | | | | |

| COIL SPRINGS | | | | | |
|--------------|---------------------|---|---------|----|----|
| MIAAAA | 0-300kg load | 2 | TDC739 | \$ | Pr |
| | CONSTANT 300kg load | 2 | TDC739H | \$ | Pr |

| STEERING DAMPERS | | | | | |
|------------------|--------------------|---|---------|----|----|
| | Replacement Damper | 1 | SD14035 | \$ | Ea |

| FRONT REPLACEMENT BUSHES (QTY PER SHOCK) | | | | | | |
|--|------------------------------|---|--------|----|----|--|
| | Fits top pin | 2 | TW959 | \$ | Ea | |
| | Fits bottom eyering #2057 | 1 | 412772 | \$ | Ea | |

| REAR REPLACEMENT BUSHES (QTY PER SHOCK) | | | | | | | |
|---|------------------------------|---|--------|----|----|--|--|
| | Fits top & bottom eyering | 2 | 404702 | \$ | Ea | | |



FRONT FRONT SUSPENSION CHECK LIST You need to order the following items for the front end of your vehicle. Shock Absorber 2 Ea Coil Springs 1 Pr

| REAR | | | | | | | | |
|---|----------------|---|----|--|--|--|--|--|
| REAR SUSPENSION CHECK LIST | | | | | | | | |
| You need to order the following items for the rear end of your vehicle. | | | | | | | | |
| Ů₹₹ | Shock Absorber | 2 | Ea | | | | | |
| | Coil Springs | 1 | Pr | | | | | |

| CONTENT | DESCRIPTION | QTY | PART NO | RRP |
|---------|--|-----|----------------|-------|
| | TWIN TUBE MCPHERSON STRUT | | | |
| | OEM Height - 11/1995-1999 - D/S only | 1 | BDS4002R (D/S) | \$ Ea |
| | OEM Height - 11/1995-1999 - P/S only | 1 | BDS4003L (P/S) | \$ Ea |
| 8 | 30mm Lift - Suits All Models | 2 | BDS4024 | \$ Ea |

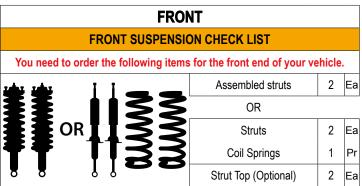
| CONTENT | DESCRIPTION | QT | PART NO | F | RRP |
|---------|-----------------------------------|-----|---------------|----|-----|
| NIT | ROGEN GAS - SH | 100 | CK ABSORBER | | |
| | OEM Height - 11/1995-1999 Only | 2 | BD3009T | \$ | Ea |
| | 30mm Lift - 11/1995-1999 Only | 2 | BD3010T | \$ | Ea |
| | 30mm Lift - 11/1999-2005 Only | 2 | BD3011T | \$ | Ea |
| | FOAM CELI | : | SHOCK ABSORBI | ΕR | |
| 8 | OEM Height - 11/1995-1999 Only | 2 | FC43009 | \$ | Ea |
| | 30mm Lift - 11/1995-1999 Only | 2 | FC43010 | \$ | Ea |
| | 30mm Lift - 11/1999-2005 Only | 2 | FC43011 | \$ | Ea |

| COIL SPF | RIN | IGS | |
|------------------------|-----|---------|----------|
| OE Height | 1 | TDC784S | \$ Pr |
| Suit Up to Bar | 1 | TDC784 | \$ Pr |
| Suit Up to Bar / Winch | 1 | TDC784H | \$ Pr |

| COIL SPF | RIN | IGS | |
|------------------------------|-----|---------|----------|
| OEM Height - 0-300kg load | 1 | TDC783S | \$ Pr |
| 0-300kg load | 1 | TDC783 | \$ Pr |
| CONSTANT 300kg load | 1 | TDC783H | \$ Pr |







| CONTENT | DESCRIPTION | ON E PART NO | | RRP | | | |
|------------------------------|--|--------------|------------------------------|-----|-----|--|--|
| ASSEMBLED STRUTS - FOAM CELL | | | | | | | |
| Assemble | ed struts are made up of | : 1 x | strut, 1 x coil 1 x strut to | р | | | |
| | Petrol /Diesel / Bar | 2 | NIS-040/04 | \$ | Ea | | |
| | Petrol / Diesel / Bar / Winch | 2 | NIS-040/05 | \$ | Ea | | |
| 3 | ASSEMBLED ST | RU | TS - 40MM ADJUS | STA | BLE | | |
| • | Assembled struts are made up of: 1 x strut, 1 x coil 1 x strut top | | | | | | |
| 8 | Petrol /Diesel / Bar | 2 | NIS-040/01 | \$ | Ea | | |
| | Petrol / Diesel / Bar / Winch | 2 | NIS-040/02 | \$ | Ea | | |
| | STRUT - FO | ΑM | CELL | | | | |
| I | Up to 40mm Lift - Strut Only/ No Coil/ No Strut top | 2 | FC404700 | \$ | Ea | | |
| 1 | STRUT - | 40I | MM ADJUSTABLE | | | | |
| | Up to 40mm Lift - Strut Only/ No Coil/ No Strut top | 2 | BM404700 | \$ | Ea | | |

| | COIL SPI | RIN | IGS | |
|--------|----------------------------------|-----|---------|----------|
| MILAAA | Petrol / Diesel / Bar | 2 | TDC770 | \$ Pr |
| | Petrol / Diesel / Bar / Winch | 2 | TDC770H | \$ Pr |

| REAR | | | | | | |
|---|--------------------------------|---|----|--|--|--|
| REAR SUSPENSION | REAR SUSPENSION CHECK LIST | | | | | |
| You need to order the following items for the rear end of your vehicle. | | | | | | |
| <u> </u> | Shock Absorber | 2 | Ea | | | |
| | Coil Springs | 1 | Pr | | | |
| | Coil Insert Airbags (Optional) | 1 | Kt | | | |

| CONTENT | DESCRIPTION | QTY | PART NO | RRP | | | | | |
|---------|----------------------------|-----|-----------------|-------|--|--|--|--|--|
| F | FOAM CELL - SHOCK ABSORBER | | | | | | | | |
| | Up to 40mm Lift | 2 | FC41347 | \$ Ea | | | | | |
| | 40MM ADJUSTA | ٩BI | LE - SHOCK ABSO | RBER | | | | | |
| 8 | Up to 40mm Lift | 2 | BM401347 | \$ Ea | | | | | |

| | COIL SPR | | | | | |
|---|---------------------|---|-----------|--|--|--|
| r | 0-300kg load | 1 | TDC771 | | | |
| r | CONSTANT 300kg load | 1 | TDC771H | | | |
| _ | CONSTANT 500kg load | | TDC771XHD | | | |

| AIR ASSIST - COIL INSERT | | | | | |
|---|--|-----|-------------------------|-------|--|
| | Coil Insert bag - OEM Height | 1 | TDAA-018 | \$ Kt | |
| | Coil Insert bag - 40mm lift | 1 | TDAA-002 | \$ Kt | |
| Note: Sepa | arate Air Assist compone | nts | can be viewed on page 1 | L4. | |
| AIR ASSIST - COIL INSERT WIRELESS AIR SYSTE | | | | EM | |
| | Wireless Air System Suits Coil Insert Airbags | 1 | TDAS-002 | \$ Kt | |

Pr Pr

| FRONT INDIVIDUAL COMPONENTS | | | | | | | | | |
|-----------------------------|-----------|---|----------|----|----|--|--|--|--|
| 1 | Strut Top | 2 | NIS-3030 | \$ | Ea | | | | |
| | | | • | | | | | | |

| FRONT RE | EPLACEMENT BU | SH | ES (QTY PER SHOCK | () |
|----------|----------------------|----|-------------------|------------|
| | Front bottom eyering | 1 | ADJ300/40A \$ | Ea |

| REAR RE | REAR REPLACEMENT BUSHES (QTY PER SHOCK) | | | | | | | | | |
|---------|---|---|------------|----|----|--|--|--|--|--|
| | Rear top & bottom eyering | 2 | 4W-BS101CH | \$ | Ea | | | | | |



FRONT FRONT SUSPENSION CHECK LIST You need to order the following items for the front end of your vehicle. Ea Assembled struts OR 2 Struts Ea Coil Springs Pr Strut Top (Optional) 2 Ea

| CONTENT | DESCRIPTION | | PART NO | RF | RP | | | | |
|------------------------------|--|-------|------------------------------|------|----|--|--|--|--|
| ASSEMBLED STRUTS - FOAM CELL | | | | | | | | | |
| Assemble | ed struts are made up of | : 1 x | strut, 1 x coil 1 x strut to | р | | | | | |
| | Petrol /Diesel / Bar | 2 | NIS-040/07 | \$ | Ea | | | | |
| * | Petrol / Diesel / Bar / Winch | 2 | NIS-040/08 | \$ | Ea | | | | |
| * | ASSEMBLED ST | RU | TS - 40MM ADJUS | STAB | LE | | | | |
| | Assembled struts are made up of: 1 x strut, 1 x coil 1 x strut top | | | | | | | | |
| 8 | Petrol /Diesel / Bar | 2 | NIS-040/06 | \$ | Ea | | | | |
| | Petrol / Diesel / Bar / Winch | 2 | NIS-040/03 | \$ | Ea | | | | |
| | STRUT - FO | ΑM | CELL | | | | | | |
| | Up to 40mm Lift - Strut Only/ No Coil/ No Strut top | 2 | FC404700 | \$ | Ea | | | | |
| I | STRUT - | 401 | MM ADJUSTABLE | | | | | | |
| Ţ | Up to 40mm Lift - Strut Only/ No Coil/ No Strut top | 2 | BM404700 | \$ | Ea | | | | |

| | Up to 40mm Lift - Strut Only/ No Coil/ No Strut top | 2 | BM404700 | \$ | Ea | | | | |
|--------------|---|---|----------|----|----|--|--|--|--|
| COIL SPRINGS | | | | | | | | | |
| MILLAAA | Petrol / Diesel / Bar | 2 | TDC772 | \$ | Pr | | | | |
| | Petrol / Diesel / Bar / Winch | 2 | TDC772H | \$ | Pr | | | | |

| REAR | | | | | | | | | |
|---|--------------------------------|---|----|--|--|--|--|--|--|
| REAR SUSPENSION CHECK LIST | | | | | | | | | |
| You need to order the following items for the rear end of your vehicle. | | | | | | | | | |
| 11 33 | Shock Absorber | 2 | Ea | | | | | | |
| | Coil Springs | 1 | Pr | | | | | | |
| | Coil Insert Airbags (Optional) | 1 | Kt | | | | | | |

| CONTENT | DESCRIPTION | QTY | PART NO | RRP | | | | | | |
|----------------------------|-----------------|-----|-----------------|-------|--|--|--|--|--|--|
| FOAM CELL - SHOCK ABSORBER | | | | | | | | | | |
| Å | Up to 40mm Lift | 2 | FC41347 | \$ Ea | | | | | | |
| | 40MM ADJUSTA | ٩BI | LE - SHOCK ABSC | RBER | | | | | | |
| | Up to 40mm Lift | 2 | BM401347 | \$ Ea | | | | | | |

| COIL SPRINGS | | | | | | | | |
|--------------|----------------------------------|---|---------|----|----|--|--|--|
| MILAAAA | Petrol / Diesel / Bar | 2 | TDC772 | \$ | Pr | | | |
| | Petrol / Diesel / Bar / Winch | 2 | TDC772H | \$ | Pr | | | |

| | COIL SPF | RIN | IGS | |
|-------|---------------------|-----|-----------|----------|
| arvvv | 0-300kg load | 1 | TDC771 | \$ Pr |
| | CONSTANT 300kg load | 1 | TDC771H | \$ Pr |
| | CONSTANT 500kg load | 1 | TDC771XHD | \$ Pr |

AIR ASSIST - COIL INSERT

TDAA-018

Coil Insert bag - OEM Height

| | | | | | | - 40mm lift | 1 | TDAA-002 | \$ |
|----------|---------------|-------|----------|----------|----------|---------------------------|------|-----------------------|-------|
| | | | | | Note: Se | parate Air Assist compone | ents | can be viewed on page | e 14. |
| F | RONT INDIVIDU | AL CO | MPONENTS | | AIR ASS | IST - COIL INSERT | WI | RELESS AIR SYS | STEN |
| 1 | Strut Top | 2 | NIS-3030 | \$ Ea | | Wireless Air System | 1 | TDAS-002 | • |
| | | | | | | Suits Coil Insert Airbags | i ' | 1040-002 | ۳ |

| FRONT REPLACEMENT BUSHES (QTY PER SHOCK) | | | | | | | | |
|--|----------------------|---|------------|----|----|--|--|--|
| | Front bottom eyering | 1 | ADJ300/40A | \$ | Ea | | | |

| REAR RE | REAR REPLACEMENT BUSHES (QTY PER SHOCK) | | | | | | | | |
|---------|---|---|------------|----|----|--|--|--|--|
| | Rear top & bottom eyering | 2 | 4W-BS101CH | \$ | Ea | | | | |

Κt

Kt

SYSTEM



PATROL MQ, MK 09/1980 - 1988 EST. LIFT FRONT: 40MM | REAR: 40MM

Offset King Pins (Optional)

Ea



FRONT FRONT SUSPENSION CHECK LIST You need to order the following items for the front end of your vehicle. Ea Shock Absorber 2 Leaf Spring Ea Kt Urethane Bushes 1 U-Bolt Kt Greaseable Shackles 1 Kt Greaseable Pin 1 Kt Steering Damper (Optional) Ea

| REA | REAR | | | | | |
|---------------------------------------|-------------------------------|-------|----|--|--|--|
| REAR SUSPENSION | N CHECK LIST | | | | | |
| You need to order the following items | s for the rear end of your ve | hicle | | | | |
| | Shock Absorber | 2 | Ea | | | |
| | Leaf Spring | 2 | Ea | | | |
| | Urethane Bushes | 1 | Kt | | | |
| | U-Bolt | 2 | Kt | | | |
| | Greaseable Shackles | 1 | Kt | | | |
| | Greaseable Pin | 1 | Kt | | | |
| | | | | | | |
| | | | | | | |

| CONTENT | DESCRIPTION | QTY | PART NO | RRP | | | | |
|---------|-------------------------------|-----|----------------|--------------|--|--|--|--|
| NIT | NITROGEN GAS - SHOCK ABSORBER | | | | | | | |
| | OE Height | 2 | BD1005T | -\$ Ea | | | | |
| | 40mm Lift | 2 | BD1007T | ф са | | | | |
| Ě | FOAM CELL - SHOCK ABSORBER | | | | | | | |
| | OE Height | 2 | FC41005 | -\$ Ea | | | | |
| | 40mm Lift | 2 | FC41007 | ф Са | | | | |
| | 40MM ADJUST | ABI | E - SHOCK ABSO | RBER | | | | |
| Ŏ | OE Height | 2 | BM401005 | ф Г - | | | | |
| | 40mm Lift | 2 | BM401007 | \$ Ea | | | | |

| CONTENT | DESCRIPTION | QTY | PART NO | RRP | | |
|-------------------------------|--------------|-----|----------------|-------|--|--|
| NITROGEN GAS - SHOCK ABSORBER | | | | | | |
| | OE Height | 2 | BD1400T | \$ Ea | | |
| | 40mm Lift | 2 | BD1441T | \$ Ea | | |
| FOAM CELL - SHOCK ABSORBER | | | | R | | |
| | OE Height | 2 | FC41400 | \$ Ea | | |
| | 40mm Lift | 2 | FC41441 | \$ Ea | | |
| | 40MM ADJUSTA | BI | E - SHOCK ABSO | RBER | | |
| Ō | OE Height | 2 | BM401400 | ф Г- | | |
| | 40mm Lift | 2 | BM401441 | \$ Ea | | |

| | LEAF SP | RIN | IGS | |
|--|------------------|-----|----------|----------|
| | Up to Steel Bar | 2 | BPN-007 | \$ Ea |
| | With bar & winch | 2 | BPN-007H | \$ Ea |

| LEAF SPRINGS | | | | | |
|--------------|---------------------|---|----------|----|----|
| مر به | 0-300kg load | 2 | BPN-008 | \$ | Ea |
| | CONSTANT 300kg load | 2 | BPN-008H | \$ | Ea |

| STEERING DAMPERS | | | | | | |
|------------------|---|---|------------|----|----|--|
| | Heavy duty replacement damper | 1 | EXT5005 | \$ | Ea | |
| ∘ | Return to centre damper - power steering | 1 | SS5005-P/S | \$ | Ea | |
| <u> </u> | Return to centre damper - manual steering | 1 | SS5005-M/S | \$ | Ea | |

| OFFSET KING PINS | | | | | | |
|------------------|-------------|---|---------|----|----|--|
| | 0.5 Degree | 1 | NAK-005 | \$ | Ea | |
| | 0.75 Degree | 1 | NAK-075 | \$ | Ea | |
| | 1.0 Degree | 1 | NAK-001 | \$ | Ea | |



NISSAN PATROL MQ, MK 09/1980 - 1988 EST. LIFT FRONT: 40MM | REAR: 40MM



| FRONT | | | | | | | |
|---------|--|-----|--------------|-------|--|--|--|
| CONTENT | DESCRIPTION | QTY | PART NO | RRP | | | |
| F | RONT INDIVIDUAL | _ C | OMPONENTS | | | | |
| | Urethane shackle bush kit | 1 | TDUK-009 | \$ Kt | | | |
| | Note: Must be fitted | wit | h TD springs | | | | |
| \cap | U-bolt kit | 1 | TDUB-009 | \$ Kt | | | |
| \cap | U-bolt kit | 1 | TDUB-004 | \$ Kt | | | |
| | Greasable pin kit | 1 | TDGP-470 | \$ Kt | | | |
| | Greasable shackle kit - MQ with oe springs | 1 | TDGS-355 | \$ Kt | | | |
| | Greasable shackle kit - MQ, MK with TD springs | 1 | TDGS-665 | \$ Kt | | | |

| REAR | | | | | | | |
|-----------|---------------------------------|-----|----------|-----|----|--|--|
| CONTENT | DESCRIPTION | QTY | PART NO | RRF | • | | |
| F | REAR INDIVIDUAL COMPONENTS | | | | | | |
| | Urethane shackle bushing kit | 1 | TDUK-010 | \$ | Kt | | |
| \bigcap | U-bolt kit | 2 | TDUB-010 | \$ | Kt | | |
| | Greasable pin kit | 1 | TDGP-470 | \$ | Kt | | |
| | Greasable shackle kit | 1 | TDGS-664 | \$ | Kt | | |

| FRONT RE | EPLACEMENT BU | SH | ES (QTY PER SHO | OCK) | |
|----------|------------------------|----|-----------------|------|----|
| | Front top & bottom pin | 4 | TW969 | \$ | Ea |

| REAR REPLACEMENT BUSHES (QTY PER SHOCK) | | | | | |
|---|------------------|---|--------|----|----|
| | Rear top eyering | 1 | 404702 | \$ | Ea |
| | Rear bottom pin | 2 | TW959 | \$ | Ea |



FRONT FRONT SUSPENSION CHECK LIST You need to order the following items for the front end of your vehicle. Shock Absorber Ea Pr Coil Springs 1 Panhard Rod (Optional) Ea Castor Correction (Optional) 1 Ea Steering Damper (Optional) 1 Ea Offset King Pins (Optional) 1 Ea

| REAR | | | | | | |
|--------------------------------------|--------------------------------|--------|----|--|--|--|
| REAR SUSPENSION | REAR SUSPENSION CHECK LIST | | | | | |
| You need to order the following item | s for the rear end of your ve | hicle. | | | | |
| | Shock Absorber | 2 | Ea | | | |
| | Coil Springs | 1 | Pr | | | |
| | Panhard Rod (Optional) | 1 | Ea | | | |
| II⊰≼ | Coil Insert Air bag (Optional) | 1 | Ea | | | |
| 33 | | | | | | |
| 0 0 | | | | | | |
| | | | | | | |

| CONTENT | DESCRIPTION | QTY | PART NO | RRP | | | | |
|----------------------------|---------------------------------|-----|----------------|-------|--|--|--|--|
| FOAM CELL - SHOCK ABSORBER | | | | | | | | |
| | Up to 50mm Lift - Shock only | 2 | FC41047 | \$ Ea | | | | |
| | 40MM ADJUSTA | ABI | E - SHOCK ABSO | RBER | | | | |
| | Up to 50mm Lift - Shock only | 2 | BM401047 | \$ Ea | | | | |
| | 45MM ADJUSTA | ABI | E - SHOCK ABSO | RBER | | | | |
| 8 | Only 50mm Lift - Shock only | 2 | BMX1047/2 | \$ Ea | | | | |
| | RALPH - | SH | OCK ABSORBER | | | | | |
| | Up to 50mm Lift - Shock only | 2 | TDR1047B | \$ Ea | | | | |

| CONTENT | DESCRIPTION | QTY | PART NO | RRP | | | | |
|----------------------------|----------------------------------|-----|-----------------|-----|----|--|--|--|
| FOAM CELL - SHOCK ABSORBER | | | | | | | | |
| | Up to 50mm Lift - Shock only | 2 | FC41206 | \$ | Ea | | | |
| | 40MM ADJUSTA | ABI | LE - SHOCK ABSC | RBE | R | | | |
| | Up to 50mm Lift - Shock only | 2 | BM401206 | \$ | Ea | | | |
| | 45MM ADJUSTABLE - SHOCK ABSORBER | | | | | | | |
| 0 | Only 50mm Lift - Shock only | 2 | BMX1206/2 | \$ | Ea | | | |
| | RALPH - | SH | OCK ABSORBER | | | | | |
| | Up to 50mm Lift - Shock only | 2 | TDR1206 | \$ | Ea | | | |

| COIL SPRINGS - 25MM | | | | | | | |
|---------------------|------------------------------|---|-----------|----|----|--|--|
| | Suit SWB /Alloy Bar | 1 | TDC731 | \$ | Pr | | |
| | Suit LWB /Bar | 1 | TDC734SL | \$ | Pr | | |
| | Suit LWB /Bar /Winch | 1 | TDC734HSL | \$ | Pr | | |
| | COIL SPRING | S | - 50MM | | | | |
| • | Suit 2.8L /LWB /Alloy Bar | 1 | TDC734CL | \$ | Pr | | |
| | Suit LWB /Bar | 1 | TDC734L | \$ | Pr | | |
| | Suit LWB /Bar /Winch | 1 | TDC734HL | \$ | Pr | | |

| COIL SPRINGS - 25MM LIFT | | | | | | | |
|--------------------------|------------------------------|-----|-----------|----|----|--|--|
| | 0-300kg load - SWB | 1 | TDC733 | \$ | Pr | | |
| | 0-300kg load - LWB | 1 | TDC732SL | \$ | Pr | | |
| | CONSTANT 300kg load - LWB | 1 | TDC732HSL | \$ | Pr | | |
| | COIL SPRINGS | - 5 | OMM LIFT | | | | |
| M • • • • • • | No Load /Comfort | 1 | TDC732CL | \$ | Pr | | |
| | 0-300kg load | 1 | TDC732L | \$ | Pr | | |
| | CONSTANT 300kg load | 1 | TDC749HL | \$ | Pr | | |

| STEERING DAMPERS - 02/1988-08/1989 ONLY | | | | | | | | |
|---|-----------------------|---|------------|----|----------|--|--|--|
| - | Replacement Damper | 1 | EXT5612 | \$ | Ea | | | |
| ~──₩₩₩₩ ; <u>‡</u> | Return to Center | 1 | SS5612-P/S | \$ | Ea | | | |
| ○ € | 9 Stage Adjustable | 1 | SV5612 | \$ | Ea | | | |
| STEERING DAMPERS - 09-1989-1998 ONLY | | | | | | | | |
| | | | | | | | | |
| | Replacement Damper | 1 | EXT5613 | \$ | Ea | | | |
| | - L | 1 | | \$ | Ea Ea | | | |





| FRONT | | | | | | | | |
|---|------------------|-----|----------|-----|----|--|--|--|
| CONTENT | DESCRIPTION | QTY | PART NO | RRP | | | | |
| PANHARD RODS - ALL GQ & GU UTE, GU WAGON PRE 02/2000 | | | | | | | | |
| ~ | Adjustable - RHD | 1 | TDPR-004 | \$ | Ea | | | |
| ~ | Adjustable - LHD | 1 | TDPR-014 | \$ | Ea | | | |

| REAR | | | | | | | | |
|---------|---|-----|----------|----|-----|--|--|--|
| CONTENT | DESCRIPTION | QTY | PART NO | | RRP | | | |
| - AL | PANHARD RODS - ALL GQ & GU UTE, GU WAGON PRE 02/2000 | | | | | | | |
| · | Adjustable - All | 1 | TDPR-005 | \$ | Ea | | | |

| OFFSET KING PINS | | | | | | | |
|------------------|-------------|---|---------|----|----|--|--|
| | 0.5 Degree | 1 | NAK-005 | \$ | Ea | | |
| | 0.75 Degree | 1 | NAK-075 | \$ | Ea | | |
| | 1.0 Degree | 1 | NAK-001 | \$ | Ea | | |

| CASTOR CORRECTION | | | | | | |
|-------------------|---------------------------------|---|------------|----|----|--|
| © | 2 Degree caster correction bush | 1 | TDUK-054/2 | \$ | Kt | |

| AIR ASSIST - COIL INSERT | | | | | | | | |
|--------------------------|--|-----|-----------------------|-----|----|--|--|--|
| | Coil Insert bag - OEM Height | 1 | TDAA-017 | \$ | Kt | | | |
| | Coil Insert bag - 50mm Lift | 1 | TDAA-008 | \$ | Kt | | | |
| Note: Sepa | arate Air Assist compone | nts | can be viewed on page | 14. | | | | |
| AIR ASSIS | ST - COIL INSERT | WI | RELESS AIR SYS | ΓΕΝ | | | | |
| | Wireless Air System Suits Coil Insert Airbags | 1 | TDAS-002 | \$ | Kt | | | |

| FRONT INDIVIDUAL COMPONENTS | | | | | | | |
|-----------------------------|---|---|--------------|----|----|--|--|
| | 15mm Urethane Spring spacer | 1 | TDUK-1734/15 | \$ | Ea | | |
| | 30mm Urethane Spring spacer | 1 | TDUK-1734/30 | \$ | Ea | | |
| | Panhard rod bush kit (TDPR-004, 005, 014) | 1 | TDUK-051 | \$ | Kt | | |
| | Front Radius rod to Chassis | 1 | TDUK-041 | \$ | Kt | | |
| | Front Radius rod to diff | 1 | TDUK-050 | \$ | Kt | | |

| REAR INDIVIDUAL COMPONENTS | | | | | | | |
|----------------------------|---|---|--------------|----|----|--|--|
| | 15mm Urethane Spring spacer | 1 | TDUK-1736/15 | \$ | Ea | | |
| | 30mm Urethane Spring spacer | 1 | TDUK-1736/30 | \$ | Ea | | |
| | Upper & Lower Trailing Arm bush kit | 2 | TDUK-052 | \$ | Kt | | |
| | Panhard rod bush kit (TDPR-004, 005, 014) | 1 | TDUK-051 | \$ | Kt | | |

| FRONT RE | EPLACEMENT BU | SH | ES (QTY PER SHO | OCK) | |
|----------|-----------------------|----|-----------------|------|----|
| | Fits top & bottom pin | 4 | TW967 | \$ | Ea |

| REAR REPLACEMENT BUSHES (QTY PER SHOCK) | | | | | |
|---|---------------------|---|----------|----|----|
| | Fits top eyering | 1 | ADJ00191 | \$ | Ea |
| 8 | Fits bottom eyering | 1 | 415024 | \$ | Ea |





FRONT FRONT SUSPENSION CHECK LIST You need to order the following items for the front end of your vehicle. Ea Shock Absorber Pr Coil Springs 1 Panhard Rod (Optional) Ea Castor Correction (Optional) 1 Ea Steering Damper (Optional) 1 Ea Offset King Pins (Optional) 1 Ea

| REA | .R | | | | |
|--------------------------------------|---|-------------|----|--|--|
| REAR SUSPENSION CHECK LIST | | | | | |
| You need to order the following item | You need to order the following items for the rear end of your vehicle. | | | | |
| 0.0 | Shock Absorber | 2 | Ea | | |
| | Coil Springs | 1 | Pr | | |
| | Panhard Rod (Optional) | 1 | Ea | | |
| ⊢∷II≾≾ | Coil Insert Air bag (Optional) | 2 1 1 | Ea | | |
| BB | | | | | |
| | | | | | |

| CONTENT | DESCRIPTION | QTY | PART NO | RRI | • |
|---------|----------------------------------|-----|-----------------|-----|----|
| | FOAM CELL - SHO | | | | |
| | Up to 50mm Lift - Shock only | 2 | FC41047 | \$ | Ea |
| | 40MM ADJUST | ABI | LE - SHOCK ABSO | RBE | ₹ |
| | Up to 50mm Lift - Shock only | 2 | BM401047 | \$ | Ea |
| | 45MM ADJUSTABLE - SHOCK ABSORBER | | | | |
| 8 | Only 50mm Lift - Shock only | 2 | BMX1047/2 | \$ | Ea |
| | RALPH - | SH | OCK ABSORBER | | |
| | Up to 50mm Lift - Shock only | 2 | TDR1047B | \$ | Ea |

| CONTENT | DESCRIPTION | QTY | PART NO | RRP |
|----------|---------------------------------|-----|-----------------|-------|
| ı | FOAM CELL - SHC | Cł | (ABSORBER | |
| | Up to 50mm Lift - Shock only | 2 | FC41206 | \$ Ea |
| | 40MM ADJUSTA | BL | LE - SHOCK ABSC | RBER |
| | Up to 50mm Lift - Shock only | 2 | BM401206 | \$ Ea |
| . | 45MM ADJUSTA | BI | E - SHOCK ABSC | RBER |
| 8 | Up to 50mm Lift - Shock only | 2 | BMX1206/2 | \$ Ea |
| | RALPH - | SH | OCK ABSORBER | |
| | Up to 50mm Lift - Shock only | 2 | TDR1206 | \$ Ea |

| | COIL SPRING | SS | - 25MM | | |
|------|----------------------|----|-----------|----|----|
| | Suit LWB /Bar | 1 | TDC734SL | \$ | Pr |
| WVVV | Suit LWB /Bar /Winch | 1 | TDC734HSL | \$ | Pr |
| | COIL SPRINGS - 50MM | | | | |
| | Suit LWB /Bar | 1 | TDC734L | \$ | Pr |
| www. | Suit LWB /Bar /Winch | 1 | TDC734HL | \$ | Pr |

| | COIL SPRINGS | - 2 | 5MM LIFT | | |
|--------|------------------------------|-----|-----------|----|----|
| MIAAAA | 0-300kg load - LWB | 1 | TDC742SL | \$ | Pr |
| | CONSTANT 300kg load - LWB | 1 | TDC742HSL | \$ | Pr |
| | COIL SPRINGS - 50MM LIFT | | | | |
| MIAAAA | 0-300kg load - LWB | 1 | TDC742L | \$ | Pr |
| | CONSTANT 300kg load - LWB | 1 | TDC742HL | \$ | Pr |

| STEERING DAMPERS - 12/1997-2000 ONLY | | | | | | |
|--------------------------------------|-----------------------|----------|-----------------|----|----------|--|
| | Replacement Damper | 1 | EXT5000 | \$ | Ea | |
| <u></u> | Return to Center | 1 | SS5000P/S | \$ | Ea | |
| O(| 9 Stage Adjustable | 1 | SV5000 | \$ | Ea | |
| STEERING DAMPERS - 2/2000-2015 ONLY | | | | | | |
| 316 | ERING DAMPERS | - 2 | /2000-2015 ONLY | | | |
| | Replacement Damper | - 2 1 | EXT5617 | \$ | Ea | |
| | Replacement | | | \$ | Ea Ea | |



NISSAN
PATROL
GU (Y61) 2" LIFT WAGON
12/1997 - 2016
EST. LIFT FRONT: 50MM | REAR: 50MM



| FRONT | | | | | | | |
|---|------------------|-----|----------|-----|----|--|--|
| CONTENT | DESCRIPTION | QTY | PART NO | RRP | | | |
| PANHARD RODS - ALL GQ & GU UTE, GU WAGON PRE 02/2000 | | | | | | | |
| ~ | Adjustable - RHD | 1 | TDPR-004 | \$ | Ea | | |
| ~ | Adjustable - LHD | 1 | TDPR-014 | \$ | Ea | | |
| PANHARD RODS - GU WAGON 02/2000 ON | | | | | | | |
| ~ | Adjustable - RHD | 1 | TDPR-012 | \$ | Ea | | |
| ~ | Adjustable - LHD | 1 | TDPR-016 | \$ | Ea | | |

| REAR | | | | | | | |
|---|-------------|-----|----------|----|-----|--|--|
| CONTENT | DESCRIPTION | QTY | PART NO | | RRP | | |
| PANHARD RODS - ALL GQ & GU UTE, GU WAGON PRE 02/2000 | | | | | | | |
| · | Adjustable | 1 | TDPR-005 | \$ | Ea | | |
| | | | | | | | |

| PANHARD RODS - GU WAGON 02/2000 ON | | | | | | | |
|------------------------------------|------------------|---|----------|----|----|--|--|
| ~ —⊸ | Adjustable - All | 1 | TDPR-013 | \$ | Ea | | |

| CASTOR CORRECTION | | | | | |
|-------------------|---------------------------------|---|------------|----|----|
| © | 2 Degree caster correction bush | 1 | TDUK-054/2 | \$ | Kt |

| OFFSET KING PINS | | | | | |
|------------------|-------------|---|---------|----|----|
| | 0.5 Degree | 1 | NAK-005 | \$ | Ea |
| | 0.75 Degree | 1 | NAK-075 | \$ | Ea |
| | 1.0 Degree | 1 | NAK-001 | \$ | Ea |

| AIR ASSIST - COIL INSERT | | | | | | |
|--------------------------|--|-----|-----------------------|-----|----|--|
| | Coil Insert bag - OEM Height | 1 | TDAA-017 | \$ | Kt | |
| | Coil Insert bag - 50mm Lift | 1 | TDAA-008 | \$ | Kt | |
| Note: Sepa | arate Air Assist compone | nts | can be viewed on page | 14. | | |
| AIR ASSIS | AIR ASSIST - COIL INSERT WIRELESS AIR SYSTEM | | | | | |
| | Wireless Air System Suits Coil Insert Airbags | 1 | TDAS-002 | \$ | Kt | |

| F | RONT INDIVIDUAL | . C | OMPONENTS | |
|---|--|-----|--------------|----------|
| | 15mm Urethane Spring spacer | 1 | TDUK-1734/15 | \$ Ea |
| | 30mm Urethane Spring spacer | 1 | TDUK-1734/30 | \$ Ea |
| | Panhard rod bush kit (TDPR-004, 005, 014) | 1 | TDUK-051 | \$ Kt |
| | Panhard rod bush kit (TDPR-012, 016) - Diff end | 1 | TDUK-055 | \$ Kt |
| | Panhard rod bush kit (TDPR-012, 016) - Chassis end | 1 | TDUK-056 | \$ Kt |
| | Front Radius Rod To Diff | 1 | TDUK-050 | \$ Kt |
| | Front Radius Rod To Chassis | 1 | TDUK-041 | \$ Kt |

| REAR INDIVIDUAL COMPONENTS | | | | | |
|----------------------------|---|---|--------------|----|----|
| | 15mm Urethane Spring spacer | 1 | TDUK-1736/15 | \$ | Ea |
| | 30mm Urethane Spring spacer | 1 | TDUK-1736/30 | \$ | Ea |
| | Panhard rod bush (TDPR-013) - Diff end | 1 | TDUK-055 | \$ | Kt |
| _ | Panhard rod bush kit (TDPR-013) - Chassis end | 1 | TDUK-056 | \$ | Kt |
| | Panhard rod bush kit (TDPR-004, 005, 014) | 1 | TDUK-051 | \$ | Kt |
| | Upper & Lower Trailing Arm bush kit | 2 | TDUK-052 | \$ | Kt |

| FRONT REPLACEMENT BUSHES (QTY PER SHOCK) | | | | | | |
|--|-----------------------|---|-------|----|----|--|
| | Fits top & bottom pin | 4 | TW967 | \$ | Ea | |

| REAR REPLACEMENT BUSHES (QTY PER SHOCK) | | | | | | |
|---|---------------------|---|----------|----|----|--|
| 8 | Fits top eyering | 1 | ADJ00191 | \$ | Ea | |
| 8 | Fits bottom eyering | 1 | 415024 | \$ | Ea | |

FOR GVM UPGRADES, SEE PAGE 180

GVM UPGRADE



NISSAN PATROL Y61 WAGON

TD42 1997-03/2007

3000_{KG*}

3550_{KG*}



WHAT YOU GET:

- EXTRA PAYLOAD UP TO **550KG***
- UPGRADED SUSPENSION
- IMPROVED HANDLING & LOAD CARRYING

| SPECIFICATIONS | |
|--|-----------------------------------|
| ORIGINAL EQUIPMENT | TOUGH DOG |
| 1500KG | 1600KG |
| 18009KG | 2050KG |
| 3000KG - 3150KG | 3550KG |
| Defendence of the Control of the Con | |
| Refer DEM SPECIFICATIONS | REFER OEM SPECIFICATIONS |
| | ORIGINAL EQUIPMENT 1500KG 18009KG |

TOUGH DOG GVM UPGRADES CAN ONLY BE ORDERED THROUGH A TOUGH DOG APPROVED GVM DEALER

TD42 1997-03/2007

ZD30 2000-2016

| DESCRIPTION | GVM UPGRADE | PART NO | RRP |
|--|-------------|-----------|-----|
| FRONT: BAR + WINCH REAR: 350KG MIN. LOAD | 3550KG | TDGVM-083 | |



LOGIN INTO THE DEALER PORTAL TO START YOUR GVM ORDER!

WWW.TOUGHDOG.COM.AU/DEALER/PORTALHOME



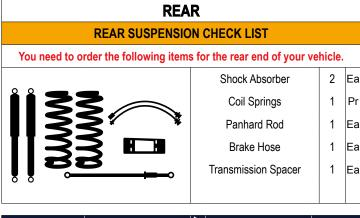
THIS PAGE IS INTENTIONALLY BLANK





FRONT FRONT SUSPENSION CHECK LIST You need to order the following items for the front end Shock Abso Coil Sprin Castor Corre Panhard R Steering Damper Offset King Pins

| l of your ve | hicle. | | |
|--------------|--------|----|--|
| orber | 2 | Ea | |
| igs | 1 | Pr | |
| ection | 1 | Kt | |
| Rod | 1 | Ea | |
| (Optional) | 1 | Ea | |
| (Optional) | 1 | Ea | |
| | | | |



| CONTENT | DESCRIPTION | QTY | PART NO | RRP | | | | |
|---------|----------------------------|-----|----------------|-------|--|--|--|--|
| ı | FOAM CELL - SHOCK ABSORBER | | | | | | | |
| 0 | 75mm Lift | 2 | FC41047/3 | \$ Ea | | | | |
| Ĭ | 40MM ADJUSTA | ABL | E - SHOCK ABSC | RBER | | | | |
| ı | 75mm Lift | 2 | BM401047/3 | \$ Ea | | | | |
| Į | 45MM ADJUSTA | ABL | E - SHOCK ABSC | RBER | | | | |
| o | 75mm Lift | 2 | BMX1047/3 | \$ Ea | | | | |

| CONTENT | DESCRIPTION | QTY | PART NO | RRP | | |
|---------|----------------------------------|-----|----------------|-------|--|--|
| ı | FOAM CELL - SHO | CŁ | (ABSORBER | | | |
| 0 | 75mm Lift | 2 | FC41206/3 | \$ Ea | | |
| | 40MM ADJUSTA | ABL | E - SHOCK ABSO | RBER | | |
| | 75mm Lift | 2 | BM401206/3 | \$ Ea | | |
| | 45MM ADJUSTABLE - SHOCK ABSORBER | | | | | |
| 8 | 75mm Lift | 2 | BMX1206/3 | \$ Ea | | |

| COIL SPRINGS | | | | | |
|--------------|--------------------|---|-----------|----|----|
| | No Bar or with Bar | 1 | TDC734/3 | \$ | Pr |
| WVVV | Steel Bar & Winch | 1 | TDC734/3H | \$ | Pr |

| COIL SPRINGS | | | | | |
|--------------|-----------------------------------|---|-----------|----|----|
| MIAAAA | 0-300kg load | 1 | TDC732/3 | \$ | Pr |
| | 0-300kg load CONSTANT 300kg load | 1 | TDC732/3H | \$ | Pr |

| PANHARD RODS - ALL GQ & GU UTE, GU WAGON PRE 02/2000 | | | | | | | |
|---|------------------------------------|---|----------|----|----|--|--|
| ~ | Adjustable - RHD | 1 | TDPR-004 | \$ | Ea | | |
| ~ | Adjustable - LHD | 1 | TDPR-014 | \$ | Ea | | |
| PANH | PANHARD RODS - GU WAGON 02/2000 ON | | | | | | |
| ~ | Adjustable - RHD | 1 | TDPR-012 | \$ | Ea | | |
| ~ | Adjustable - LHD | 1 | TDPR-016 | \$ | Ea | | |

| PANHARD RODS - ALL GQ & GU UTE, GU WAGON PRE 02/2000 | | | | | | |
|---|------------------|----|----------------|----|----|--|
| o | Adjustable - All | 1 | TDPR-005 | \$ | Ea | |
| PANH | ARD RODS - GU | WA | AGON 02/2000 O | N | | |

Adjustable - All

| CASTOR CORRECTION | | | | | | |
|-------------------|---------------------------------|---|------------|----|----|--|
| • | 2 Degree caster correction bush | 1 | TDUK-054/2 | \$ | Kt | |

| | TRANSMISSIC | N | SPACER | |
|---|---------------------|---|------------|----------|
| H | Transmission spacer | 1 | TDSP-004/2 | \$ Ea |

TDPR-013

| STEERING DAMPERS - 02/1988-18/1989 ONLY | | | | | |
|---|-----------------------|----|------------------|----|----|
| | Replacement Damper | 1 | EXT5612 | \$ | Ea |
| <u></u> | Return to Center | 1 | SS5612-P/S | \$ | Ea |
| O(| 9 Stage Adjustable | 1 | SV5612 | \$ | Ea |
| STEE | RING DAMPERS - | 09 | 9-1989-1998 ONLY | | |
| | Replacement Damper | 1 | EXT5613 | \$ | Ea |
| ○ | Return to Center | 1 | SS5613-P/S | \$ | Ea |
| ○ € | 9 Stage Adjustable | 1 | SV5613 | \$ | Ea |





| FRONT | | | | | | |
|---------------|-----------------------|-----|---------------------|-----|----|--|
| CONTENT | DESCRIPTION | QTY | PART NO | RRP | | |
| STEER | ING DAMPERS - 0 | 2/1 | 997 - 02/2000 ONL | Y | | |
| | Replacement Damper | 1 | EXT5000 | \$ | Ea | |
| <u></u> | Return to Center | 1 | SS5000-P/S | \$ | Ea | |
| ○€ ─── | 9 Stage Adjustable | 1 | SV5000 | \$ | Ea | |
| STEER | ING DAMPERS - (| 4/2 | 2000 - 2/2000 - 201 | 6 | | |
| | Replacement Damper | 1 | EXT5617 | \$ | Ea | |
| <u></u> | Return to Center | 1 | SS5617-P/S | \$ | Ea | |
| 0@ | 9 Stage Adjustable | 1 | SV5617 | \$ | Ea | |

| REAR | | | | | | | |
|---------|-------------|-----|---------|-----|--|--|--|
| CONTENT | DESCRIPTION | QTY | PART NO | RRP | | | |
| | | | | | | | |
| | | | | | | | |

| OFFSET KING PINS | | | | | | |
|------------------|-------------|---|---------|----|----|--|
| | 0.5 Degree | 1 | NAK-005 | \$ | Ea | |
| | 0.75 Degree | 1 | NAK-075 | \$ | Ea | |
| | 1.0 Degree | 1 | NAK-001 | \$ | Ea | |

| BRAKE HOSE KITS - UP TO 2002 - GQ / GU | | | | | | | |
|--|--------------------------------|-----|----------------|----|----|--|--|
| | Non ABS Rubber hose | 1 | TDBH-001 | \$ | Ea | | |
| * * | Non ABS Braided hose | 1 | TDBH-194 | \$ | Ea | | |
| BRA | KE HOSE KITS - 1 | 199 | 8 ON - GU ONLY | | | | |
| | ABS rubber hose | 1 | TDBH-390 | \$ | Ea | | |
| | ABS braided hose | 1 | TDBH-190 | \$ | Ea | | |
| | ABS & Stability rubber hose | 1 | TDBH-400 | \$ | Ea | | |

| F | RONT INDIVIDUAL | . C | OMPONENTS | |
|---|--|-----|-----------|----------|
| | Front Radius rod to Chassis | 1 | TDUK-041 | \$ Kt |
| | Front Radius rod to diff | 1 | TDUK-050 | \$ Kt |
| | Panhard rod bush kit (TDPR-004, 005, 014) | 1 | TDUK-051 | \$ Kt |
| | Panhard rod bush kit (TDPR-012, 016) - Diff end | 1 | TDUK-055 | \$ Kt |
| | Panhard rod bush kit (TDPR-012, 016) - Chassis end | 1 | TDUK-056 | \$ Kt |

| REAR INDIVIDUAL COMPONENTS | | | | | | | |
|----------------------------|---|---|----------|----|----|--|--|
| | Panhard rod bush kit (TDPR-004, 005, 014) | 1 | TDUK-051 | \$ | Kt | | |
| | Upper & Lower Trailing Arm bush kit | 1 | TDUK-052 | \$ | Kt | | |
| | Panhard rod bush (TDPR-013) - Diff end | 1 | TDUK-055 | \$ | Kt | | |
| | Panhard rod bush kit (TDPR-013) - Chassis end | 1 | TDUK-056 | \$ | Kt | | |

| FRONT REPLACEMENT BUSHES (QTY PER SHOCK) | | | | | |
|--|-----------------------|---|-------|----|----|
| | Fits top & bottom pin | 4 | TW967 | \$ | Ea |

| REAR REPLACEMENT BUSHES (QTY PER SHOCK) | | | | | | |
|---|---------------------|---|----------|----|----|--|
| 8 | Fits top eyering | 1 | ADJ00191 | \$ | Ea | |
| 8 | Fits bottom eyering | 1 | 415024 | \$ | Ea | |



PATROL GQ, GU (Y60, Y61) - 4", 5", 6" LIFT 02/1988 - 2016



EST. LIFT FRONT: 100MM,125MM,150MM | REAR: 100MM,125MM,150MM

FRONT FRONT SUSPENSION CHECK LIST You need to order the following items for the front end of your vehicle. Shock Absorber Ea Coil Springs 1 Pr **Castor Correction** 1 Ea Panhard Rod Ea Steering Damper (Optional) Ea Offset King Pins (Optional) 1 Ea

| CONTENT | DESCRIPTION | QTY | PART NO | RRP | | | |
|----------------------------|---|-----|-------------|--------|--|--|--|
| FOAM CELL - SHOCK ABSORBER | | | | | | | |
| | 100mm / 4" Lift | 2 | FC41047/4 | \$ Ea | | | |
| ľ | 45MM ADJUSTABLE - SHOCK ABSORBER | | | | | | |
| | 100mm / 4" Lift | 2 | BMX1047/4/5 | | | | |
| | 125mm / 5" Lift | 2 | BMX1047/4/5 | | | | |
| | 150mm / 6" Lift | 2 | BMX1047/6 | -\$ Ea | | | |
| 0 | 200mm / 8" Lift | 2 | BMX1047/8 | | | | |
| N | Note: BMX1247/8 Shocks Only, No Suited Coils. | | | | | | |

| | COIL SPE | RIN | IGS | |
|---|---------------------------------------|-----|-----------|----------|
| | 100mm / 4" Lift No Bar or with Bar | 1 | TDC734/4 | \$ Pr |
| | 100mm / 4" Lift Steel Bar & Winch | 1 | TDC734/4H | \$ Pr |
| M | 125mm / 5" Lift No Bar or with Bar | 1 | TDC734/5 | \$ Pr |
| | 125mm / 5" Lift Steel Bar & Winch | 1 | TDC734/5H | \$ Pr |
| | 150mm / 6" Lift No Bar or with Bar | 1 | TDC734/6 | \$ Pr |
| | 150mm / 6" Lift Steel Bar & Winch | 1 | TDC734/6H | \$ Pr |

| CASTOR CORRECTION | | | | | | |
|-------------------|---|---|------------|----|----|--|
| | 100mm / 4" Lift 3 Degree Castor Correction bushes | 1 | TDUK-054/3 | \$ | Kt | |
| | 125mm / 5" & 150mm / 6" Lift 5 Degree Castor Correction Plates | 1 | TDCP-005 | \$ | Ea | |
| | 7 Degree Caster Correction Plate | 1 | TDCP-007 | \$ | Ea | |

REAR REAR SUSPENSION CHECK LIST You need to order the following items for the rear end of your vehicle. Shock Absorber Coil Springs 1 Pr Panhard Rod 1 Ea Brake Hose 1 Ea Transmission Spacer 1 Ea

| CONTENT | DESCRIPTION | QTY | PART NO | RRP | | | | |
|----------------------------------|---|-----|-------------|-------|--|--|--|--|
| 1 | FOAM CELL - SHOCK ABSORBER | | | | | | | |
| | 100mm / 4" Lift | 2 | FC41206/4 | \$ Ea | | | | |
| 45MM ADJUSTABLE - SHOCK ABSORBER | | | | | | | | |
| | 100mm / 4" Lift | 2 | BMX1206/4 | | | | | |
| I | 125mm / 5" Lift | 2 | BMX1206/4/5 | £ 50 | | | | |
| | 150mm / 6" Lift | 2 | BMX1206/6 | \$ Ea | | | | |
| | 200mm / 8" Lift | 2 | BMX1206/8 | | | | | |
| N | Note: BMX1206/8 Shocks Only, No Suited Coils. | | | | | | | |

| | COIL SPF | RIN | IGS | |
|--------|--|-----|-----------|----------|
| | 100mm / 4" Lift 0-300kg load | 1 | TDC732/4 | \$ Pr |
| | 100mm / 4" Lift CONSTANT 300kg load | 1 | TDC732/4H | \$ Pr |
| MIAAAA | 125mm / 5" Lift 0-300kg load | 1 | TDC732/5 | \$ Pr |
| | 125mm / 5" Lift CONSTANT 300kg load | 1 | TDC732/5H | \$ Pr |
| | 150mm / 6" Lift 0-300kg load | 1 | TDC732/6 | \$ Pr |
| | 150mm / 6" Lift CONSTANT 300kg load | 1 | TDC732/6H | \$ Pr |

| TRANSMISSION SPACER | | | | | | |
|---------------------|---------------------|---|------------|----|----|--|
| | Transmission spacer | 1 | TDSP-004/2 | \$ | Ea | |



GQ, GU (Y60, Y61) 02/1988 - 2016 - 4", 5", 6" LIFT



FRONT

| REAR | | | | | | |
|---------|---|-----|----------|----|-----|--|
| CONTENT | DESCRIPTION | QTY | PART NO | | RRP | |
| - AL | PANHARD RODS - ALL GQ & GU UTE, GU WAGON PRE 02/2000 | | | | | |
| o——— | Adjustable - All | 1 | TDPR-005 | \$ | Ea | |

| PANHARD RODS - GU WAGON 02/2000 ON | | | | | | |
|------------------------------------|------------------|---|----------|----|----|--|
| | Adjustable - All | 1 | TDPR-013 | \$ | Ea | |

| CONTENT | DESCRIPTION | G | PART NO | KKP | | | | |
|---|------------------|-----|----------------|-----|----|--|--|--|
| PANHARD RODS - ALL GQ & GU UTE, GU WAGON PRE 02/2000 | | | | | | | | |
| | Adjustable - RHD | 1 | TDPR-004 | \$ | Ea | | | |
| | Adjustable - LHD | 1 | TDPR-014 | \$ | Ea | | | |
| ~ | PANHARD ROD | s - | GU WAGON 02/20 | 000 | ON | | | |
| | Adjustable - RHD | 1 | TDPR-012 | \$ | Ea | | | |
| | Adjustable - LHD | 1 | TDPR-016 | \$ | Ea | | | |
| | | | | | | | | |

| STEERING DAMPERS - WITH MOUNTING BRACKETS | | | | | | |
|---|--------------------|---|------------|----|----|--|
| - | Return to Center | 1 | SS5613-XHD | \$ | Ea | |
| ~──₩₩₩₩ , Ĭ , | 9 Stage Adjustable | 1 | SV5613/4 | \$ | Ea | |

| | OFFSET KI | NG | PINS | |
|--|-------------|----|---------|----------|
| | 0.5 Degree | 1 | NAK-005 | \$ Ea |
| | 0.75 Degree | 1 | NAK-075 | \$ Ea |
| | 1.0 Degree | 1 | NAK-001 | \$ Ea |

| BRAKE HOSE KITS - UP TO 2002 - GQ / GU | | | | | |
|--|--------------------------------|----|----------------|----|----|
| | Non ABS Rubber hose | 1 | TDBH-001 | \$ | Ea |
| * | Non ABS Braided hose | 1 | TDBH-194 | \$ | Ea |
| BRA | KE HOSE KITS - 1 | 99 | 8 ON - GU ONLY | | |
| | ABS rubber hose | 1 | TDBH-390 | \$ | Ea |
| | ABS braided hose | 1 | TDBH-190 | \$ | Ea |
| | ABS & Stability rubber hose | 1 | TDBH-400 | \$ | Ea |

| F | RONT INDIVIDUAL | _ C | OMPONENTS | |
|---|--|-----|-----------|----------|
| | Front Radius rod to Chassis | 1 | TDUK-041 | \$ Kt |
| | Front Radius rod to diff | 1 | TDUK-050 | \$ Kt |
| | Panhard rod bush kit (TDPR-004, 005, 014) | 1 | TDUK-051 | \$ Kt |
| | Panhard rod bush kit (TDPR-012, 016) - Diff end | 1 | TDUK-055 | \$ Kt |
| | Panhard rod bush kit (TDPR-012, 016) - Chassis end | 1 | TDUK-056 | \$ Kt |

| F | REAR INDIVIDUAL | C | OMPONENTS | |
|---|---|---|-----------|----------|
| | Panhard rod bush kit (TDPR-004, 005, 014) | 1 | TDUK-051 | \$ Kt |
| | Upper & Lower Trailing Arm bush kit | 2 | TDUK-052 | \$ Kt |
| | Panhard rod bush (TDPR-013) - Diff end | 1 | TDUK-055 | \$ Kt |
| | Panhard rod bush kit (TDPR-013) - Chassis end | 1 | TDUK-056 | \$ Kt |

| FRONT REPLACEMENT BUSHES (QTY PER SHOCK) | | | | | |
|--|-----------------------|---|-------|----|----|
| | Fits top & bottom pin | 4 | TW967 | \$ | Ea |

| REAR REPLACEMENT BUSHES (QTY PER SHOCK) | | | | | | |
|---|---------------------|---|----------|----|----|--|
| 8 | Fits top eyering | 1 | ADJ00191 | \$ | Ea | |
| 8 | Fits bottom eyering | 1 | 415024 | \$ | Ea | |



GQ/GU CAB CHASSIS (LEAF/LEAF) LIFT FRONT: 50MM | REAR: 50MM



2 Ea

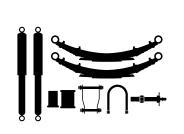
2 Ea Kt 1 2 Κt Kt

Kt

FRONT

FRONT SUSPENSION CHECK LIST

You need to order the following items for the front end of your vehicle.



| Shock Absorber | 2 | Ea |
|-----------------------------|---|----|
| Leaf Spring | 2 | Ea |
| Urethane bush kit | 1 | Kt |
| U-Bolt kit | 2 | Kt |
| Greaseable Shackle kit | 1 | Kt |
| Greaseable Pin kit | 1 | Kt |
| Steering Damper (Optional) | 1 | Ea |
| Offset King Pins (Optional) | 1 | Ea |
| | | |

| CONTENT | DESCRIPTION | E PART NO | RRF |
|----------------------|------------------------|-------------------------------|--------|
| | | Bellows Airbags (Optional) | 1 |
| | , I I ====== | Greaseable Pin kit | 1 |
| | | Greaseable Shackle kit | 1 |
| | | U-Bolt kit | 2 |
| | عبر | Urethane bush kit | 1 |
| 0 0 | | Leaf Spring | 2 |
| | | Shock Absorber | 2 |
| You need to or | der the following item | s for the rear end of your ve | hicle. |

REAR

REAR SUSPENSION CHECK LIST

| CONTENT | DESCRIPTION | QTY | PART NO | RRP | | | |
|----------------------------|--------------|-----|----------------|-------------|--|--|--|
| FOAM CELL - SHOCK ABSORBER | | | | | | | |
| | OE Height | 2 | FC41108 | | | | |
| | 50mm Lift | 2 | FC41113 | \$ Ea | | | |
| Ĭ | 40MM ADJUSTA | BI | E - SHOCK ABSO | RBER | | | |
| | OE Height | 2 | BM401108 | \$ Ea | | | |
| | 50mm Lift | 2 | BM401113 | ў Еа | | | |

| CONTENT | DESCRIPTION | QTY | PART NO | RRP | | | | |
|---------|----------------------------|-----|----------------|-------|--|--|--|--|
| F | FOAM CELL - SHOCK ABSORBER | | | | | | | |
| | 50mm Lift / 2" Lift | 2 | FC41404 | | | | | |
| | 75mm Lift / 3" Lift | 2 | FC41404/3 | \$ Ea | | | | |
| | 100mm Lift / 4" Lift | 2 | FC41404/4 | | | | | |
| I | 40MM ADJUSTA | ABL | E - SHOCK ABSC | RBER | | | | |
| 8 | 50mm Lift | 2 | BM401404 | \$ Ea | | | | |

| | LEAF SP | RIN | IGS | | |
|---|-----------------|-----|----------|----|----|
| | Up to Steel Bar | 1 | FS37-LH | \$ | Ea |
| | | 1 | FS37-RH | \$ | Ea |
| | Bar & Winch | 1 | FS37H-LH | \$ | Ea |
| | | 1 | FS37H-RH | \$ | Ea |
| Note: 1 Left hand and 1 right hand side leaf spring pack should be ordered | | | | | |

| | LEAF SPI | RIN | IGS | | |
|---|-----------------------------|-----|----------|----|----|
| | 0-300kg load | 2 | BPN-010 | \$ | Ea |
| | CONSTANT 300kg load | 2 | BPN-010H | \$ | Ea |
| | CONSTANT 500kg load | 1 | FS39M-LH | \$ | Ea |
| | | 1 | FS39M-RH | \$ | Ea |
| | CONSTANT GVM - Mine Spec | 1 | FS38M-LH | \$ | Ea |
| | | 1 | FS38M-RH | \$ | Ea |
| Note: 1 Left hand and 1 right hand side leaf spring pack should be ordered | | | | | |

| STEERING DAMPERS - EYE/EYE MOUNTING | | | | | | |
|-------------------------------------|--------------------|----|----------------|----|----|--|
| | Replacement damper | 1 | EXT5005 | \$ | Ea | |
| <u>~</u> ±. | Return to Center | 1 | SS5005-P/S | \$ | Ea | |
| STEE | RING DAMPERS - | ΡI | N/PIN MOUNTING | | | |
| | Replacement damper | 1 | EXT5613 | \$ | Ea | |
| ~~~~~~ ± | Return to Center | 1 | SS5613-P/S | \$ | Ea | |
| OE | 9 Stage Adjustable | 1 | SV5613 | \$ | Ea | |

| AIR ASSIST - BELLOWS | | | | | | | |
|---|--|---|----------|----|----|--|--|
| | Bellows Bag - 50mm lift | 1 | TDAA-110 | \$ | Kt | | |
| Note: Separate Air Assist components can be viewed on page 14. | | | | | | | |
| AIR ASS | AIR ASSIST - BELLOWS WIRELESS AIR SYSTEM | | | | | | |
| | Wireless Air System Suits Bellows Airbags | 1 | TDAS-001 | \$ | Kt | | |



NISSAN PATROL GQ/GU CAB CHASSIS (LEAF/LEAF) 02/1988 - 1997 EST. LIFT FRONT: 50MM | REAR: 50MM



| FRONT | | | | | | | |
|------------------|-------------|-----|---------|----|-----|--|--|
| CONTENT | DESCRIPTION | QTY | PART NO | | RRP | | |
| OFFSET KING PINS | | | | | | | |
| | 0.5 Degree | 1 | NAK-005 | \$ | Ea | | |
| | 0.75 Degree | 1 | NAK-075 | \$ | Ea | | |
| | 1.0 Degree | 1 | NAK-001 | \$ | Ea | | |

| REAR | | | | | | |
|---------|-------------|-----|---------|-----|--|--|
| CONTENT | DESCRIPTION | QTY | PART NO | RRP | | |
| | | | | | | |
| | | | | | | |
| | | | | | | |

| FRONT INDIVIDUAL COMPONENTS | | | | | | | |
|-----------------------------|------------------------------|---|----------|----|----|--|--|
| | Urethane Shackle bush kit | 1 | TDUK-011 | \$ | Kt | | |
| \cap | U-Bolt kit | 2 | TDUB-011 | \$ | Kt | | |
| | Greaseable Shackle kit | 1 | TDGS-357 | \$ | Kt | | |
| | Greaseable Pin kit | 1 | TDGP-667 | \$ | Kt | | |

| REAR INDIVIDUAL COMPONENTS | | | | | | |
|----------------------------|------------------------------|---|----------|----|----|--|
| | Urethane Shackle bush kit | 1 | TDUK-012 | \$ | Kt | |
| \cap | U-Bolt kit | 2 | TDUB-025 | \$ | Kt | |
| | Greaseable Shackle kit | 1 | TDGS-357 | \$ | Kt | |
| | Greaseable Pin kit | 1 | TDGP-667 | \$ | Kt | |

| FRONT REPLACEMENT BUSHES (QTY PER SHOCK) | | | | | |
|--|----------------------|---|----------|----|----|
| | Front top pin | 2 | TW959 | \$ | Ea |
| | Front bottom eyering | 1 | ADJ00191 | \$ | Ea |

| REAR REPLACEMENT BUSHES (QTY PER SHOCK) | | | | | | | |
|---|------------------|---|----------|----|----|--|--|
| | Rear bottom pin | 2 | TW959 | \$ | Ea | | |
| 8 | Rear top eyering | 1 | ADJ00191 | \$ | Ea | | |



PATROL GQ/GU CAB CHASSIS 1988-2016

(COIL/COIL)



1988-2016 EST. LIFT FRONT: 50MM | REAR: 50MM

FRONT FRONT SUSPENSION CHECK LIST You need to order the following items for the front end of your vehicle. Shock Absorber Ea Pr Coil Springs 1 Panhard Rod (Optional) Ea Castor Correction (Optional) Kt 1 Steering Damper (Optional) 1 Ea Offset King Pins (Optional) 1 Ea

| CONTENT | DESCRIPTION | QTY | PART NO | RRP | | | |
|----------------------------------|-----------------|-----|----------------|------|----|--|--|
| FOAM CELL - SHOCK ABSORBER | | | | | | | |
| | Up to 50mm Lift | 2 | FC41047 | \$ E | Еа | | |
| 40MM ADJUSTABLE - SHOCK ABSORBER | | | | | | | |
| | Up to 50mm Lift | 2 | BM401047 | \$ E | Еа | | |
| | 45MM ADJUSTA | ABL | E - SHOCK ABSO | RBER | | | |
| 8 | Only 50mm Lift | 2 | BMX1047/2 | \$ E | Ēa | | |
| | RALPH - | SH | OCK ABSORBER | | | | |
| | Up to 50mm Lift | 2 | TDR1047B | \$ E | Ēa | | |

| | COIL SPI | XIII | 163 | | | |
|------------------------------------|-----------------|------|----------|----|----|--|
| | Up to Steel Bar | 1 | TDC734L | \$ | Pr | |
| | Bar & Winch | 1 | TDC734HL | \$ | Pr | |
| | | | | | | |
| STEERING DAMPERS - GQ PIN/PIN ONLY | | | | | | |

| STEERING DAMPERS - GQ PIN/PIN ONLY | | | | | | | |
|------------------------------------|--------------------|-----|----------------|----|----|--|--|
| | Replacement damper | 1 | EXT5613 | \$ | Ea | | |
| <u></u> | Return to Center | 1 | SS5613-P/S | \$ | Ea | | |
| ••••• <u></u> | 9 Stage Adjustable | 1 | SV5613 | \$ | Ea | | |
| STE | ERING DAMPERS | - G | U PIN/PIN ONLY | | | | |
| | Replacement damper | 1 | EXT5000 | \$ | Ea | | |
| <u></u> | Return to Center | 1 | SS5000-P/S | \$ | Ea | | |
| Of | 9 Stage Adjustable | 1 | SV5000 | \$ | Ea | | |

| PANHARD RODS | | | | | |
|--------------|----------------|---|----------|----|----|
| ~ | Adjustable RHD | 1 | TDPR-004 | \$ | Ea |
| <u> </u> | Adjustable LHD | 1 | TDPR-014 | \$ | Ea |

| REAR | | | | | | | |
|---|--------------------------------|---|----|--|--|--|--|
| REAR SUSPENSION CHECK LIST | | | | | | | |
| You need to order the following items for the rear end of your vehicle. | | | | | | | |
| • • | Shock Absorber | 2 | Ea | | | | |
| | Coil Springs | 1 | Pr | | | | |
| | Panhard Rod (Optional) | 1 | Ea | | | | |
| II≾≾ | Coil Insert Airbags (Optional) | 1 | Kt | | | | |
| ii ss | | | | | | | |
| | | | | | | | |

| CONTENT | DESCRIPTION | QTY | PART NO | RRP | | | | |
|----------------------------|----------------------------------|-----|-----------------|-------|--|--|--|--|
| FOAM CELL - SHOCK ABSORBER | | | | | | | | |
| | Up to 50mm Lift | 2 | FC41206 | \$ Ea | | | | |
| | 40MM ADJUSTA | \ΒL | LE - SHOCK ABSO | RBER | | | | |
| | Up to 50mm Lift | 2 | BM401206 | \$ Ea | | | | |
| | 45MM ADJUSTABLE - SHOCK ABSORBER | | | | | | | |
| 8 | Only 50mm Lift | 2 | BMX1206/2 | \$ Ea | | | | |
| RALPH - SHOCK ABSORBER | | | | | | | | |
| | Up to 50mm Lift | 2 | TDR1206 | \$ Ea | | | | |

| COIL SPRINGS | | | | | |
|--------------|---------------------|---|-----------|----|----|
| | 0-300kg load | 1 | TDC749HL | \$ | Pr |
| | CONSTANT 300kg load | 1 | TDC749VHL | \$ | Pr |

| PANHARD RODS | | | | | |
|--------------|------------|---|----------|----|----|
| ~ | Adjustable | 1 | TDPR-005 | \$ | Ea |



GQ/GU CAB CHASSIS 1988-2016 EST. LIFT FRONT: 50MM | REAR: 50MM

(COIL/COIL)



| FRONT | | | | | | | |
|------------------|-------------|-----|---------|-----|----|--|--|
| CONTENT | DESCRIPTION | QTY | PART NO | RRP | | | |
| OFFSET KING PINS | | | | | | | |
| | 0.5 Degree | 1 | NAK-005 | \$ | Ea | | |
| | 0.75 Degree | 1 | NAK-075 | \$ | Ea | | |
| | 1.0 Degree | 1 | NAK-001 | \$ | Ea | | |

| REAR | | | | | | | |
|--------------------------|--|------|-----------------------|-----|----|--|--|
| CONTENT | DESCRIPTION | QTY | PART NO | RRP | | | |
| AIR ASSIST - COIL INSERT | | | | | | | |
| | Coil insert Airbags - 50mm Lift | 1 | TDAA-008 | \$ | Kt | | |
| Note: Sepa | arate Air Assist compone | ents | can be viewed on page | 14. | | | |
| AIR ASSIS | ST - COIL INSERT | WI | RELESS AIR SYS | ГЕМ | | | |
| | Wireless Air System Suits Coil Insert Airbags | 1 | TDAS-002 | \$ | Kt | | |

| CASTOR CORRECTION | | | | | |
|-------------------|----------|---|------------|----|----|
| | 2 Degree | 1 | TDUK-054/2 | \$ | Kt |

| F | FRONT INDIVIDUAL COMPONENTS | | | | | | |
|---|---|---|--------------|----|----|--|--|
| | Front Radius rod to Chassis | 1 | TDUK-041 | \$ | Kt | | |
| | Front Radius rod to diff | 1 | TDUK-050 | \$ | Kt | | |
| | Panhard rod bush kit (TDPR-004, 005, 014) | 1 | TDUK-051 | \$ | Kt | | |
| | 15mm Urethane Coil Springs spacer | 1 | TDUK-1734/15 | \$ | Ea | | |
| | 30mm Urethane Coil Springs spacer | 1 | TDUK-1734/30 | \$ | Ea | | |

| REAR INDIVIDUAL COMPONENTS | | | | | |
|----------------------------|---|---|--------------|----|----|
| | Panhard rod bush kit (TDPR-004, 005, 014) | 1 | TDUK-051 | \$ | Kt |
| | Trailing arm bush kit | 2 | TDUK-052 | \$ | Kt |
| 0 | 15mm Urethane Spring spacer | 1 | TDUK-1736/15 | \$ | Ea |
| | 30mm Urethane Spring spacer | 1 | TDUK-1736/30 | \$ | Ea |

| FRONT REPLACEMENT BUSHES (QTY PER SHOCK) | | | | | |
|--|-----------------------|---|-------|----|----|
| | Fits top & bottom pin | 4 | TW967 | \$ | Ea |

| REAR REPLACEMENT BUSHES (QTY PER SHOCK) | | | | | | |
|---|------------------|---|----------|----|----|--|
| | Fits top eyering | 1 | ADJ00191 | \$ | Ea | |
| 8 | Fits bottom eye | 1 | 415024 | \$ | Ea | |



(COIL/LEAF)


REAR: 50MM



FRONT

FRONT SUSPENSION CHECK LIST

You need to order the following items for the front end of your vehicle



| for the front end of your vehicle. | | | | | |
|------------------------------------|---|----|--|--|--|
| Shock Absorber | 2 | Ea | | | |
| Coil Springs | 1 | Pr | | | |
| Panhard Rod (Optional) | 1 | Ea | | | |
| Castor Correction (Optional) | 1 | Kt | | | |
| Steering Damper (Optional) | 1 | Ea | | | |
| Offset King Pins (Optional) | 1 | Ea | | | |
| | | | | | |

| REAR | | | | | | | |
|---------------------------------------|-------------------------------|-------|----|--|--|--|--|
| REAR SUSPENSION CHECK LIST | | | | | | | |
| You need to order the following items | s for the rear end of your ve | hicle | | | | | |
| | Shock Absorber | 2 | Ea | | | | |
| | Leaf Spring | 2 | Ea | | | | |
| | Urethane bush kit | 1 | Kt | | | | |
| | U-Bolt kit | 2 | Kt | | | | |
| | Greaseable Shackle kit | 1 | Kt | | | | |
| | Greaseable Pin kit | 1 | Kt | | | | |
| | Bellows Airbags (Optional) | 1 | Kt | | | | |

| CONTENT | DESCRIPTION | ΩTY | PART NO | RRP | |
|---------|------------------------|-----|----------------|----------|----|
| ı | FOAM CELL - SHO | CK | ABSORBER | | |
| | 50mm Lift / 2" Lift | 2 | FC41047 | | |
| | 75mm Lift / 3" Lift | 2 | FC41047/3 | \$ | Ea |
| | 100mm Lift / 4" Lift | 2 | FC41047/4 | | |
| | 40MM ADJUSTA | \BL | E - SHOCK ABSO | RBE | ER |
| ٥ | 50mm Lift / 2" Lift | 2 | BM401047 | <u>_</u> | Fa |
| | 75mm Lift / 3" Lift | 2 | BM401047/3 | \$ | ⊏a |
| • | 45MM ADJUSTA | \BL | E - SHOCK ABSO | RBE | ER |
| | 50mm Lift / 2" Lift | 2 | BMX1047/2 | | |
| 8 | 75mm Lift / 3" Lift | 2 | BMX1047/3 | \$ | Ea |
| | 100mm Lift / 4" Lift | 2 | BMX1047/4/5 | | |
| | RALPH - SHOCK ABSORBER | | | | |
| | Up to 50mm Lift | 2 | TDR1047B | \$ | Ea |

| CONTENT | DESCRIPTION | ğ | PART NO | RRP |
|---------|----------------------|----|----------------|-------|
| F | FOAM CELL - SHO | CK | ABSORBER | |
| | 50mm Lift / 2" Lift | 2 | FC41404 | |
| | 75mm Lift / 3" Lift | 2 | FC41404/3 | \$ Ea |
| | 100mm Lift / 4" Lift | 2 | FC41404/4 | |
| | 40MM ADJUSTA | BL | E - SHOCK ABSC | RBER |
| | Up to 50mm Lift | 2 | BM401404 | \$ Ea |
| P | 45MM ADJUSTA | BL | E - SHOCK ABSC | RBER |
| | 50mm Lift / 2" Lift | 2 | BMX1404/2 | |
| 8 | 75mm Lift / 3" Lift | 2 | BMX1404/3 | \$ Ea |
| | 100mm Lift / 4" Lift | 2 | BMX1404/4 | |
| | RALPH - | SH | OCK ABSORBER | |
| | Up to 50mm Lift | 2 | TDR1404 | \$ Ea |

| COIL SPRINGS | | | | | | |
|--------------|-----------------|---|----------|----|----|--|
| | Up to Steel Bar | 1 | TDC734L | \$ | Pr | |
| | Bar & Winch | 1 | TDC734HL | \$ | Pr | |

| CONSTANT 300kg load 2 BPN-010H \$ Ea CONSTANT 500kg load 1 FS39M-LH \$ Ea CONSTANT GVM - Mine Spec 1 FS38M-LH \$ Ea | | LEAF SPI | RIN | IGS | |
|---|--|---------------------|-----|----------|----------|
| CONSTANT 500kg load 1 | | 0-300kg load | 2 | BPN-010 | \$ Ea |
| CONSTANT 500kg load 1 FS39M-RH \$ Ea | | CONSTANT 300kg load | 2 | BPN-010H | \$ Ea |
| 1 FS39M-RH \$ Ea CONSTANT GVM - 1 FS38M-LH \$ Ea | | CONSTANT 500kg load | 1 | FS39M-LH | \$ Ea |
| Mine Spec | | | 1 | FS39M-RH | \$ Ea |
| Mine Spec 1 FS38M-RH \$ Ea | | CONSTANT GVM - | 1 | FS38M-LH | \$ Ea |
| | | | 1 | FS38M-RH | \$ Ea |

Note: 1 Left hand and 1 right hand side leaf spring pack should be ordered



GU CAB CHASSIS 1997 - 2016 LIFT FRONT: 50MM | REAR: 50MM

SV5000

\$

Ea

(COIL/LEAF)



| FRONT | | | | | | | |
|------------------------------------|--------------------|-----|------------|----|-----|--|--|
| CONTENT | DESCRIPTION | QTY | PART NO | | RRP | | |
| STEERING DAMPERS - GQ PIN/PIN ONLY | | | | | | | |
| - | Replacement damper | 1 | EXT5613 | \$ | Ea | | |
| <u>~</u> ± | return -to-Center | 1 | SS5613-P/S | \$ | Ea | | |
| ○ ◎ | 9 Stage Adjustable | 1 | SV5613 | \$ | Ea | | |
| STEERING DAMPERS - GU PIN/PIN ONLY | | | | | | | |
| - | Replacement damper | 1 | EXT5000 | \$ | Ea | | |
| <u></u> | return -to-Center | 1 | SS5000-P/S | \$ | Ea | | |

| REAR | | | | | | |
|---------|-------------|-----|---------|-----|--|--|
| CONTENT | DESCRIPTION | QTY | PART NO | RRP | | |

| PANHARD RODS | | | | | | |
|------------------|---------------------------------|---|----------|----|----|--|
| ~ | Adjustable panhard rod - RHD | 1 | TDPR-004 | \$ | Ea | |
| ~ _ | Adjustable panhard rod - LHD | 1 | TDPR-014 | \$ | Ea | |
| | | | | | | |
| OFFSET KING PINS | | | | | | |
| | 0.5 Degree | 1 | NAK-005 | \$ | Ea | |

9 Stage Adjustable

| 0.5 Degree | 1 | NAK-005 | \$ Ea |
|-------------|---|---------|----------|
| 0.75 Degree | 1 | NAK-075 | \$ Ea |
| 1.0 Degree | 1 | NAK-001 | \$ Ea |
| | | | |

| CASTOR CORRECTION | | | | | | |
|-------------------|----------|---|------------|----|----|--|
| | 2 Degree | 1 | TDUK-054/2 | \$ | Kt | |
| | 3 Degree | 1 | TDUK-054/3 | \$ | Kt | |

| AIR ASSIST - BELLOWS | | | | | | | |
|----------------------|---|-----|-----------------|----|----|--|--|
| | Bellows Bag - 50mm lift | 1 | TDAA-111 | \$ | Kt | | |
| Note: Sepa | Note: Separate Air Assist components can be viewed on page 14. | | | | | | |
| AIR ASS | IST - BELLOWS W | /IR | ELESS AIR SYSTI | ΞM | | | |
| | Wireless Air System Suits Bellows Airbags | 1 | TDAS-001 | \$ | Kt | | |

| FRONT INDIVIDUAL COMPONENTS | | | | | | | |
|-----------------------------|---|---|--------------|----|----|--|--|
| | Front Radius rod to Chassis | 1 | TDUK-041 | \$ | Kt | | |
| | Front Radius rod to diff | 1 | TDUK-050 | \$ | Kt | | |
| | Panhard rod bush kit (TDPR-004, 005, 014) | 1 | TDUK-051 | \$ | Kt | | |
| | 15mm Urethane Coil Springs spacer | 1 | TDUK-1734/15 | \$ | Ea | | |
| | 30mm Urethane Coil Springs spacer | 1 | TDUK-1734/30 | \$ | Ea | | |

| REAR INDIVIDUAL COMPONENTS | | | | | | | |
|----------------------------|------------------------------|---|----------|----|----|--|--|
| | Urethane Shackle bush kit | 1 | TDUK-012 | \$ | Kt | | |
| \cap | U-Bolt kit | 2 | TDUB-023 | \$ | Kt | | |
| | Greaseable Shackle kit | 1 | TDGS-357 | \$ | Kt | | |
| | Greaseable Pin kit | 1 | TDGP-667 | \$ | Kt | | |

| FRONT REPLACEMENT BUSHES (QTY PER SHOCK) | | | | | | | |
|--|-----------------------|---|-------|----|----|--|--|
| | Fits top & bottom pin | 4 | TW967 | \$ | Ea | | |

| REAR REPLACEMENT BUSHES (QTY PER SHOCK) | | | | | | |
|---|------------------|---|----------|----|----|--|
| 8 | Fits top eyering | 1 | ADJ00191 | \$ | Ea | |
| | Fits bottom pin | 2 | TW959 | \$ | Ea | |



PATROL Y62 - WITHOUT HYDRAULIC BODY MOTION CONTROL

FRONT: 40MM | REAR: 40MM

Across the World

FRONT FRONT SUSPENSION CHECK LIST You need to order the following items for the front end of your vehicle. Assembled struts 2 Ea OR Struts 2 Ea Coil Springs 1 Pr

| 8 8 | 1100 | | Strut Top (Optional) | 2 | Ea |
|---------|---|-------|------------------------------|---------|-----|
| CONTENT | DESCRIPTION | QTY | PART NO | RR | P |
| А | SSEMBLED STRU | TS | - FOAM CELL | | |
| Assembl | ed struts are made up of | : 1 x | strut, 1 x coil 1 x strut to | р | |
| | Up to Steel Bar - 40mm lift | 2 | NIS-062/02 | \$ | Ea |
| | With Steel Bar & Winch - 40mm lift | 2 | NIS-062/03 | \$ | Ea |
| | ASSEMBLED ST | RU | TS - 40MM ADJUS | TAB | LE |
| .4. | Assembled struts are m | ade | up of: 1 x strut, 1 x coil 1 | x strut | top |
| | Up to Steel Bar - 40mm lift | 2 | NIS-062/07 | \$ | Ea |
| # | With Steel Bar & Winch - 40mm lift | 2 | NIS-062/08 | \$ | Ea |
| - | ASSEMBLED ST | RU | TS - 45MM ADJUS | TAB | LE |
| | Assembled struts are m | ade | up of: 1 x strut, 1 x coil 1 | x strut | top |
| | Up to Steel Bar - 40mm lift | 2 | NIS-062/10 | \$ | Ea |
| | With Steel Bar & Winch - 40mm lift | 2 | NIS-062/11 | \$ | Ea |
| | STRUT - FO | ΑM | CELL | | |
| _ | Up to 40mm Lift - Strut Only/ No Coil/ No Strut top | 2 | FC404750 | \$ | Ea |
| Ī | STRUT - | 40ľ | MM ADJUSTABLE | | |
| 1 | Up to 40mm Lift - Strut Only/ No Coil/ No Strut top | 2 | BM404750 | \$ | Ea |
| Ţ | STRUT - | 45I | MM ADJUSTABLE | | |
| 0 | Up to 40mm Lift - Strut Only/ No Coil/ No Strut top | 2 | BMX454750 | \$ | Ea |
| BMX4 | 54750 (45mm Adjustable | e Str | rut) must only be used | | |

with either TDC791L or TDC791HL coil springs

| REAR | | | | | | | | |
|---|--------------------------------|-----|----|--|--|--|--|--|
| REAR SUSPENSION CHECK LIST | | | | | | | | |
| You need to order the following items for the rear end of your vehicle. | | | | | | | | |
| | Shock Absorber | 2 | Ea | | | | | |
| | Coil Springs | 1 | Pr | | | | | |
| | Coil Insert Airbags (Optional) | 2 E | Kt | | | | | |

| C | ONTENT | DESCRIPTION | QTY | PART NO | RRP | | | | |
|---|----------------------------|-----------------|-----|----------------|-------|--|--|--|--|
| | FOAM CELL - SHOCK ABSORBER | | | | | | | | |
| | | Up to 40mm Lift | 2 | FC41220 | \$ Ea | | | | |
| | | 40MM ADJUSTA | BL | E - SHOCK ABSO | RBER | | | | |
| | | Up to 40mm Lift | 2 | BM401220 | \$ Ea | | | | |
| | | 45MM ADJUSTA | BL | E - SHOCK ABSO | RBER | | | | |
| | | Up to 40mm Lift | 2 | BMX1220/2 | \$ Ea | | | | |



Y62 - WITHOUT HYDRAULIC BODY MOTION CONTROL 2013 ON

EST. LIFT FRONT: 40MM | REAR: 40MM

| FRONT | | | | | | | | |
|--------------|--|----|----------|-----|----|--|--|--|
| CONTENT | DESCRIPTION | ۵T | PART NO | RRP | | | | |
| COIL SPRINGS | | | | | | | | |
| | Up to Steel Bar - OE Height | 1 | TDC1092 | \$ | Pr | | | |
| | With Bar & Winch - OE Height | 1 | TDC1093 | \$ | Pr | | | |
| | Up to Steel Bar - 40mm lift | 1 | TDC790L | \$ | Pr | | | |
| WVVV | With Bar & Winch - 40mm lift | 1 | TDC790HL | \$ | Pr | | | |
| | Up to Steel Bar - 40mm lift / BMX only | 1 | TDC791L | \$ | Pr | | | |
| | With Bar & Winch - 40mm lift / BMX only | 1 | TDC791HL | \$ | Pr | | | |

| REAR | | | | | | | | |
|--------------|--------------------------------|-----|----------|-----|----|--|--|--|
| CONTENT | DESCRIPTION | QTY | PART NO | RRP | | | | |
| COIL SPRINGS | | | | | | | | |
| | 0-200kg load OE Height | 1 | TDC1094 | \$ | Pr | | | |
| MIAAAA | 0-120kg load | 1 | TDC795 | \$ | Pr | | | |
| | CONSTANT 120kg - 300kg load | 1 | TDC795L | \$ | Pr | | | |
| | CONSTANT 300kg load | 1 | TDC795HL | \$ | Pr | | | |

| AIR ASSIST - COIL INSERT | | | | | | |
|--|---------------------------------|---|----------|----|----|--|
| | Coil Insert bag - OEM Height | 1 | TDAA-022 | \$ | Kt | |
| | Coil Insert bag - 40mm lift | 1 | TDAA-023 | \$ | Kt | |
| Note: Separate Air Assist components can be viewed on page 14. | | | | | | |

| F | RONT INDIVIDUAL | _ C | OMPONENTS | |
|------|-----------------|-----|-----------|----------|
| ·L·O | Strut Top | 2 | NIS-062 | \$ Ea |

| AIR ASSIST - COIL INSERT WIRELESS AIR SYSTEM | | | | | | |
|--|--|---|----------|----|----|--|
| | Wireless Air System Suits Coil Insert Airbags | 1 | TDAS-002 | \$ | Kt | |

| FRONT REPLACEMENT BUSHES (QTY PER SHOCK) | | | | | |
|--|----------------------|---|----------|----|----|
| | Front bottom eyering | 1 | 4WAY-002 | \$ | Ea |

| REAR REPLACEMENT BUSHES (QTY PER SHOCK) | | | | | | |
|---|---------------------|---|------------|----|----|--|
| | Fits top pin-upper | 1 | RETAINER-W | \$ | Ea | |
| | Fits top pin-lower | 1 | RETAINER-X | \$ | Ea | |
| Ť | Fits bottom eyering | 1 | ADJ27805 | \$ | Ea | |



PATROL Y62 - WITH HYDRAULIC BODY MOTION CONTROL 2013 ON EST. LIFT FRONT: 40MM | REAR: 40MM



COMING SOON

| FRONT | | | | | | | |
|--------------|---------------------------------|-----|----------|----|-----|--|--|
| CONTENT | DESCRIPTION | QTY | PART NO | | RRP | | |
| COIL SPRINGS | | | | | | | |
| | Up to Steel Bar - OE Height | 1 | TDC1092 | \$ | Pr | | |
| MIAAAA | With Bar & Winch - OE Height | 1 | TDC1093 | \$ | Pr | | |
| | Up to Steel Bar - 40mm lift | 1 | TDC790L | \$ | Pr | | |
| | With Bar & Winch - 40mm lift | 1 | TDC790HL | \$ | Pr | | |

| REAR | | | | | | |
|--------------|--------------------------------|-----|----------|----|-----|--|
| CONTENT | DESCRIPTION | QTY | PART NO | | RRP | |
| COIL SPRINGS | | | | | | |
| | 0-200kg load OE Height | 1 | TDC1094 | \$ | Pr | |
| MIAAAA | 0-120kg load | 1 | TDC795 | \$ | Pr | |
| | CONSTANT 120kg - 300kg load | 1 | TDC795L | \$ | Pr | |
| | CONSTANT 300kg load | 1 | TDC795HL | \$ | Pr | |

| AIR ASSIST - COIL INSERT | | | | | |
|---|---------------------------------|---|----------|----|----|
| | Coil Insert bag - OEM Height | 1 | TDAA-022 | \$ | Kt |
| | Coil Insert bag - 40mm lift | 1 | TDAA-023 | \$ | Kt |
| Note: Separate Air Assist components can be viewed on page 14. | | | | | |

| AIR ASSIST - COIL INSERT WIRELESS AIR SYSTEM | | | | | | |
|--|--|---|----------|----|----|--|
| | Wireless Air System Suits Coil Insert Airbags | 1 | TDAS-002 | \$ | Kt | |

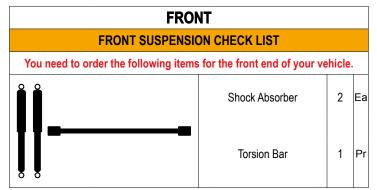
INSTALLATION NOTE

Changing coil springs in vehicles fitted with HBMC requires the factory Nissan hydraulic suspension system to be reset.

Refer to Nissan or to a qualified specialist in regard to this service and cost.







| REAR | | | | | | | |
|---------------------------------------|---|---|----|--|--|--|--|
| REAR SUSPENSIO | REAR SUSPENSION CHECK LIST | | | | | | |
| You need to order the following items | You need to order the following items for the rear end of your vehicle. | | | | | | |
| ÌÌ₹₹ | Shock Absorber | 2 | Ea | | | | |
| | Coil Springs | 1 | Pr | | | | |

| CONTENT | DESCRIPTION | QTY | PART NO | RRP | | | |
|---------|-------------------------------|-----|---------------|-------|--|--|--|
| NIT | NITROGEN GAS - SHOCK ABSORBER | | | | | | |
| | Up to 30mm Lift | 2 | BD2057T | \$ Ea | | | |
| | FOAM CEL | | SHOCK ABSORBE | ĒR | | | |
| 8 | Up to 30mm Lift | 2 | FC42057B | \$ Ea | | | |

| CONTENT | DESCRIPTION | QTY | PART NO | RRP | | | | |
|---------|-------------------------------|-----|----------------|-------|--|--|--|--|
| NIT | NITROGEN GAS - SHOCK ABSORBER | | | | | | | |
| | Up to 30mm Lift | 2 | BD1388T | \$ Ea | | | | |
| | FOAM CEL | L - | SHOCK ABSORBE | ER . | | | | |
| | Up to 30mm Lift | 2 | FC41388 | \$ Ea | | | | |
| | 40MM ADJUSTA | AΒΙ | E - SHOCK ABSO | RBER | | | | |
| Ç | Up to 30mm Lift | 2 | BM401388 | \$ Ea | | | | |

| TORSION BARS | | | | | | |
|---|-------------|---|-----------|----|----|--|
| - | 26mm/1232mm | 1 | 4WTB-1458 | \$ | Pr | |
| Adjust torsion bars after fitting shocks - Ensure a minimum of 60mm droop is maintained. | | | | | | |

| COIL SPRINGS | | | | | | |
|--------------|-----------------------------------|---|---------|----|----|--|
| MIAAAA | 0-300kg load | 1 | TDC739 | \$ | Pr | |
| | 0-300kg load CONSTANT 300kg load | 1 | TDC739H | \$ | Pr | |

| FRONT REPLACEMENT BUSHES (QTY PER SHOCK) | | | | | | | |
|--|---------------------|---|--------|----|----|--|--|
| | Front top pin | 2 | TW959 | \$ | Ea | | |
| | Fits bottom eyering | 1 | 412772 | \$ | Ea | | |

| REAR REPLACEMENT BUSHES (QTY PER SHOCK) | | | | | | | |
|---|------------------------------|---|--------|----|----|--|--|
| | Fits top & bottom eyering | 2 | 404702 | \$ | Ea | | |



FRONT SUSPENSION CHECK LIST You need to order the following items for the front end of your vehicle. Assembled struts 2 Ea OR Struts 2 Ea Coil Springs 1 Pr Strut Top (Optional) 2 Ea

| CONTENT | DESCRIPTION | QΤΥ | PART NO | RRP | | |
|----------|--|--------------------|------------------------------|-------------|--|--|
| A | SSEMBLED STRU | TS | - FOAM CELL | | | |
| Assemble | ed struts are made up of | :1 x | strut, 1 x coil 1 x strut to | рр | | |
| | No Accessories | 1 | DOD-003-LH | | | |
| | - 50mm lift | 1 | DOD-003-RH | \$ Ea | | |
| _ | Bar / Bar & Winch | 1 | DOD-004-LH | 6 5- | | |
| ** | - 50mm lift | 1 | DOD-004-RH | \$ Ea | | |
| 3 | ASSEMBLED ST | RU | TS - 40MM ADJUS | STABLE | | |
| • | Assembled struts are made up of: 1 x strut, 1 x coil 1 x strut top | | | | | |
| | No Accessories - 50mm lift | 1 | DOD-001-LH | -\$ Ea | | |
| Ū | | 1 | DOD-001-RH | -\$ Ea | | |
| | Bar / Bar & Winch - 50mm lift | 1 | DOD-002-LH | -\$ Ea | | |
| | | 1 | DOD-002-RH | Ф Еа | | |
| | STRUT - FO | ΑM | CELL | | | |
| Ī | Up to 50mm Lift - Strut Only/ No Coil/ No Strut top | 2 | FC404927 | \$ Ea | | |
| I | STRUT - | STRUT - 40MM ADJUS | | | | |
| | Up to 50mm Lift - Strut Only/ No Coil/ No Strut top | 2 | BM404927 | \$ Ea | | |

| I | - Strut Only/ No Coil/ No Strut top | 2 | BM404927 | \$ | Ea | | |
|------------------------------------|---|------------------------|---|---------|----|--|--|
| COIL SPRINGS | | | | | | | |
| | No Accessories - 50mm lift | 1 | TDC1024 | \$ | Pr | | |
| | Bar & Bar & Winch - 50mm lift | 1 | TDC1025 | \$ | Pr | | |
| The RA Fitting a To estimate | M WARLOCK comes star ough Dog Suspension lif d 25mm (1") additional | ndaı t kit lift, | d with a 25mm (1") lift. to this vehicle will give not the advertised 50m | an n | | | |

| REAR | | | | | | | | | |
|---|--------------------------------|---|----|--|--|--|--|--|--|
| REAR SUSPENSION | REAR SUSPENSION CHECK LIST | | | | | | | | |
| You need to order the following items for the rear end of your vehicle. | | | | | | | | | |
| | Shock Absorber | 2 | Ea | | | | | | |
| | Coil Springs | 1 | Pr | | | | | | |
| | Sway bar bracket | 1 | Ea | | | | | | |
| ∣ II≾≾ | Panhard Rod (Optional) | 1 | Ea | | | | | | |
| | Coil Insert Airbags (Optional) | 1 | Kt | | | | | | |

| CONTENT | DESCRIPTION | QTY | PART NO | RRP |
|---------|-----------------|-----|----------------|-------|
| F | FOAM CELL - SHO | CK | ABSORBER | |
| ° | Up to 50mm Lift | 2 | FC43033 | \$ Ea |
| | 40MM ADJUSTA | λBI | E - SHOCK ABSO | RBER |
| | Up to 50mm Lift | 2 | BM403033 | \$ Ea |

| PANHARD RODS | | | | | | |
|--------------|---|------------|---|----------|----|----|
| | · | Adjustable | 1 | TDPR-026 | \$ | Ea |
| | | Adjustable | I | 1DPR-026 | Ф | |

| COIL SPRINGS | | | | | | |
|--------------|--|-----|-----------------------|-----|----|--|
| | 0-300kg load | 1 | TDC1026 | \$ | Pr | |
| | CONSTANT 300kg load | 1 | TDC1027 | \$ | Pr | |
| | CONSTANT 500kg load | 1 | TDC1028 | \$ | Pr | |
| | AIR ASSIST - C | OI | L INSERT | | | |
| | Coil Insert bag - OEM Height | 1 | TDAA-024 | \$ | Kt | |
| | Coil Insert bag - 50mm lift | 1 | TDAA-025 | \$ | Kt | |
| Note: Sepa | arate Air Assist compone | nts | can be viewed on page | 14. | | |
| AIR ASSIS | ST - COIL INSERT | WI | RELESS AIR SYS | ГЕМ | | |
| | Wireless Air System Suits Coil Insert Airbags | 1 | TDAS-002 | \$ | Kt | |

| FRONT INDIVIOUAL COMPONENTS | | | | | | |
|-----------------------------|-----------|---|----------|----|----|--|
| 1 | Strut Top | 2 | DOD-4927 | \$ | Ea | |

| REAR INDIVDUAL COMPONENTS | | | | | | |
|---------------------------|--|---|----------|----|----|--|
| ○ • ○ • | Swaybar relocation bracked - Must be fitted | 1 | TDSP-021 | \$ | Ea | |

GVM UPGRADE



RAM 1500 - DS

'QUAD CAB' (EXPRESS) - 2017 ON 'CREW CAB' (EXPRESS, WARLOCK, LARAMIE) - 2017 ON 3450_{KG*}

3889_{KG*}



WHAT YOU GET:

- EXTRA PAYLOAD UP TO 439KG
- UPGRADED SUSPENSION
- IMPROVED HANDLING & LOAD CARRYING

| VEHICLE SPECIFICATIONS | | | | | | |
|---|--------------------|-----------|--|--|--|--|
| DESCRIPTION | ORIGINAL EQUIPMENT | TOUGH DOG | | | | |
| FRONT AXLE RATING | 1769KG | 1769KG | | | | |
| REAR AXLE RATING | 1769KG | 2120KG | | | | |
| GROSS VEHICLE MASS (GVM) | 3450KG | 3889KG | | | | |
| TOWING CAPACITY (BRAKED) | 4500KG | 4500KG | | | | |
| GROSS COMBINED MASS (GCM) | 7237KG | 7237KG | | | | |
| Payload increase is based on model variant. | | | | | | |

TOUGH DOG GVM UPGRADES CAN ONLY BE ORDERED THROUGH A TOUGH DOG APPROVED GVM DEALER

'QUAD CAB' (EXPRESS) - 2017 ON

'CREW CAB' (EXPRESS, WARLOCK, LARAMIE) - 2017 ON

| DESCRIPTION | GVM UPGRADE | PART NO | RRP |
|---|-------------|-----------|-----|
| FRONT: NO ACCESSORIES REAR: 200KG MIN. LOAD | 3889KG | TDGVM-054 | |



LOGIN INTO THE DEALER PORTAL TO START YOUR GVM ORDER!

WWW.TOUGHDOG.COM.AU/DEALER/PORTALHOME



FRONT FRONT SUSPENSION CHECK LIST You need to order the following items for the front end of your vehicle. Assembled struts 2 Ea OR Struts 2 Ea Coil Springs 1 Pr Strut Top (Optional) 2 Ea

| CONTENT | DESCRIPTION | QTY | PART NO | R | RP |
|----------|---|-------|------------------------------|--------|--------|
| A | SSEMBLED STRU | TS | - FOAM CELL | | |
| Assemble | ed struts are made up of | : 1 x | strut, 1 x coil 1 x strut to | ор | |
| | No Accessories - 50mm lift | 1 | DOD-007 | \$ | Ea |
| * | With Bar & Winch - 50mm lift | 1 | DOD-008 | \$ | Ea |
| 3 | ASSEMBLED ST | RU | TS - 40MM ADJUS | STAI | BLE |
| • | Assembled struts are m | ade | up of: 1 x strut, 1 x coil 1 | x stru | ıt top |
| 8 | No Accessories - 50mm lift | 1 | DOD-005 | \$ | Ea |
| | With Bar & Winch - 50mm lift | 1 | DOD-006 | \$ | Ea |
| | STRUT - FO | ΑN | CELL | | |
| I | Up to 50mm Lift - Strut Only/ No Coil/ No Strut top | 2 | FC404933 | \$ | Ea |
| Ī | STRUT - | 40I | MM ADJUSTABLE | | |
| Ţ | Up to 50mm Lift - Strut Only/ No Coil/ No Strut top | 2 | BM404933 | \$ | Ea |

| | STRUT - 40MM ADJUSTABLE | | | | | |
|---------------|---|-----|----------|----|----|--|
| | Up to 50mm Lift - Strut Only/ No Coil/ No Strut top | 2 | BM404933 | \$ | Ea | |
| | | | | | | |
| | COIL SPI | RIN | IGS | | | |
| | No Accessories - 50mm lift | 1 | TDC1050 | \$ | Pr | |
| WVVV V | With Bar & Winch - 50mm lift | 1 | TDC1051 | \$ | Pr | |
| | | | | | | |

| REAR | | | | | |
|--------------------------------------|--------------------------------|--------|----|--|--|
| REAR SUSPENSION | ON CHECK LIST | | | | |
| You need to order the following item | s for the rear end of your ve | hicle. | | | |
| | Shock Absorber | 2 | Ea | | |
| Ⅲ ≹≹∭ | Coil Springs | 1 | Pr | | |
| | Sway bar bracket | 1 | Ea | | |
| ∣ II ≾ ≾ | Panhard Rod (Optional) | 1 | Ea | | |
| | Coil Insert Airbags (Optional) | 1 | Kt | | |

| CONTENT | DESCRIPTION | QTY | PART NO | RRP | | |
|----------------------------|-----------------|-----|-----------------|-------|--|--|
| FOAM CELL - SHOCK ABSORBER | | | | | | |
| | Up to 50mm Lift | 2 | FC43042 | \$ Ea | | |
| | 40MM ADJUSTA | λBI | LE - SHOCK ABSO | RBER | | |
| 8 | Up to 50mm Lift | 2 | BM403042 | \$ Ea | | |

| PANHARD RODS | | | | | |
|---------------|------------|---|----------|----|----|
| · | Adjustable | 1 | TDPR-026 | \$ | Ea |

| COIL SPRINGS | | | | | |
|--------------|---------------------|---|---------|----|----|
| | 0-300kg load | 1 | TDC1052 | \$ | Pr |
| | CONSTANT 300kg load | 1 | TDC1053 | \$ | Pr |
| | CONSTANT 500kg load | | TDC1054 | \$ | Pr |

| AIR ASSIST - COIL INSERT | | | | | |
|---------------------------|--|-----|-----------------------|-----|----|
| | Coil Insert bag - OEM Height | 1 | TDAA-027 | \$ | Kt |
| | Coil Insert bag - 50mm lift | 1 | TDAA-028 | \$ | Kt |
| Note: Sepa | arate Air Assist compone | nts | can be viewed on page | 14. | |
| AIR ASSIS | ST - COIL INSERT | WI | RELESS AIR SYS | ГЕМ | |
| | Wireless Air System Suits Coil Insert Airbags | 1 | TDAS-002 | \$ | Kt |
| REAR INDIVDUAL COMPONENTS | | | | | |
| | Swaybar relocation bracket - Must be fitted | 1 | TDSP-026 | \$ | Ea |

| F | RONT INDIVDUAL | C | OMPONENTS | |
|----|----------------|---|-----------|----------|
| 10 | Strut Top | 2 | DOD-4933 | \$ Ea |

GVM UPGRADE



RAM 1500 - DT
DT SERIES (LARAMIE, BIG HORN) - NON AIR SUSPENSION - 2019 ON

3450_{KG*}

4000_{KG*}



WHAT YOU GET:

- EXTRA PAYLOAD UP TO **550KG**
- UPGRADED SUSPENSION
- IMPROVED HANDLING & LOAD CARRYING

| VEHICLE SPECIFICATIONS | | | | | |
|---------------------------|--------------------|-----------|--|--|--|
| DESCRIPTION | ORIGINAL EQUIPMENT | TOUGH DOG | | | |
| FRONT AXLE RATING | 1769KG | 1769KG | | | |
| REAR AXLE RATING | 1860KG | 2231KG | | | |
| GROSS VEHICLE MASS (GVM) | 3450KG | 4000KG | | | |
| TOWING CAPACITY (BRAKED) | 4500KG | 4500KG | | | |
| GROSS COMBINED MASS (GCM) | 7713KG | 7713KG | | | |

| TOUGH DOG GVM UPGRADES CAN ONLY BE ORDERED THROUGH A TOUGH DOG APPROVED GVM DEALER | | | | | |
|--|-------------|-----------|-----|--|--|
| DT SERIES (LARAMIE, BIG HORN) - NON AIR SUSPENSION - 2019 ON | | | | | |
| DESCRIPTION | GVM UPGRADE | PART NO | RRP | | |
| FRONT: NO ACCESSORIES REAR: 300KG MIN. LOAD | 4000KG | TDGVM-074 | | | |



LOGIN INTO THE DEALER PORTAL TO START YOUR GVM ORDER!

WWW.TOUGHDOG.COM.AU/DEALER/PORTALHOME



2014 - 2019 EST. LIFT FRONT: 40MM | REAR: 40MM



FRONT FRONT SUSPENSION CHECK LIST You need to order the following items for the front end of your vehicle. Shock Absorber Coil Springs 1 Pr Swaybar Link 1 Ea Steering Dampers (Optional) 1 Ea

| REAR | | | | | | | |
|---|----------------------------|---|----|--|--|--|--|
| REAR SUSPENSION CHECK LIST | | | | | | | |
| You need to order the following items for the rear end of your vehicle. | | | | | | | |
| | Shock Absorber | 2 | Ea | | | | |
| | Coil Springs | 1 | Pr | | | | |
| Ⅲ ≥ ≥ ≥ ⋅ · · · · · · · · · · · · · · · · · · · | Swaybar Link | 1 | Ea | | | | |
| II≾≾ | Bellows Airbags (Optional) | 1 | Kt | | | | |
| 88 | | | | | | | |

Note: The development of this kit was completed on a ASV converted vehicle.

Part number BMX3506 must be used to limit suspension droop due to sterring pitman arm contacting sway bar link.

Do not use Part number BMX3509 if steering box/pitman arm is mounted on the R/H Side chassis rail.

| CONTENT | DESCRIPTION | QTY | PART NO | RRP | | | |
|----------------------------------|-----------------|-----|---------|------|--|--|--|
| 45MM ADJUSTABLE - SHOCK ABSORBER | | | | | | | |
| | Up to 40mm Lift | 2 | BMX3506 | \$ E | | | |

Front lower shock mount is only partially welded from factory. It is required that a full weld around the entire mount is completed to avoid failure.

| CONTENT | DESCRIPTION | ΩTY | PART NO | RRP |
|---------|-----------------|-----|--------------|-------|
| 45MN | MADJUSTABLE - | SH | OCK ABSORBER | |
| | Up to 40mm Lift | 2 | BMX3504 | \$ Ea |

| COIL SPRINGS | | | | | |
|--------------|-----------|---|---------|----|----|
| | 40mm lift | 1 | TDC1032 | \$ | Pr |

| STEERING DAMPERS | | | | | |
|------------------|---------------------------|---|------------|----|----|
| <u>~</u> ±_ | Return to Center damper | 1 | SS5930-P/S | \$ | Ea |
| O(1990) | 9 Stage adjustable damper | 1 | SV5930 | \$ | Ea |

| COIL SPRINGS | | | | | |
|--------------|-----------------------------------|---|---------|----|----|
| MILLAAAA | 0-400kg load | 1 | TDC1033 | \$ | Pr |
| | 0-400kg load CONSTANT 400kg load | 1 | TDC1034 | \$ | Pr |

| AIR ASSIST - BELLOWS | | | | | |
|----------------------|------------------------------------|---|----------|----|----|
| 22 | Bellows airbag kit - OEM Height | 1 | TDAA-127 | \$ | Kt |
| | Bellows airbag kit - 50mm Lift | 1 | TDAA-128 | \$ | Kt |

| AIR ASSIST - BELLOWS WIRELESS AIR SYSTEM | | | | | | |
|--|--|---|----------|----|----|--|
| | Wireless Air System Suits Bellows Airbags | 1 | TDAS-001 | \$ | Kt | |

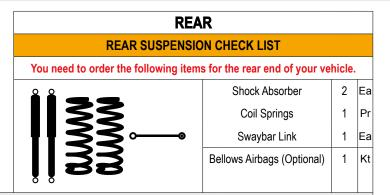
| FRONT INDIVIDUAL COMPONENTS | | | | | | |
|-----------------------------|-----------------------------------|---|----------|----|----|--|
| | Swaybar Links | 1 | TDSP-024 | \$ | Ea | |
| | Required for all lifted vehicles. | | | | | |

| REAR INDIVIDUAL COMPONENTS | | | | | | |
|-----------------------------------|---------------|---|----------|----|----|--|
| | Swaybar Links | 1 | TDSP-022 | \$ | Ea | |
| Required for all lifted vehicles. | | | | | | |





FRONT FRONT SUSPENSION CHECK LIST You need to order the following items for the front end of your vehicle. Shock Absorber 2 Ea Coil Springs 1 Pr Steering Dampers (Optional) 1 Ea



Note: The development of this kit was completed on a ASV converted vehicle. Part number BMX3509 must be used if steering box is mounted on the LH chassis rail only.

| CONTENT | DESCRIPTION | QTY | PART NO | RRP | | | |
|---|-----------------|-----|---------|-------|--|--|--|
| 45MM ADJUSTABLE - SHOCK ABSORBER | | | | | | | |
| | Up to 40mm Lift | 2 | BMX3509 | \$ Ea | | | |
| Front lower shock mount is only partially welded from factory. It is required that a full weld around the entire mount is completed to avoid failure. | | | | | | | |

| CONTENT | DESCRIPTION | QTY | PART NO | | RRP | | | |
|---------|----------------------------------|-----|---------|----|-----|--|--|--|
| 45MN | 45MM ADJUSTABLE - SHOCK ABSORBER | | | | | | | |
| | Up to 40mm Lift | 2 | BMX3510 | \$ | Ea | | | |

| COIL SPRINGS | | | | | | | |
|--------------|-----------|---|---------|----|----|--|--|
| | 40mm lift | 1 | TDC1032 | \$ | Pr | | |

| COIL SPRINGS | | | | | | |
|--------------|-----------------------------------|---|---------|----|----|--|
| MIAAAA | 0-400kg load | 1 | TDC1033 | \$ | Pr | |
| | 0-400kg load CONSTANT 400kg load | 1 | TDC1034 | \$ | Pr | |

| STEERING DAMPERS | | | | | |
|------------------|---------------------------|---|------------|----|----|
| <u> </u> | Return to Center damper | 1 | SS5930-P/S | \$ | Ea |
| ○ € | 9 Stage adjustable damper | 1 | SV5930 | \$ | Ea |

| AIR ASSIST - BELLOWS | | | | | | | |
|----------------------|---|-----|----------------|----|----|--|--|
| | Bellows airbag kit - OEM Height | 1 | TDAA-127 | \$ | Kt | | |
| | Bellows airbag kit - 50mm Lift | 1 | TDAA-128 | \$ | Kt | | |
| Note: Sepa | Note: Separate Air Assist components can be viewed on page 14. | | | | | | |
| AIR ASS | IST - BELLOWS W | /IR | ELESS AIR SYST | ЕМ | | | |
| | Wireless Air System Suits Bellows Airbags | 1 | TDAS-001 | \$ | Kt | | |

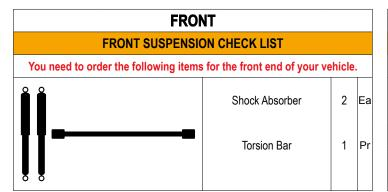
| REAR INDIVIDUAL COMPONENTS | | | | | | | |
|-----------------------------------|---------------|---|----------|----|----|--|--|
| О | Swaybar Links | 1 | TDSP-029 | \$ | Ea | | |
| Required for all lifted vehicles. | | | | | | | |



SSANGYONG MUSSO (INC SPORT UTE)

08/1996-2007 EST. LIFT FRONT: 35MM | REAR: 35MM





| REAR | | | | | | | |
|---|----------------|---|----|--|--|--|--|
| REAR SUSPENSION CHECK LIST | | | | | | | |
| You need to order the following items for the rear end of your vehicle. | | | | | | | |
| | Shock Absorber | 2 | Ea | | | | |
| | Coil Springs | 1 | Pr | | | | |

| CONTENT | DESCRIPTION | QTY | PART NO | RR | P | | |
|-------------------------------|-----------------|-----|---------|----|----|--|--|
| NITROGEN GAS - SHOCK ABSORBER | | | | | | | |
| | Up to 35mm Lift | 2 | BD2057T | \$ | Ea | | |

| DESCRIPTION | QTY | PART NO | RRP | | | | |
|----------------------------------|--|--|--|--|--|--|--|
| NITROGEN GAS - SHOCK ABSORBER | | | | | | | |
| OE Height | 2 | BD1104T | \$ Ea | | | | |
| Up to 35mm Lift | 2 | BD1105T | р са | | | | |
| 40MM ADJUSTABLE - SHOCK ABSORBER | | | | | | | |
| OE Height | 2 | BM401104 | ¢ [0 | | | | |
| Up to 35mm Lift | 2 | BM401105 | \$ Ea | | | | |
| | OE Height Up to 35mm Lift 40MM ADJUSTA OE Height | OE Height 2 Up to 35mm Lift 2 40MM ADJUSTABL OE Height 2 | ROGEN GAS - SHOCK ABSORBER OE Height 2 BD1104T Up to 35mm Lift 2 BD1105T 40MM ADJUSTABLE - SHOCK ABSORBER OE Height 2 DE Height 2 BM401104 | | | | |

| TORSION BARS | | | | | |
|---|---------------|---|-----------|----|----|
| | 26mm / 1232mm | 1 | 4WTB-1800 | \$ | Pr |
| Adjust torsion bars after fitting shocks - Ensure a minimum of 60mm droop is maintained. | | | | | |

| COIL SPRINGS | | | | | | |
|--------------|-----------------------------------|---|---------|----|----|--|
| MIAAAA | 0-300kg load | 1 | TDC100 | \$ | Pr | |
| | 0-300kg load CONSTANT 300kg load | 1 | TDC100H | \$ | Pr | |

| FRONT REPLACEMENT BUSHES (QTY PER SHOCK) | | | | | | |
|--|---------------------|---|--------|----|----|--|
| | Fits top pin | 2 | TW959 | \$ | Ea | |
| | Fits bottom eyering | 1 | 412772 | \$ | Ea | |

| REAR REPLACEMENT BUSHES (QTY PER SHOCK) | | | | | | |
|---|---------------------|---|--------|----|----|--|
| | Fits top pin | 2 | TW959 | \$ | Ea | |
| | Fits bottom eyering | 1 | 404702 | \$ | Ea | |



THIS PAGE IS INTENTIONALLY BLANK



SUZUKI JIMNY SN413 (JB33, 43, 48) 10/1998-2018



EST. LIFT FRONT: 40MM | REAR: 40MM | OPTIONAL FOR 40,60,80MM LIFT

FRONT SUSPENSION CHECK LIST You need to order the following items for the front end of your vehicle. Shock Absorber 2 Ea Coil Springs 1 Pr Caster Correction 1 Kt Panhard Rod 1 Ea Steering Damper (Ontional) 1 Ea

| | | \vdash | | _ | + | | |
|----------------------------|-----------------|----------|----------------------------|----|----|--|--|
| 8 8 9 | | Sto | Steering Damper (Optional) | | Ea | | |
| CONTENT | DESCRIPTION | QTY | PART NO | RR | Р | | |
| FOAM CELL - SHOCK ABSORBER | | | | | | | |
| | Up to 40mm Lift | 2 | FC31000 | \$ | Ea | | |
| | 60 & 80mm Lift | 2 | FC31001 | \$ | Ea | | |

| COIL SPRINGS - 10/1998-2005 1.3L | | | | | | | |
|----------------------------------|------------------------------------|-----|-------------|----|----|--|--|
| | 40mm Lift | 1 | TDC836 | \$ | Pr | | |
| M I A A A A | 60mm Lift | 1 | TDC838L | \$ | Pr | | |
| | Up to Steel Bar - 80mm lift | 1 | TDC824 | \$ | Pr | | |
| | With Steel Bar & Winch - 80mm lift | 1 | TDC824H | \$ | Pr | | |
| C | OIL SPRINGS - 20 | 005 | ON VVT 1.3L | | | | |
| | 40mm Lift | 1 | TDC838L | \$ | Pr | | |
| | 60mm Lift | 1 | TDC824 | \$ | Pr | | |
| | 80mm Lift | 1 | TDC824H | \$ | Pr | | |

| CASTER CORRECTION | | | | | | |
|-------------------|-----------------------------------|---|----------|----|----|--|
| © | 3 Degree - for 60 & 80mm lifts | 1 | TDUK-063 | \$ | Kt | |
| | | | | | | |

| PANHARD RODS | | | | | | |
|--------------|---|---|----------|----|----|--|
| • | RHD Adjustable - for 60 & 80mm lifts | 1 | TDPR-009 | \$ | Ea | |
| · | LHD Adjustable - for 60 & 80mm lifts | 1 | TDPR-011 | \$ | Ea | |

| STEERING DAMPERS | | | | | | | |
|-----------------------------------|--------------------|---|------------|----|----|--|--|
| | Replacement damper | 1 | SD5610 | \$ | Ea | | |
| <u>~</u> ±, | Return to Center | 1 | SS5610-M/S | \$ | Ea | | |
| O | 9 Stage Adjustable | 1 | SV5610 | \$ | Ea | | |
| Note: Includes mounting brackets. | | | | | | | |

| REAR | | | | | | | | |
|---|----------------|---|----|--|--|--|--|--|
| REAR SUSPENSION CHECK LIST | | | | | | | | |
| You need to order the following items for the rear end of your vehicle. | | | | | | | | |
| | Shock Absorber | 2 | Ea | | | | | |
| | Coil Springs | 1 | Pr | | | | | |
| 1133 | Panhard Rod | 1 | Ea | | | | | |
| 1133 | Brake Hose Kit | 1 | Ea | | | | | |
| ⋄ • • • • • • • • • • • • • • • • • • • | | | | | | | | |

| CONTENT | DESCRIPTION | QΤΥ | PART NO | RRP | | | | |
|---------|----------------------------|-----|---------|-----|----|--|--|--|
| F | FOAM CELL - SHOCK ABSORBER | | | | | | | |
| | Up to 40mm Lift | 2 | FC31004 | \$ | Ea | | | |
| | 60 & 80mm Lift | 2 | FC31006 | \$ | Ea | | | |

| COIL SPRINGS | | | | | | | |
|--------------|-------------------------------|---|---------|----|----|--|--|
| | 40mm Lift | 1 | TDC837 | \$ | Pr | | |
| M I A A A A | 60mm Lift | 1 | TDC839L | \$ | Pr | | |
| | 80mm lift | 1 | TDC825 | \$ | Pr | | |
| | 80mm Lift - Overseas model | 1 | TDC826 | \$ | Pr | | |

| | PANHARD | R | ODS | |
|-----------------|--------------------------------|---|----------|----------|
| o o | Adjustable-for 60 & 80mm lifts | 1 | TDPR-010 | \$ Ea |

| BRAKE HOSE KITS | | | | | |
|-----------------|--------------------------------------|---|----------|----|----|
| | Rubber - Rear Hose 60 & 80mm lift | 1 | TDBH-199 | \$ | Ea |



SUZUKI

JIMNY
SN413 (JB33, 43, 48)
10/1998-2018
EST. LIFT FRONT: 40MM | REAR: 40MM | OPTIONAL FOR 40,60,80MM LIFT



| FRONT | | | | | | | |
|-----------------------------------|---|-----|----------|----|-----|--|--|
| CONTENT | DESCRIPTION | QTY | PART NO | | RRP | | |
| FRONT INDIVIDUAL COMPONENTS | | | | | | | |
| | Radius rod bushes | 1 | TDUK-039 | \$ | Kt | | |
| | Panhard rod bush kit -TDPR-009, 010, 011 | 1 | TDUK-030 | \$ | Kt | | |
| | ABS relocation | 1 | TDSK-022 | \$ | Ea | | |
| Note: Must be fitted to all Kits. | | | | | | | |

| REAR | | | | | | | |
|---------|---|-----|----------|----|-----|--|--|
| CONTENT | DESCRIPTION | QTY | PART NO | F | RRP | | |
| ı | REAR INDIVIDUAL COMPONENTS | | | | | | |
| | Trailing arm bushes | 1 | TDUK-039 | \$ | Kt | | |
| | Panhard rod bush kit -TDPR-009, 010, 011 | 1 | TDUK-030 | \$ | Kt | | |

| FRONT REPLACEMENT BUSHES (QTY PER SHOCK) | | | | | | | |
|--|---------------------|---|--------|----|----|--|--|
| | Fits top pin | 2 | 402267 | \$ | Ea | | |
| | Fits bottom eyering | 1 | 412773 | \$ | Ea | | |

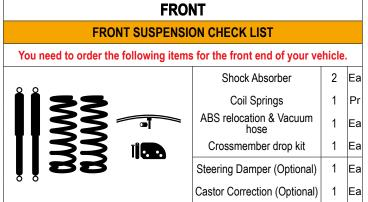
| REAR REPLACEMENT BUSHES (QTY PER SHOCK) | | | | | | | |
|---|------------------|---|--------|----|----|--|--|
| | Fits top eyering | 1 | 412773 | \$ | Ea | | |



SUZUKI JIMNY JB74 2019 ON



EST. LIFT FRONT: 40MM | REAR: 40MM



| REAR | | | | | | | |
|---|--|--|--|--|--|--|--|
| REAR SUSPENSION CHECK LIST | | | | | | | |
| You need to order the following items for the rear end of your vehicle. | | | | | | | |
| Shock Absorber | 2 | Ea | | | | | |
| Coil Springs | 1 | Pr | | | | | |
| Brake Hose | 1 | Ea | | | | | |
| Headlight module bracket | 1 | Ea | | | | | |
| | | | | | | | |
| | | | | | | | |
| | S for the rear end of your ve Shock Absorber Coil Springs Brake Hose | Shock Absorber 2 Coil Springs 1 Brake Hose 1 | | | | | |

| CONTENT | DESCRIPTION | QTY | PART NO | RRP | | | | |
|----------------------------|-----------------|-----|---------|-------|--|--|--|--|
| FOAM CELL - SHOCK ABSORBER | | | | | | | | |
| | Up to 40mm Lift | 2 | FC31000 | \$ Ea | | | | |

| CONTENT | DESCRIPTION | QTY | PART NO | RRP | | | | |
|----------------------------|-----------------|-----|---------|-------|--|--|--|--|
| FOAM CELL - SHOCK ABSORBER | | | | | | | | |
| | Up to 40mm Lift | 2 | FC31002 | \$ Ea | | | | |

| COIL SPRINGS | | | | | |
|--|-----------|---|---------|----|----|
| | 40mm Lift | 1 | TDC1000 | \$ | Pr |
| Fit TDUK-084 if vehicle has a bar & Winch-all heights. | | | | | |

| COIL SPRINGS | | | | | | |
|--------------|-----------|---|---------|----|----|--|
| | 40mm Lift | 1 | TDC1003 | \$ | Pr | |

| CASTER CORRECTION | | | | | | |
|-------------------|----------|---|----------|----|----|--|
| © | 3 Degree | 1 | TDUK-063 | \$ | Kt | |

| BRAKE HOSE KITS | | | | | | |
|-----------------------------------|--|---|----------|----|----|--|
| • | 1x Rubber Hose L/H Rear - 40mm lift | 1 | TDBH-403 | \$ | Ea | |
| Note: Must be fitted to all Kits. | | | | | | |

| STEERING DAMPERS | | | | | | |
|-----------------------------------|--------------------|---|------------|----|----|--|
| - | Replacement Damper | 1 | EXT5928 | \$ | Ea | |
| ~──₩₩₩₩ ,± | Return-to-Center | 1 | SS5928-P/S | \$ | Ea | |
| ○ ○ | 9 Stage Adjustable | 1 | SV5928 | \$ | Ea | |
| Note: Includes mounting brackets. | | | | | | |



SUZUKI JIMNY JB74 2019 ON EST. LIFT FRONT: 40MM | REAR: 40MM



| FRONT | | | | | | | |
|-----------------------------------|---------------------------------------|-----|----------|-----|----|--|--|
| CONTENT | DESCRIPTION | QTY | PART NO | RRP | | | |
| FRONT INDIVIDUAL COMPONENTS | | | | | | | |
| | Radius rod bushes - no adjustament | 1 | TDUK-039 | \$ | Kt | | |
| | Coil spacer - Fit with Bar & winch | 1 | TDUK-084 | \$ | Kt | | |
| | ABS relocation & Vacuum hose | 1 | TDSP-016 | \$ | Ea | | |
| | Note: Must be fitted to all Kits. | | | | | | |
| i 🔂 | Crossmember drop kit | 1 | TDSP-018 | \$ | Ea | | |
| Note: Must be fitted to all Kits. | | | | | | | |

| REAR | | | | | | | |
|--|------------------------------------|-----|----------|----|-----|--|--|
| CONTENT | DESCRIPTION | QTY | PART NO | | RRP | | |
| F | REAR INDIVIDUAL COMPONENTS | | | | | | |
| | Radius rod bushes - no adjustament | 1 | TDUK-039 | \$ | Kt | | |
| | Headlight module bracket | 1 | TDSP-017 | \$ | Ea | | |
| Note: Must be fitted to all Kits. | | | | | | | |

| FRONT REPLACEMENT BUSHES (QTY PER SHOCK) | | | | | | |
|--|---------------------|---|--------|----|----|--|
| | Fits top pin | 2 | 402267 | \$ | Ea | |
| | Fits bottom eyering | 1 | 412773 | \$ | Ea | |

FOR GVM UPGRADES, SEE PAGE 210

GVM UPGRADE



SUZUKI JB74 JIMNY

1435_{KG*}

1800_{KG*}



WHAT YOU GET:

- EXTRA PAYLOAD UP TO 365KG
- UPGRADED SUSPENSION
- IMPROVED HANDLING & LOAD CARRYING

| VEHICLE SPECIFICATIONS | | | | | | | | |
|--------------------------|--|--------|--|--|--|--|--|--|
| DESCRIPTION | DESCRIPTION ORIGINAL EQUIPMENT TOUGH DOG | | | | | | | |
| FRONT AXLE RATING | 680KG | 800KG | | | | | | |
| REAR AXLE RATING | 880KG | 1100KG | | | | | | |
| GROSS VEHICLE MASS (GVM) | 1435KG | 1800KG | | | | | | |
| TOWING CAPACITY (BRAKED) | 1300KG | 1300KG | | | | | | |



LOGIN INTO THE DEALER PORTAL TO START YOUR GVM ORDER!

WWW.TOUGHDOG.COM.AU/DEALER/PORTALHOME

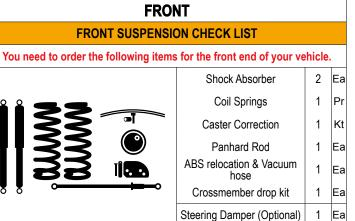


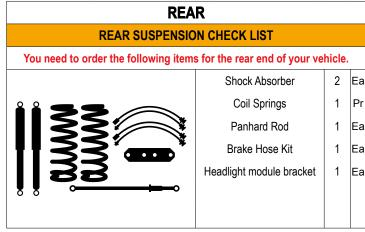
THIS PAGE IS INTENTIONALLY BLANK

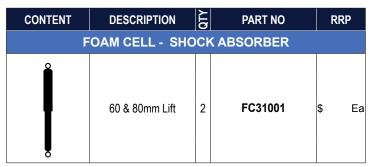




FRONT: 60MM - 80MM | REAR: 60MM - 80MM







| CONTENT | DESCRIPTION | QTY | PART NO | RRP | | | | |
|---------|----------------------------|-----|---------|-------|--|--|--|--|
| F | FOAM CELL - SHOCK ABSORBER | | | | | | | |
| | 60 & 80mm Lift | 2 | FC31003 | \$ Ea | | | | |

| COIL SPRINGS | | | | | | |
|--|-----------|---|---------|----|----|--|
| MIAAAA | 60mm Lift | 1 | TDC1001 | \$ | Pr | |
| | 80mm Lift | 1 | TDC1002 | \$ | Pr | |
| Fit TDUK-084 if vehicle has a Bar & Winch - all heights. | | | | | | |

| COIL SPRINGS | | | | | | |
|--------------|-----------|---|---------|----|----|--|
| MIAAAA | 60mm Lift | 1 | TDC1004 | \$ | Pr | |
| | 80mm Lift | 1 | TDC1005 | \$ | Pr | |

| PANHARD RODS | | | | | |
|---------------|--|---|----------|----|----|
| •——• | Adjustable - for 60 & 80mm lifts | 1 | TDPR-021 | \$ | Ea |
| o | Adjustable - for 60 & 80mm lifts - LHD | 1 | TDPR-023 | \$ | Ea |

| PANHARD RODS | | | | | |
|---------------|----------------------------------|---|----------|----|----|
| o | Adjustable - for 60 & 80mm lifts | 1 | TDPR-010 | \$ | Ea |

| CASTER CORRECTION | | | | | |
|-------------------|-----------------------------------|---|----------|----|----|
| © | 3 Degree - for 60 & 80mm lifts | 1 | TDUK-063 | \$ | Kt |

| BRAKE HOSE KITS | | | | | |
|--|-------------------------------------|---|----------|----|----|
| | 4x Rubber Hose - 60 & 80mm lift | 1 | TDBH-401 | \$ | Ea |
| | 4x Braided Hose - 60 & 80mm lift | 1 | TDBH-402 | \$ | Ea |
| Note: Must be fitted to all Kits. | | | | | |

| STEERING DAMPERS | | | | | | |
|-----------------------------------|--------------------|---|------------|----|----|--|
| - | Replacement Damper | 1 | EXT5928 | \$ | Ea | |
| <u></u> | Return to Center | 1 | SS5928-P/S | \$ | Ea | |
| OE | 9 Stage Adjustable | 1 | SV5928 | \$ | Ea | |
| Note: Includes mounting brackets. | | | | | | |





EST. LIFT FRONT: 60MM - 80MM | REAR: 60MM - 80MM

| FRONT | | | | | | | |
|-----------------------------------|--|-----|----------|----|-----|--|--|
| CONTENT | DESCRIPTION | QTY | PART NO | | RRP | | |
| FRONT INDIVIDUAL COMPONENTS | | | | | | | |
| | Radius Rod bushes - no adjustament | 1 | TDUK-039 | \$ | Kt | | |
| | Panhard rod bush kit - TDPR-021,023 | 1 | TDUK-031 | \$ | Kt | | |
| | Coil spacer - Fit with Bar & Winch | 1 | TDUK-084 | \$ | Kt | | |
| | ABS relocation & Vacuum hose | 1 | TDSP-016 | \$ | Ea | | |
| | Note: Must be fitted to all Kits. | | | | | | |
| i 🔂 | Crossmember drop kit | 1 | TDSP-018 | \$ | Ea | | |
| Note: Must be fitted to all Kits. | | | | | | | |

| REAR | | | | | | |
|-----------------------------------|---------------------------------------|-----|----------|----|-----|--|
| CONTENT | DESCRIPTION | QTY | PART NO | | RRP | |
| REAR INDIVIDUAL COMPONENTS | | | | | | |
| | Radius rod bushes - no adjustament | 1 | TDUK-039 | \$ | Kt | |
| | Panhard rod bush kit -TDPR-010 | 1 | TDUK-030 | \$ | Kt | |
| | Headlight module bracket | 1 | TDSP-017 | \$ | Ea | |
| Note: Must be fitted to all Kits. | | | | | | |

| FRONT REPLACEMENT BUSHES (QTY PER SHOCK) | | | | | | |
|--|---------------------|---|--------|----|----|--|
| | Fits top pin | 2 | 402267 | \$ | Ea | |
| | Fits bottom eyering | 1 | 412773 | \$ | Ea | |



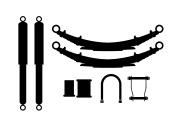
SUZUKI LJ50, LJ80, LJ81 - 1974-81 SIERRA SJ40 - 1981-87 MARUTI MG410 (NARROW TRACK) - 1990-92 EST. LIET FRONT: 50MM | REAR: 50MM



FRONT

FRONT SUSPENSION CHECK LIST

You need to order the following items for the front end of your vehicle.



| • | | |
|----------------------------|---|----|
| Shock Absorber | 2 | Ea |
| Leaf Spring | 2 | Ea |
| Urethane Shackle bushes | 1 | Kt |
| U-Bolt kits | 2 | Kt |
| Greaseable Shackle kit | 1 | Kt |
| Steering Damper (Optional) | 1 | Ea |

| CONTENT | DESCRIPTION | QTY | PART NO | RRP | | | | |
|-------------------------------|-----------------|-----|---------|-------|--|--|--|--|
| NITROGEN GAS - SHOCK ABSORBER | | | | | | | | |
| | Up to 50mm Lift | 2 | BD1102T | \$ Ea | | | | |

| | LEAF SP | RIN | IGS | | |
|-------|--------------------------------|-----|--------|---|----|
| مر یہ | Up to Steel bar - 50mm lift | 1 | T61-LH | e | Ea |
| | - 50mm lift | 1 | T61-RH | Φ | ⊏a |

| STEERING DAMPERS | | | | | | |
|------------------|--------------------|---|------------|----|----|--|
| - | Replacement damper | 1 | SD14030 | \$ | Ea | |
| <u></u> | Return to Center | 1 | SS5611-M/S | \$ | Ea | |

| FRONT INDIVIDUAL COMPONENTS | | | | | | |
|-----------------------------|---------------------------|---|----------|----|----|--|
| | Urethane Shackle bush kit | 1 | TDUK-013 | \$ | Kt | |
| \bigcap | U-Bolt Kit | 2 | TDUB-041 | \$ | Kt | |
| | Greaseable Shackle kit | 1 | TDGS-656 | \$ | Kt | |

| FRONT REPLACEMENT BUSHES (QTY PER SHOCK) | | | | | | |
|--|---------------------|---|--------|----|----|--|
| | Fits top Pin | 2 | TW959 | \$ | Ea | |
| | Fits bottom eyering | 1 | 404702 | \$ | Ea | |

| REAR | | | | | | | |
|---|-------------------------|---|-----|--|--|--|--|
| REAR SUSPENSION CHECK LIST | | | | | | | |
| You need to order the following items for the rear end of your vehicle. | | | | | | | |
| | Shock Absorber | 2 | Ea | | | | |
| | Leaf Spring | 2 | Ea | | | | |
| | Urethane Shackle bushes | 1 | Kt | | | | |
| | U-Bolt kits | 2 | Kt | | | | |
| | Greaseable Shackle kit | 1 | Kt | | | | |
| 0 0 | l . | ı | 1 1 | | | | |

| CONTENT | DESCRIPTION | QTY | PART NO | RRP |
|---------|----------------------------|-----|-------------|-------|
| NIT | ROGEN GAS - SH | 10 | CK ABSORBER | |
| Å | LJ80 & 80V - OEM height | 2 | BD1102T | |
| | LJ80 & 80V - 50mm lift | 2 | BD1104T | \$ Ea |
| | OE height | 2 | BD1364T | Ф Са |
| 8 | 50mm Lift | 2 | BD1366T | |

| LEAF SPRINGS | | | | | | |
|--------------|------------|---|--------|----------|----|--|
| | 50mm 1 ift | 1 | T62-LH | • | Fa | |
| | 50mm Lift | 1 | T62-RH | D | ⊏a | |

| REAR INDIVIDUAL COMPONENTS | | | | | | | |
|----------------------------|------------------------------|---|----------|----|----|--|--|
| | Urethane Shackle bush kit | 1 | TDUK-013 | \$ | Kt | | |
| \cap | U-Bolt Kit | 2 | TDUB-041 | \$ | Kt | | |
| | Greaseable Shackle kit | 1 | TDGS-656 | \$ | Kt | | |

| REAR REPLACEMENT BUSHES (QTY PER SHOCK) | | | | | | |
|---|--|---|--------|----|----|--|
| | Fits top & bottom eyering (For 1364, 1366) | 2 | 404702 | \$ | Ea | |
| 0 | Fits top pin (For 1102, 1104) | 2 | TW959 | \$ | Ea | |
| | Fits bottom eyering (For 1102, 1104) | 1 | 404702 | \$ | Ea | |



SIERRA SJ50, SJ51, SJ70 - 1984-04/1996 MARUTI MG410 (WIDE TRACK) - 1992-2000

EST. LIFT FRONT: 50MM | REAR: 50MM

FRONT FRONT SUSPENSION CHECK LIST You need to order the following items for the front end of you Shock Absorber Leaf Spring Urethane Shackle bush U-Bolt kits Greaseable Shackle k

| ON CHECK LIST | | | REAR SUSPENSION | ON CHECK LIST | | |
|--------------------------------|-------|----|--------------------------------------|--------------------------------|-------|----|
| s for the front end of your ve | hicle |). | You need to order the following item | ns for the rear end of your ve | hicle | • |
| Shock Absorber | 2 | Ea | | Shock Absorber | 2 | Ea |
| Leaf Spring | 2 | Ea | | Leaf Spring | 2 | Ea |
| Urethane Shackle bushes | 1 | Kt | | Urethane Shackle bushes | 1 | Kt |
| U-Bolt kits | 2 | Kt | | U-Bolt kits | 2 | Kt |
| Greaseable Shackle kit | 1 | Kt | | Greaseable Shackle kit | 1 | Kt |
| Steering Damper (Optional) | 1 | Ea | | | | |
| ≿ DART NO | DD | n | CONTENT DESCRIPTION | E DART NO | DDI | 2 |

| CONTENT | DESCRIPTION | QTY | PART NO | RRP | |
|---------|-----------------|-----|-------------|-------|--|
| NIT | ROGEN GAS - S | НО | CK ABSORBER | | |
| | Up to 50mm Lift | 2 | BD1102T | \$ Ea | |

| CONTENT | DESCRIPTION | QTY | PART NO | RRP | |
|-------------------------------|-------------|-----|---------|-------|--|
| NITROGEN GAS - SHOCK ABSORBER | | | | | |
| | OE height | 2 | BD1364T | | |
| | 50mm Lift | 2 | BD1366T | \$ Ea | |

REAR

| | LEAF SF | PRIN | IGS | | |
|--|--------------------------------|------|--------|---|----|
| | Up to Steel bar | 1 | T61-LH | | Ea |
| | Up to Steel bar - 50mm lift | 1 | T61-RH | Ф | Ea |

| | LEAF S | PRIN | GS | | |
|--|-----------|------|--------|----|----|
| | 50mm Lift | 1 | T62-LH | ¢. | Ea |
| | SUMM LIIL | 1 | T62-RH | Ф | ⊏a |

| | STEERING D | A | MPERS | |
|-----------------|--------------------|---|------------|----------|
| | Replacement damper | 1 | SD14030 | \$ Ea |
| <u>~ ######</u> | Return to Center | 1 | SS5611-M/S | \$ Ea |

| FRONT INDIVIDUAL COMPONENTS | | | | | | |
|-----------------------------|------------------------------|---|----------|----|----|--|
| | Urethane Shackle bush kit | 1 | TDUK-013 | \$ | Kt | |
| \bigcap | U-Bolt Kit - P/S | 1 | TDUB-014 | \$ | Kt | |
| \bigcap | U-Bolt Kit - D/S | 1 | TDUB-013 | \$ | Kt | |
| | Greaseable Shackle kit | 1 | TDGS-656 | \$ | Kt | |

| F | REAR INDIVIDUAL | C | OMPONENTS | |
|-----------|------------------------------|---|-----------|----------|
| | Urethane Shackle bush kit | 1 | TDUK-013 | \$ Kt |
| \bigcap | U-Bolt Kit | 2 | TDUB-014 | \$ Kt |
| | Greaseable Shackle kit | 1 | TDGS-656 | \$ Kt |

| FRONT REPLACEMENT BUSHES (QTY PER SHOCK) | | | | | | |
|--|---------------------|---|--------|----|----|--|
| | Fits top Pin | 2 | TW959 | \$ | Ea | |
| | Fits bottom eyering | 1 | 404702 | \$ | Ea | |

| REAR REPLACEMENT BUSHES (QTY PER SHOCK) | | | | | | |
|---|--|---|--------|----|----|--|
| | Fits top & bottom eyering (For 1364, 1366) | 2 | 404702 | \$ | Ea | |





FRONT SUSPENSION CHECK LIST You need to order the following items for the front end of your vehicle. Strut 2 Ea Coil Springs 1 Pr Steering Damper (Optional) 1 Ea

| REAR | | | | | | |
|--------------------------------------|-------------------------------|-------|----|--|--|--|
| REAR SUSPENSION | N CHECK LIST | | | | | |
| You need to order the following item | s for the rear end of your ve | hicle | | | | |
| | Shock Absorber | 2 | Ea | | | |
| | Coil Springs | 1 | Pr | | | |
| ∣ ‼ ≾ ≶ | Panhard Rod (Optional) | 1 | Ea | | | |
| ll 3 3 | | | | | | |
| | | | | | | |
| | | | | | | |

| CONTENT | DESCRIPTION | ΩTΥ | PART NO | R | RP | | |
|----------------------|---|-----|-----------|----|----|--|--|
| NITROGEN GAS - STRUT | | | | | | | |
| | OE Height - Shock only | 2 | BDS4613 | \$ | Ea | | |
| | 30mm Lift - Shock Includes Camber Bolt | 2 | BDS4000LR | \$ | Ea | | |

| CONTENT | DESCRIPTION | QTY | PART NO | RRP | | | |
|-------------------------------|-----------------|-----|---------|------|----|--|--|
| NITROGEN GAS - SHOCK ABSORBER | | | | | | | |
| | Up to 30mm Lift | 2 | FC31005 | \$ E | Ea | | |

| COIL SPRINGS | | | | | | |
|--------------|------------------------------------|---|----------|----|----|--|
| | 88-97 1.6L SWB | 1 | TDC814 | \$ | Pr | |
| | 91-97 1.6L LWB & 97-99 2.0L SWB | 1 | TDC816 | \$ | Pr | |
| | 95-03/98 2.0L V6 LWB | 1 | TDC818 | \$ | Pr | |
| | 98-05 1.6L SWB & 2.0L LWB | 1 | TDC834SL | \$ | Pr | |
| | 98-05 2.5L V6 LWB | 1 | TDC834 | \$ | Pr | |
| | 01-06 2.7L V6 XL7 LWB | 1 | TDC834H | \$ | Pr | |

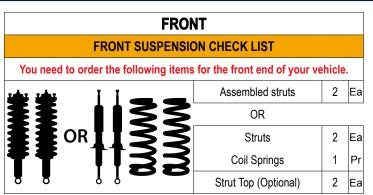
| COIL SPRINGS | | | | | |
|--------------|--------------------|---|----------|----|----|
| | 88-03/98 SWB | 1 | TDC815 | \$ | Pr |
| | 91-03/98 LWB | 1 | TDC817 | \$ | Pr |
| | 04/98-07/05 SWB | 1 | TDC835SL | \$ | Pr |
| | 04/98-07/05 LWB | 1 | TDC835 | \$ | Pr |
| | 07/01-06 XL-7 Only | 1 | TDC838 | \$ | Pr |

| STEERING DAMPERS | | | | | | |
|------------------|---------------------|---|------------|----|----|--|
| | 07/1988-1998 Return | 1 | SS5614-M/S | \$ | Ea | |

| PANHARD ROD | | | | | | | |
|-------------|---------------------------------|---|----------|----|----|--|--|
| · | Adjustable Suits 1988 - 2006 | 1 | TDPR-024 | \$ | Ea | | |

| REAR REPLACEMENT BUSHES (QTY PER SHOCK) | | | | | | |
|---|---------------------|---|--------------|----|----|--|
| | Fits top pin | 2 | TW959 | \$ | Ea | |
| | Fits bottom eyering | 1 | 4W-SPF420-02 | \$ | Ea | |





| CONTENT | DESCRIPTION | QTY | PART NO | RRP | | |
|------------------------------|------------------------------------|------|------------------------------|------------------|--|--|
| ASSEMBLED STRUTS - FOAM CELL | | | | | | |
| Assemble | ed struts are made up of | :1 x | strut, 1 x coil 1 x strut to | р | | |
| | Un to Stool Bor | 1 | TOY-026/03-LH | \$ Ea | | |
| | Up to Steel Bar | 1 | TOY-026/03-RH | ъ ⊏а | | |
| _ | With Steel Bar & Winch | 1 | TOY-026/04-LH | ф Г ₋ | | |
| | | 1 | TOY-026/04-RH | \$ Ea | | |
| * | ASSEMBLED STRUTS - 40MM ADJUSTABLE | | | | | |
| • | Assembled struts are m | nade | up of: 1 x strut, 1 x coil 1 | x strut top | | |
| | Un to Ctool Dor | 1 | TOY-026/01-LH | \$ Ea | | |
| 0 | Up to Steel Bar | 1 | TOY-026/01-RH | ј ъ ⊏а | | |
| | With Steel Bar & | 1 | TOY-026/02-LH | ¢ | | |
| | Winch | 1 | TOY-026/02-RH | \$ Ea | | |

| STRUT - FOAM CELL | | | | | |
|-------------------|---|---|----------|----|----|
| I | Up to 40mm Lift - Strut Only/ No Coil/ No Strut top | 2 | FC404600 | \$ | Ea |
| | STRUT - 40MM ADJUSTABLE | | | | |
| | Up to 40mm Lift - Strut Only/ No Coil/ No Strut top | 2 | BM404600 | \$ | Ea |

| COIL SPE | RIN | IGS | |
|---------------------------|-----|---------|----------|
| OE Height | 1 | TDC974S | \$ Pr |
| Up to Steel Bar | 1 | TDC974 | \$ Pr |
| With Steel Bar & Winch | 1 | TDC974H | \$ Pr |

| FRONT INDIVIDUAL COMPONENTS | | | | | |
|-----------------------------|-----------|---|----------|----|----|
| 1 | Strut Top | 2 | TOY-1083 | \$ | Ea |

| FRONT REPLACEMENT BUSHES (QTY PER SHOCK) | | | | | |
|--|---------------------|---|------------|----|----|
| Î | Fits bottom eyering | 1 | ADJ300/40A | \$ | Ea |

| REAR | | | | | |
|---|----------------|---|----|--|--|
| REAR SUSPENSION CHECK LIST | | | | | |
| You need to order the following items for the rear end of your vehicle. | | | | | |
| | Shock Absorber | 2 | Ea | | |
| | Coil Springs | 1 | Pr | | |

| CONTENT | DESCRIPTION | QTY | PART NO | RRP | | | | |
|---------|----------------------------|-----|----------------|-------|--|--|--|--|
| F | FOAM CELL - SHOCK ABSORBER | | | | | | | |
| ٥ | Up to 40mm Lift | 2 | FC41113 | \$ Ea | | | | |
| | 40MM ADJUSTA | ABI | E - SHOCK ABSO | RBER | | | | |
| 8 | Up to 40mm Lift | 2 | BM401113 | \$ Ea | | | | |

| COIL SPRINGS | | | | | |
|--------------|---------------------|---|----------|----|----|
| | 0-300kg load | 1 | TDC912 | \$ | Pr |
| | CONSTANT 300kg load | 1 | TDC912L | \$ | Pr |
| | CONSTANT 500kg load | | TDC912HL | \$ | Pr |

| REAR REPLACEMENT BUSHES (QTY PER SHOCK) | | | | | |
|---|---------------------|---|----------|----|----|
| | Fits top pin | 2 | TW959 | \$ | Ea |
| 8 | Fits bottom eyering | 1 | ADJ00191 | \$ | Ea |





FRONT FRONT SUSPENSION CHECK LIST You need to order the following items for the front end of your vehicle. 2 Ea Assembled struts OR Struts 2 Ea Coil Springs Pr Strut Top (Optional) 2 Ea Upper Control Arms (Optional) 1 Pr

| | | OPI | Dei ContionAnns (Options | 1) 1 1 1 | | | |
|---------|---|--------|------------------------------|-------------|--|--|--|
| CONTENT | DESCRIPTION | QTY | PART NO | RRP | | | |
| A | ASSEMBLED STRU | TS | - FOAM CELL | | | | |
| Assemb | led struts are made up of | f: 1 x | strut, 1 x coil 1 x strut to | р | | | |
| | No Accessories | 1 | TOY-026/03-LH | -\$ Ea | | | |
| | No Accessories | 1 | TOY-026/03-RH | Ф Са | | | |
| | With Steel Bar | 1 | TOY-027/06-LH | \$ Ea | | | |
| | With Steel Bai | 1 | TOY-027/06-RH | Ф Са | | | |
| | With Bar & Winch | 1 | TOY-027/07-LH | \$ Ea | | | |
| * | With Dai & Winch | 1 | TOY-027/07-RH | Ф Са | | | |
| • | ASSEMBLED STRUTS - 40MM ADJUSTABLE | | | | | | |
| - | Assembled struts are n | nade | up of: 1 x strut, 1 x coil 1 | x strut top | | | |
| | No Accessories | 1 | TOY-026/01-LH | -\$ Ea | | | |
| | | 1 | TOY-026/01-RH | Ф Е | | | |
| | With Steel Bar | 1 | TOY-027/02-LH | -\$ Ea | | | |
| | With Older Bull | 1 | TOY-027/02-RH | | | | |
| | With Bar & Winch | 1 | TOY-027/03-LH | -\$ Ea | | | |
| | With Ball a Willon | 1 | TOY-027/03-RH | <u> </u> | | | |
| | STRUT - FO | ΑM | CELL | | | | |
| I | Up to 40mm Lift - Strut Only/ No Coil/ No Strut top | 2 | FC404600 | \$ Ea | | | |
| I | STRUT - | 401 | MM ADJUSTABLE | | | | |
| | Up to 40mm Lift - Strut Only/ No Coil/ No Strut top | 2 | BM404600 | \$ Ea | | | |

| REAR | | | | | |
|---|--------------------------------|---|----|--|--|
| REAR SUSPENSION CHECK LIST | | | | | |
| You need to order the following items for the rear end of your vehicle. | | | | | |
| | Shock Absorber | 2 | Ea | | |
| | Coil Springs | 1 | Pr | | |
| | Transmission Spacer Kit | 1 | Ea | | |
| | Panhard Rod (Optional) | 1 | Pr | | |
| iiss | Coil Insert Airbags (Optional) | 1 | Kt | | |
| 0 0 | | | | | |

| CONTENT | DESCRIPTION | QTY | PART NO | RRP | | | |
|----------------------------|-----------------|------------|----------------|-------|--|--|--|
| FOAM CELL - SHOCK ABSORBER | | | | | | | |
| ů | Up to 40mm Lift | 2 | FC43016 | \$ Ea | | | |
| | 40MM ADJUSTA | ABI | E - SHOCK ABSO | RBER | | | |
| | Up to 40mm Lift | 2 | BM403016 | \$ Ea | | | |

| COIL SPRINGS | | | | | |
|--------------|---------------------------|---|---------|----|----|
| | No Accessories | 1 | TDC974 | \$ | Pr |
| | Up to Steel Bar | 1 | TDC983 | \$ | Pr |
| | With Steel Bar & Winch | 1 | TDC974H | \$ | Pr |

| COIL SPRINGS | | | | | | |
|--------------|---------------------|---|-----------|----|----|--|
| | 0-300kg load | 1 | TDC913L | \$ | Pr | |
| | CONSTANT 300kg load | 1 | TDC913HL | \$ | Pr | |
| | CONSTANT 500kg load | | TDC913VHL | \$ | Pr | |

| PANHARD ROD | | | | | |
|-------------|------------|---|----------|----|----|
| | Adjustable | 1 | TDPR-020 | \$ | Ea |





TDAS-002

TDSP-010

Kt

Ea

\$

| FRONT | | | | | |
|----------------------------------|--------------------|---|----------|----|----|
| CONTENT DESCRIPTION 💍 PART NO RE | | | | | RP |
| UPPER CONTROL ARMS | | | | | |
| UU | Upper Control Arms | 1 | TDCA-002 | \$ | Pr |

Fitment of Tough Dog Upper Control arms to vehicles that have lifts fitted greater than 50mm may suffer from premature ball joint failure due to droop lengths. The use of strut spacers may also affect the performance and longevity of the UCA ball joint due to the limitations of the spherical bearing housing being breached or bound at full suspension droop. There will be no warranty either expressed or implied if the vehicle is used out of legal driving conditions that will include, but is not limited to, jumping of the vehicle.

| REAR | | | | | | |
|---|---------------------------------|-----|----------|----|----|--|
| CONTENT | DESCRIPTION | QTY | PART NO | RR | Р | |
| AIR ASSIST - COIL INSERT | | | | | | |
| | Coil Insert bag - OEM Height | 1 | TDAA-019 | \$ | Kt | |
| | Coil insert Bag - 35mm lift | 1 | TDAA-003 | \$ | Kt | |
| Note: Separate Air Assist components can be viewed on page 14. | | | | | | |

| UPPER CONTROL ARMS - REP | LA | CEMENT COMPO | NE | NTS |
|--|----|--------------|----|-----|
| Bush Kit to fit one UCA - for TDCA-002 | 1 | TDSK-001 | \$ | Ea |
| Ball joint kit to fit one UCA - for TDCA-002 | 1 | TDSK-002 | \$ | Ea |

| F | RONT INDIVIDUA | L C | OMPONENTS | |
|-------------|----------------|-----|-----------|----------|
| T .0 | Strut Top | 2 | TOY-1083 | \$ Ea |

| Suits Coil Insert Airbags | | | |
|---------------------------|---|-----------|----------|
| | | | |
| REAR INDIVIDUAL | C | OMPONENTS | |
| Transmission Spacer | 1 | TDSP-010 | \$ Fa |

AIR ASSIST - COIL INSERT WIRELESS AIR SYSTEM

Wireless Air System

kit

| FRONT REPLACEMENT BUSHES (QTY PER SHOCK) | | | | | |
|--|---------------------|---|------------|----|----|
| | Fits bottom eyering | 1 | ADJ300/40A | \$ | Ea |

| REAR RE | PLACEMENT BUS | SHE | ES (QTY PER SHO | CK) | |
|---------|---------------------|-----|-----------------|-----|----|
| 2 | Fits bottom eyering | 1 | 415024 | \$ | Ea |

Note: Must be fitted to all kits.



4RUNNER IFS/LEAF REAR 11/1985-1989 EST. LIFT FRONT: 50MM | REAR: 50MM



FRONT FRONT SUSPENSION CHECK LIST You need to order the following items for the front end of your vehicle. Shock Absorber 2 Ea Torsion Bar 1 Pr Steering Damper (Optional) 1 Ea

| CHECK LIST | | | | | |
|---|---|---|--|--|--|
| | | | | | |
| You need to order the following items for the rear end of your vehicle. | | | | | |
| Shock Absorber | 2 | Ea | | | |
| Leaf Spring | 2 | Ea | | | |
| Urethane Shackle bush kit | 1 | Kt | | | |
| U-Bolt kits | 1 | Kt | | | |
| Greaseable Shackle kit | 1 | Kt | | | |
| Greaseable Pin kit | 1 | Kt | | | |
| | Shock Absorber Leaf Spring Jrethane Shackle bush kit U-Bolt kits Greaseable Shackle kit | Shock Absorber 2 Leaf Spring 2 Jrethane Shackle bush kit 1 U-Bolt kits 1 Greaseable Shackle kit 1 | | | |

| CONTENT | DESCRIPTION | QTY | PART NO | RRP |
|---------|-----------------|-----|----------|-------|
| F | FOAM CELL - SHO | OCK | ABSORBER | |
| | Up to 50mm Lift | 2 | FC41127B | \$ Ea |

| CONTENT | DESCRIPTION | ğ | PART NO | RRP | | |
|-------------------------------|----------------------------|-----|----------------|-------|--|--|
| NITROGEN GAS - SHOCK ABSORBER | | | | | | |
| | OE Height | 2 | BD1350T | \$ Ea | | |
| | 50mm Lift | 2 | BD1377T | р са | | |
| | FOAM CELL - SHOCK ABSORBER | | | | | |
| | OE Height | 2 | FC41350 | \$ Ea | | |
| | 50mm Lift | 2 | FC41377 | р са | | |
| | 40MM ADJUSTA | ABI | E - SHOCK ABSO | RBER | | |
| 0 | OE Height | 2 | BM401350 | \$ Ea | | |
| | 50mm Lift | 2 | BM401377 | \$ Ea | | |

| TORSION BAR | | | | | | | |
|--|---------------|---|-----------|----|----|--|--|
| | 26mm / 1064mm | 1 | 4WTB-1646 | \$ | Pr | | |
| Adjust torsion bars after fitting shocks - Ensure a minimum of 60mm droop is maintained. | | | | | | | |

| LEAF SPRINGS | | | | | | |
|--|---------------------|---|---------|----|----|--|
| | 0-300kg load | 1 | T46C-LH | \$ | Ea | |
| | 0-300kg load | 1 | T46C-RH | \$ | Ea | |
| | CONSTANT 300kg load | 1 | T46L-LH | \$ | Ea | |
| | CONSTANT 300kg load | 1 | T46L-RH | \$ | Ea | |
| Note: 1 Left hand and 1 right hand side leaf spring pack should be ordered | | | | | | |

| STEERING DAMPERS | | | | | | |
|--|--------------------|---|------------|----|----|--|
| - | Replacement damper | 1 | EXT5510 | \$ | Ea | |
| <u>- </u> | Return to Center | 1 | SS5510-P/S | \$ | Ea | |

| REAR INDIVIDUAL COMPONENTS | | | | | | | |
|----------------------------|------------------------------|---|----------|----|----|--|--|
| | Urethane Shackle bush kit | 1 | TDUK-015 | \$ | Kt | | |
| \cap | U-Bolt kit | 2 | TDUB-016 | \$ | Kt | | |
| | Greaseable Shackle kit | 1 | TDGS-386 | \$ | Kt | | |
| | Greaseable Pin kit | 1 | TDGP-385 | \$ | Kt | | |

| FRONT REPLACEMENT BUSHES (QTY PER SHOCK) | | | | | | |
|--|---------------------|---|----------|----|----|--|
| | Fits top pin | 2 | TW959 | \$ | Ea | |
| | Fits bottom eyering | 1 | TW038-16 | \$ | Ea | |

| REAR REPLACEMENT BUSHES (QTY PER SHOCK) | | | | | | |
|---|-----------------------------|---|----------|----|----|--|
| | Fits top and bottom eyering | 2 | ADJ00191 | \$ | Ea | |



4RUNNER IFS/COIL REAR 1989-1996 EST. LIFT FRONT: 50MM | REAR: 50MM



FRONT FRONT SUSPENSION CHECK LIST You need to order the following items for the front end of your vehicle. Shock Absorber 2 Ea Torsion Bar 1 Pr Steering Damper (Optional) 1 Ea

| REAR | | | | | | | |
|---|------------------------|---|----|--|--|--|--|
| REAR SUSPENSION CHECK LIST | | | | | | | |
| You need to order the following items for the rear end of your vehicle. | | | | | | | |
| حج اْ اْ | Shock Absorber | 2 | Ea | | | | |
| | Coil Springs | 1 | Pr | | | | |
| ii ss | Panhard Rod (Optional) | 1 | Ea | | | | |

| CONTENT | DESCRIPTION | QTY | PART NO | RRP | | | | | | |
|---------|----------------------------|-----|----------|-------|--|--|--|--|--|--|
| F | FOAM CELL - SHOCK ABSORBER | | | | | | | | | |
| | Up to 50mm Lift | 2 | FC41127B | \$ Ea | | | | | | |

| CONTENT | DESCRIPTION | QΤΥ | PART NO | RRP | | | | |
|----------------------------|--------------|-----|----------------|-------|--|--|--|--|
| FOAM CELL - SHOCK ABSORBER | | | | | | | | |
| | OE Height | 2 | FC41108 | \$ Ea | | | | |
| | 50mm lift | 2 | FC41113 | ъ ⊏а | | | | |
| | 40MM ADJUSTA | BL | E - SHOCK ABSO | RBER | | | | |
| 8 | OE Height | 2 | BM401108 | \$ Ea | | | | |
| | 50mm lift | 2 | BM401113 | φ ⊏а | | | | |

| TORSION BAR | | | | | | | |
|---|---------------|---|-----------|----|----|--|--|
| | 26mm / 1064mm | 1 | 4WTB-1646 | \$ | Pr | | |
| Adjust torsion bars after fitting shocks - Ensure a minimum of 60mm droop is maintained. | | | | | | | |

| COIL SPRINGS | | | | | | |
|--------------|---------------------|---|---------|----|----|--|
| | OE Height | 1 | TDC946S | \$ | Pr | |
| | 0-300kg load | 1 | TDC946 | \$ | Pr | |
| | CONSTANT 300kg load | 1 | TDC946H | \$ | Pr | |

| STEERING DAMPERS | | | | | | |
|------------------|--------------------|---|------------|----|----|--|
| | Replacement damper | 1 | EXT5510 | \$ | Ea | |
| <u>~</u> | Return to Center | 1 | SS5510-P/S | \$ | Ea | |

| PANHARD ROD | | | | | | |
|-------------|------------|---|----------|----|----|--|
| o——— | Adjustable | 1 | TDPR-008 | \$ | Ea | |

| FRONT REPLACEMENT BUSHES (QTY PER SHOCK) | | | | | | |
|--|---------------------|---|----------|----|----|--|
| | Fits top pin | 2 | TW959 | \$ | Ea | |
| | Fits bottom eyering | 1 | TW038-16 | \$ | Ea | |

| REAR REPLACEMENT BUSHES (QTY PER SHOCK) | | | | | | |
|---|---------------------|---|----------|----|----|--|
| | Fits top pin | 2 | TW959 | \$ | ea | |
| 8 | Fits bottom eyering | 1 | ADJ00191 | \$ | Ea | |





FRONT SUSPENSION CHECK LIST You need to order the following items for the front end of your vehicle. Shock Absorber 2 Ea Leaf Springs 2 Ea Leaf Springs Fitment Kit 1 Kt Steering Damper (Optional) 1 Ea

| REA | REAR | | | | | | | |
|--------------------------------------|---|---|----|--|--|--|--|--|
| REAR SUSPENSION CHECK LIST | | | | | | | | |
| You need to order the following item | You need to order the following items for the rear end of your vehicle. | | | | | | | |
| | Shock Absorber | 2 | Ea | | | | | |
| | Leaf Spring | 2 | Ea | | | | | |
| | Leaf Spring Fitment Kit | 1 | Kt | | | | | |
| | | | | | | | | |
| | | | | | | | | |

| CONTENT | DESCRIPTION | QTY | PART NO | RRP |
|---------|---------------|-----|----------------|--------|
| NI | ROGEN GAS - S | НО | CK ABSORBER | |
| | OE Height | 2 | BD1134T | -\$ Ea |
| | 50mm Lift | 2 | BD1109T | Ф Са |
| | FOAM CEL | L - | SHOCK ABSORB | ER |
| | OE Height | 2 | FC41134 | |
| | 50mm Lift | 2 | FC41109 | -\$ Ea |
| | 40MM ADJUST | ABI | E - SHOCK ABSO | ORBER |
| | OE Height | 2 | BM401134 | £ 5- |
| | 50mm Lift | 2 | BM401109 | -\$ Ea |

| CONTENT | DESCRIPTION | QTY | PART NO | RRP |
|---------|-------------------------------|-----|-----------------|-------|
| NIT | TROGEN GAS - SH | 100 | CK ABSORBER | |
| | OE Height - 04/1979 - 1983 | 2 | BD1382T | |
| | 50mm Lift - 04/1979 - 1983 | 2 | BD1388T | s Ea |
| | OE Height - 11/1983 - 1997 | 2 | BD1350T | р са |
| | 50mm Lift - 11/1983 - 1997 | 2 | BD1377T | |
| | FOAM CEL | L - | SHOCK ABSORBE | ER . |
| Å | OE Height - 04/1979 - 1983 | 2 | FC41382 | |
| | 50mm Lift - 04/1979 - 1983 | 2 | FC41388 | \$ Ea |
| I | OE Height - 11/1983 - 1997 | 2 | FC41350 | р са |
| 8 | 50mm Lift - 11/1983 - 1997 | 2 | FC41377 | |
| | 40MM ADJUSTA | ABL | LE - SHOCK ABSO | RBER |
| | OE Height - 04/1979 - 1983 | 2 | BM401382 | |
| | 50mm Lift - 04/1979 - 1983 | 2 | BM401388 | \$ Ea |
| | OE Height - 11/1983 - 1997 | 2 | BM401350 | φ ⊑a |
| | 50mm Lift - 11/1983 - 1997 | 2 | BM401377 | |

| | LEAF SF | PRI | NG | | |
|--|-------------------|-----|--------|----|----|
| | Up to Steel bar | 1 | T75-LH | \$ | Ea |
| | | 1 | T75-RH | \$ | Ea |
| | Steel Bar & Winch | 1 | T78-LH | \$ | Ea |
| | | 1 | T78-RH | \$ | Ea |
| Note: 1 Left hand and 1 right hand side leaf spring pack should be ordered | | | | | |

| LEAF SPRINGS | | | | | | |
|---|---------------------|---|------------|----|----|--|
| | 0-300kg load | 1 | T46C-LH | \$ | Ea | |
| | 0-300kg load | 1 | T46C-RH | \$ | Ea | |
| | CONSTANT 300kg load | 1 | T46L-LH | \$ | Ea | |
| | CONSTANT 300kg load | 1 | T46L-RH | \$ | Ea | |
| | CONSTANT 500kg load | 2 | BP-002-XHD | \$ | Ea | |
| Note: 1 Left hand and 1 right hand side leaf spring pack should be ordered | | | | | | |

| LEAF SPRING FITMENT KIT | | | | | | | |
|--|------------------------------|---|----------|----------|-------|--|--|
| | Urethane Shackle bush kit | | | TDUK-014 | | | |
| | U-Bolt kit | 1 | | TDUB-015 | | | |
| \cap | U-Bolt kit | | TDEK 000 | TDUB-016 | \$ Kt | | |
| | Greaseable Shackle kit | | TDFK-023 | TDGS-384 | \$ KI | | |
| ······································ | Greaseable Pin kit | | | TDGP-385 | | | |
| | Adjustable Diff Locator | | | TDDL-001 | | | |

| LEAF SPRING FITMENT KIT | | | | | | | |
|-------------------------|------------------------------|---|---------|----------|----------|-------|--|
| | Urethane Shackle bush kit | | | TDUK-015 | | | |
| \cap | U-Bolt kit | | | TDUB-016 | | | |
| | Greaseable Shackle kit | 1 | 1 | TDFK-022 | TDGS-386 | \$ Kt | |
| | Greaseable Pin kit | | | TDGP-385 | | | |





| FRONT | | | | | | | | |
|-------------|--------------------|-----|------------|-----|----|--|--|--|
| CONTENT | DESCRIPTION | ΩTΥ | PART NO | RRP | | | | |
| | STEERING DAMPERS | | | | | | | |
| • | Replacement damper | 1 | EXT5500 | \$ | Ea | | | |
| <u> </u> | Return to Center | 1 | SS5500-M/S | \$ | Ea | | | |
| <u>~</u> ‡, | Return to Center | 1 | SS5500-P/S | \$ | Ea | | | |
| O@ | 9 Stage Adjustable | 1 | SV5500 | \$ | Ea | | | |

| REAR | | | | | | | |
|---------|---------------------------|--|--|--|--|--|--|
| CONTENT | ENT DESCRIPTION 🗟 PART NO | | | | | | |
| | | | | | | | |
| | | | | | | | |
| | | | | | | | |
| | | | | | | | |
| | | | | | | | |

| F | RONT INDIVIDUA | L C | OMPONENTS | | | |
|--|----------------------------|-----|-----------|----|----|--|
| | Urethane Shackle bush kit | 1 | TDUK-014 | \$ | Kt | |
| \bigcap | U-Bolt kit D/S | 1 | TDUB-015 | \$ | Kt | |
| \cap | U-Bolt kit P/S | 1 | TDUB-016 | \$ | Kt | |
| | Greaseable Shackle kit | 1 | TDGS-384 | \$ | Kt | |
| ······································ | Greaseable Pin kit | 1 | TDGP-385 | \$ | Kt | |
| O | Adjustable Diff Locator | 1 | TDDL-001 | \$ | Ea | |
| Fits with all kits | | | | | | |

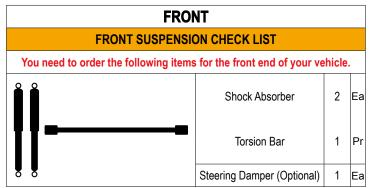
| F | REAR INDIVIDUAL | . CC | OMPONENTS | |
|-----------|---------------------------|------|-----------|----------|
| | Urethane Shackle bush kit | 1 | TDUK-015 | \$ Kt |
| \bigcap | U-Bolt kit | 2 | TDUB-016 | \$ Kt |
| T | Greaseable Shackle kit | 1 | TDGP-385 | \$ Kt |
| | Greaseable Pin kit | 1 | TDGS-386 | \$ Kt |

| FRONT REPLACEMENT BUSHES (QTY PER SHOCK) | | | | | | |
|--|---------------------|---|--------|----|----|--|
| | Fits top pin | 2 | TW959 | \$ | Ea | |
| | Fits bottom eyering | 1 | 412773 | \$ | Ea | |

| REAR REPLACEMENT BUSHES (QTY PER SHOCK) | | | | | |
|---|--|---|----------|----|----|
| 8 | Fits top and bottom eyering For #1350, #1377 | 2 | ADJ00191 | \$ | Ea |
| | Fits top and bottom eyering For #1382, #1388 | 2 | 404702 | \$ | Ea |







| REAR | | | | | |
|---------------------------------------|-----------------------------|--------|----|--|--|
| REAR SUSPENSIO | N CHECK LIST | | | | |
| You need to order the following items | for the rear end of your ve | hicle. | | | |
| | Shock Absorber | 2 | Ea | | |
| | Leaf Spring | 2 | Ea | | |
| | Leaf Spring Fitment Kit | 1 | Kt | | |
| | | | | | |
| 8 8 −− | | | | | |

| CONTENT | DESCRIPTION | ΩTY | PART NO | RRP | |
|---------|------------------|----------|------------|------|----|
| F | FOAM CELL - SHO | Ck | ABSORBER | | |
| ů | 50mm Lift 2 FC41 | FC41127B | | | |
| 8 | 100mm Lift | 2 | FC41127/4B | \$ E | :a |

| CONTENT | DESCRIPTION | QTY | PART NO | RRP | | |
|-------------------------------|--------------|-----|-----------------|-------------|--|--|
| NITROGEN GAS - SHOCK ABSORBER | | | | | | |
| | OE Height | 2 | BD1350T | s Ea | | |
| ٩ | 50mm lift | 2 | BD1377T | р Еа | | |
| | FOAM CEL | L - | SHOCK ABSORBE | ER | | |
| | OE Height | 2 | FC41350 | | | |
| | 50mm lift | 2 | FC41377 | \$ Ea | | |
| 8 | 100mm lift | 2 | FC41377/4 | | | |
| | 40MM ADJUSTA | λBI | LE - SHOCK ABSO | RBER | | |
| | OE Height | 2 | BM401350 | Ф Го | | |
| | 50mm lift | 2 | BM401377 | \$ Ea | | |

| TORSION BAR | | | | | |
|---|----|----|--|--|--|
| | \$ | Pr | | | |
| Adjust torsion bars after fitting shocks - Ensure a minimum of 60mm droop is maintained. | | | | | |

| LEAF SPRINGS | | | | | |
|--------------|---------------------|---|----------|----|----|
| | 0-300kg load | 2 | BP-007 | \$ | Ea |
| | CONSTANT 300kg load | 2 | BP-007H | \$ | Ea |
| | CONSTANT 500kg load | 2 | BP-007HH | \$ | Ea |

| STEERING DAMPERS | | | | | | |
|------------------|--------------------|---|------------|----|----|--|
| | Replacement damper | 1 | EXT5510 | \$ | Ea | |
| <u> </u> | Return to Center | 1 | SS5510-P/S | \$ | Ea | |

| LEAF SPRING FITMENT KIT | | | | | | | | |
|-------------------------|---------------------------|---|----------|------------|-------|--|--|--|
| | Urethane Shackle bush kit | | | TDUK-065 | | | | |
| \cap | U-Bolt kit | 1 | TDFK-024 | TDUB-016 | ¢ 1/4 | | | |
| | Greaseable Shackle kit | | | TDGS-386/1 | \$ Kt | | | |
| *** | Greaseable Pin kit | | | TDGP-668 | | | | |





| FRONT | | | | | | |
|---------|-------------|-----|---------|-----|--|--|
| CONTENT | DESCRIPTION | QTY | PART NO | RRP | | |

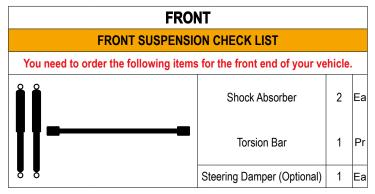
| | REAR | | | | | | | |
|-----------|------------------------------|---------|------------|----|-----|--|--|--|
| CONTENT | DESCRIPTION | PART NO | | | RRP | | | |
| F | REAR INDIVIDUAL COMPONENTS | | | | | | | |
| | Urethane Shackle bush kit | 1 | TDUK-065 | \$ | Kt | | | |
| \bigcap | U-Bolt kit | 2 | TDUB-016 | \$ | Kt | | | |
| | Greaseable Shackle kit | 1 | TDGS-386/1 | \$ | Kt | | | |
| | Greaseable Pin kit | 1 | TDGP-668 | \$ | Kt | | | |

| FRONT REPLACEMENT BUSHES (QTY PER SHOCK) | | | | | | |
|--|---------------------|---|----------|----|----|--|
| | Fits top pin | 2 | TW959 | \$ | Ea | |
| | Fits bottom eyering | 1 | TW038-16 | \$ | Ea | |

| REAR REPLACEMENT BUSHES (QTY PER SHOCK) | | | | | |
|---|-----------------------------|---|----------|----|----|
| 8 | Fits top and bottom eyering | 2 | ADJ00191 | \$ | Ea |







| REAR | | | | | | | | |
|---------------------------------------|---|---|----|--|--|--|--|--|
| REAR SUSPENSION | REAR SUSPENSION CHECK LIST | | | | | | | |
| You need to order the following items | You need to order the following items for the rear end of your vehicle. | | | | | | | |
| | Shock Absorber | 2 | Ea | | | | | |
| | Leaf Spring | 2 | Ea | | | | | |
| | Leaf Spring Fitment Kit | 1 | Kt | | | | | |
| | | | | | | | | |
| 88 | | | | | | | | |

| CONTENT | DESCRIPTION E PART NO | | RRP | |
|---------|-----------------------|----|------------|-------|
| F | OAM CELL - SHO | CK | ABSORBER | |
| ٥ | 50mm Lift | 2 | FC41127B | |
| 8 | 100mm Lift | 2 | FC41127B/4 | \$ Ea |

| CONTENT | DESCRIPTION | ₫Ţ | PART NO | RRP | | | |
|---------|-------------------------------|-----|-----------------|-------|--|--|--|
| NIT | NITROGEN GAS - SHOCK ABSORBER | | | | | | |
| | OE Height - RHS | 1 | BD1350T | | | | |
| | OE Height - LHS | 1 | BD1377T | \$ Ea | | | |
| | 50mm lift | 2 | BD1377T | | | | |
| | FOAM CEL | L - | SHOCK ABSORBI | ≣R | | | |
| | OE Height - RHS | 1 | FC41350 | | | | |
| | OE Height - LHS | 1 | FC41377 | \$ Ea | | | |
| | 50mm lift | 2 | FC41377 | \$ Ea | | | |
| 8 | 100mm lift | 2 | FC41377/4 | | | | |
| | 40MM ADJUSTA | \BI | LE - SHOCK ABSO | RBER | | | |
| | OE Height - RHS | 1 | BM401350 | | | | |
| | OE Height - LHS | 1 | BM401377 | \$ Ea | | | |
| | 50mm lift | 2 | BM401377 | | | | |

| TORSION BAR | | | | | | |
|---|---------------|---|-----------|----|----|--|
| - | 26mm / 1064mm | 1 | 4WTB-1646 | \$ | Pr | |
| Adjust torsion bars after fitting shocks - Ensure a minimum of 60mm droop is maintained. | | | | | | |

| LEAF SPRINGS | | | | | |
|---|---------------------|---|----------|----|-----|
| | 0.200kg load | 1 | T79C-LH | • | |
| | 0-300kg load | 1 | T79C-RH | \$ | Ea |
| | CONOTANT 2001 | 1 | T79L-LH | • | Го. |
| | CONSTANT 300kg load | 1 | T79L-RH | \$ | Ea |
| | CONCTANT FOOKs load | 1 | T79LL-LH | • | Го |
| | CONSTANT 500kg load | 1 | T79LL-RH | \$ | Ea |
| Note: 1 Left hand and 1 right hand side leaf spring pack should be ordered | | | | | |

| LEAF SPRING FITMENT KIT | | | | | | | | |
|---|---------------------------|---|----------|------------|-------|--|--|--|
| | Urethane Shackle bush kit | | | TDUK-038 | | | | |
| \cap | U-Bolt kit | | TDEK 625 | TDUB-016 | | | | |
| 3 4 5 5 5 5 5 5 5 5 5 5 5 5 5 5 5 5 5 5 | Greaseable Shackle kit | 1 | TDFK-025 | TDGS-386/1 | \$ Kt | | | |
| | Greaseable Pin kit | | | TDGP-668 | | | | |





| CONTENT | DESCRIPTION | ΩTY | PART NO | RRP | | | |
|------------------|--------------------|-----|------------|-----|----|--|--|
| STEERING DAMPERS | | | | | | | |
| | HD Steering Damper | 1 | EXT5510 | \$ | Ea | | |
| <u></u> | Return to Center | 1 | SS5513-P/S | \$ | Ea | | |
| O | 9 Stage Adjustable | 1 | SV5513 | \$ | Ea | | |

| CONTENT | DESCRIPTION | QTY | PART NO | RRP | | |
|---------|-------------|-----|---------|-----|--|--|
| | | | | | | |
| | | | | | | |
| | | | | | | |

| REAR INDIVIDUAL COMPONENTS | | | | | | |
|----------------------------|------------------------------|---|------------|----|----|--|
| | Urethane Shackle bush kit | 1 | TDUK-038 | \$ | Kt | |
| \bigcap | U-Bolt kit | 2 | TDUB-016 | \$ | Kt | |
| | Greaseable Shackle kit | 1 | TDGS-386/1 | \$ | Kt | |
| | Greaseable Pin kit | 1 | TDGP-668 | \$ | Kt | |

| FRONT REPLACEMENT BUSHES (QTY PER SHOCK) | | | | | | |
|--|---------------------|---|----------|----|----|--|
| | Fits top pin | 2 | TW959 | \$ | Ea | |
| | Fits bottom eyering | 1 | TW038-16 | \$ | Ea | |

| REAR REPLACEMENT BUSHES (QTY PER SHOCK) | | | | | |
|---|--------------------------------|---|----------|----|----|
| 8 | Fits top and bottom eyering | 2 | ADJ00191 | \$ | Ea |





FRONT FRONT SUSPENSION CHECK LIST You need to order the following items for the front end of your vehicle. Ea Assembled struts OR 2 Struts Ea Coil Springs Pr 1 Strut Top (Optional) 1 Ea Pr Upper Control Arms (Optional) 1

| CONTENT | DESCRIPTION | QTY | PART NO | RRP | | |
|----------|--|------|-----------------------------|--------|--|--|
| А | SSEMBLED STRU | TS | - FOAM CELL | | | |
| Assembl | ed struts are made up of | :1 x | strut, 1 x coil 1 x strut t | ор | | |
| | Un to Stool har | 1 | TOY-026/03-LH | -\$ Ea | | |
| | Up to Steel bar | 1 | TOY-026/03-RH | тъ са | | |
| | With Steel Bar | 1 | TOY-026/04-LH | -\$ Ea | | |
| | & Winch | 1 | TOY-026/04-RH | тъ са | | |
| *** | OF Unight | 1 | TOY-026/06-LH | -\$ Ea | | |
| 3 | OE Height | 1 | TOY-026/06-RH | ъ ⊏а | | |
| \$ | ASSEMBLED ST | RU | TS - 40MM ADJU | STABLE | | |
| | Assembled struts are made up of: 1 x strut, 1 x coil 1 x strut top | | | | | |
| • | Up to Steel bar | 1 | TOY-026/01-LH | -\$ Ea | | |
| | | 1 | TOY-026/01-RH | ф La | | |
| | With Steel Bar | 1 | TOY-026/02-LH | -\$ Ea | | |
| | & Winch | 1 | TOY-026/02-RH | ψ La | | |
| | STRUT - FO | ΑN | CELL | | | |
| İ | Up to 40mm Lift - Strut Only/ No Coil/ No Strut top | 2 | FC404600 | \$ Ea | | |
| I | STRUT - | 401 | MM ADJUSTABLE | | | |
| Ţ | Up to 40mm Lift - Strut Only/ No Coil/ No Strut top | 2 | BM404600 | \$ Ea | | |

| REAR | | | | | | | | |
|---|---------------------------|---|----|--|--|--|--|--|
| REAR SUSPENSION CHECK LIST | | | | | | | | |
| You need to order the following items for the rear end of your vehicle. | | | | | | | | |
| | Shock Absorber | 2 | Ea | | | | | |
| | Leaf Springs | 2 | Ea | | | | | |
| | Leaf Spring Fitment Kit | 1 | Kt | | | | | |
| | Bellows Airbag (Optional) | 1 | Kt | | | | | |
| | | | | | | | | |
| 0 0 | | | | | | | | |

| CONTENT | DESCRIPTION | QTY | PART NO | RRP | | | |
|----------------------------|--------------|-----|----------------|--------|--|--|--|
| FOAM CELL - SHOCK ABSORBER | | | | | | | |
| | OE Height | 2 | FC41350 | \$ Ea | | | |
| | 40mm Lift | 2 | FC41376 | | | | |
| | 40MM ADJUSTA | BL | E - SHOCK ABSO | RBER | | | |
| 8 | OE Height | 2 | BM401350 | ⊹\$ Ea | | | |
| | 40mm Lift | 2 | BM401376 | ф Еа | | | |

| | COIL SPI | RIN | IGS | |
|--|---------------------------|-----|---------|----------|
| | OE Height | 1 | TDC974S | \$ Pr |
| | Up to Steel Bar | 1 | TDC974 | \$ Pr |
| | With Steel Bar & Winch | 1 | TDC974H | \$ Pr |

| LEAF SPI | RIN | IGS | |
|---------------------|-----|-------|----------|
| 0-300kg load | 2 | T80C | \$ Ea |
| CONSTANT 300kg load | 2 | T80L | \$ Ea |
| CONSTANT 500kg load | 2 | T80LL | \$ Ea |





| FRONT | | | | | | |
|---------|-------------|-----|---------|-----|--|--|
| CONTENT | DESCRIPTION | QTY | PART NO | RRP | | |

| REAR | | | | | | |
|-------------------------|---|-----|----------|----|-----|--|
| CONTENT | DESCRIPTION | QTY | PART NO | | RRP | |
| LEAF SPRING FITMENT KIT | | | | | | |
| | Urethane Shackle bush kit U-Bolt kit Greaseable Shackle kit Greaseable Pin kit | 1 | TDFK-026 | \$ | Kt | |

| UPPER CONTROL ARMS | | | | | | | |
|--------------------|--------------------|---|----------|----|----|--|--|
| UU | Upper Control Arms | 1 | TDCA-002 | \$ | Pr | | |

Fitment of Tough Dog Upper Control arms to vehicles that have lifts fitted greater than 50mm may suffer from premature ball joint failure due to droop lengths. The use of strut spacers may also affect the performance and longevity of the UCA ball joint due to the limitations of the spherical bearing housing being breached or bound at full suspension droop. There will be no warranty either expressed or implied if the vehicle is used out of legal driving conditions that will include, but is not limited to, jumping of the vehicle.

| AIR ASSIST - BELLOWS | | | | | | | |
|--|--------------------------------|---|----------|----|----|--|--|
| | Bellows Bag Kit - OE Height | 1 | TDAA-123 | \$ | Kt | | |
| | Bellows Bag Kit - 40mm Lift | 1 | TDAA-112 | \$ | Kt | | |
| Note: Separate Air Assist components can be viewed on page 14. | | | | | | | |

| UPPER CONTROL ARMS - REPLACEMENT COMPONENTS | | | | | | | |
|---|--|---|----------|----|----|--|--|
| | Bush Kit to fit one UCA - for TDCA-002 | 1 | TDSK-001 | \$ | Ea | | |
| | Ball joint kit to fit one UCA - for TDCA-002 | 1 | TDSK-002 | \$ | Ea | | |

| FRONT INDIVIDUAL COMPONENTS | | | | | | | |
|-----------------------------|---|---|----------|----|----|--|--|
| T :0 | Strut Top | 2 | TOY-1083 | \$ | Ea | | |
| •• •• | Sway Bar Spacer kit - 76mm hole spacing | 1 | TDSP-011 | \$ | Ea | | |

| Wireless Air System Suits Bellows Airbags | 1 | TDAS-001 | \$ Kt |
|--|---|------------|----------|
| SEAD INDUITION | | OMBONENITO | |

AIR ASSIST - BELLOWS WIRELESS AIR SYSTEM

| REAR INDIVIDUAL COMPONENTS | | | | | | | | | |
|----------------------------|------------------------------|---|----------|----|----|--|--|--|--|
| | Urethane shackle bush kit | 1 | TDUK-067 | \$ | Kt | | | | |
| \bigcap | U-Bolt kit | 2 | TDUB-016 | \$ | Kt | | | | |
| | Greaseable Shackle kit | 1 | TDGS-389 | \$ | Kt | | | | |
| | Greaseable Pin kit | 1 | TDGP-668 | \$ | Kt | | | | |

| FRONT RE | EPLACEMENT BU | SH | ES (QTY PER SHO | OCK) | |
|----------|---------------------|----|-----------------|------|----|
| | Fits bottom eyering | 1 | ADJ300/40A | \$ | Ea |

| REAR REPLACEMENT BUSHES (QTY PER SHOCK) | | | | | | | | | |
|---|---------------------|---|----------|----|----|--|--|--|--|
| 8 | Fits top eyering | 2 | 415024 | \$ | Ea | | | | |
| 8 | Fits bottom eyering | 2 | ADJ00191 | \$ | Ea | | | | |





Note: The new 2022 Toyota Hilux Rogue Wide Track from October 2022 onwards is not compatible with the Tough Dog suspension kits offered. It is wider than the current Hilux Rogue on offer. We currently do not have suspension for the October 2022 onwards Toyota Hilux Rogue Wide Track

FRONT FRONT SUSPENSION CHECK LIST You need to order the following items for the front end of your vehicle. 2 Ea Assembled struts OR 2 Struts Ea Coil Springs Pr Ea Upper Control Arms (Optional) 1 Pr

| REAR SUSPENSION CHECK LIST | | | | | | | | |
|----------------------------|------------------------|-------------------------------|-------|----|--|--|--|--|
| You need to or | der the following item | s for the rear end of your ve | hicle | | | | | |
| | | Shock Absorber | 2 | Ea | | | | |
| | مي | Leaf Springs | 2 | Ea | | | | |
| 0 | | Leaf Spring Fitment Kit | 1 | Kt | | | | |
| II3 | | Bellows Airbag (Optional) | 1 | Kt | | | | |
| ▎▐▋▋█▗ | | | | | | | | |
| 0 0 | | | | | | | | |
| CONTENT | DECORPTION | ≻ BARTNO | | | | | | |
| CONTENT | DESCRIPTION | PART NO | RR | Р | | | | |

REAR

| | | Oh | · · · | | | | | |
|----------|---|-------------------------------|------------------------------|---------|-----|--|--|--|
| CONTENT | DESCRIPTION | QTY | PART NO | RR | Р | | | |
| А | SSEMBLED STRU | TS | - FOAM CELL | | | | | |
| Assemble | ed struts are made up of | f: 1 x | strut, 1 x coil 1 x strut to | р | | | | |
| | Up to Steel bar | 1 | TOY-027/05-LH | œ. | | | | |
| | - OE Height | Height 1 TOY-027/05-RH | TOY-027/05-RH | \$ | Ea | | | |
| | No Accessories | 1 | TOY-027/06-RH | Φ. | | | | |
| | No Accessories | 1 | TOY-027/06-LH | \$ | Ea | | | |
| | With Steel Bar | 1 | TOY-027/07-LH | -\$ | Ea | | | |
| | With Otoci Bai | 1 | TOY-027/07-RH | Ψ | Lu | | | |
| | With Steel Bar | 1 | TOY-027/08-LH | \$ | Ea | | | |
| 3 | & Winch | 1 | TOY-027/08-RH | Ф | La | | | |
| | ASSEMBLED STRUTS - 40MM ADJUSTABLE | | | | | | | |
| * | Assembled struts are n | nade | up of: 1 x strut, 1 x coil 1 | x strut | top | | | |
| 8 | Up to Steel bar | 1 | TOY-027/01-LH | \$ | Ea | | | |
| | - OE Height | 1 | TOY-027/01-RH | φ | La | | | |
| | No Accessories | 1 | TOY-027/02-RH | -\$ | Ea | | | |
| | NO Accessories | 1 | TOY-027/02-LH | φ | La | | | |
| | With Steel Bar | 1 | TOY-027/03-LH | e. | Г. | | | |
| | Willi Steel Bai | 1 | TOY-027/03-RH | \$ | Ea | | | |
| | With Steel Bar | 1 | TOY-027/04-LH | \$ | Ea | | | |
| | & Winch | 1 | TOY-027/04-RH | Ψ | La | | | |
| | STRUT - FO | AM | CELL | | | | | |
| Ī | Up to 40mm Lift - Strut Only/ No Coil/ No Strut top | 2 | FC404600 | \$ | Ea | | | |
| I | STRUT - | 40N | MM ADJUSTABLE | | | | | |
| Ţ | Up to 40mm Lift - Strut Only/ No Coil/ No Strut top | 2 | BM404600 | \$ | Ea | | | |

| CONTENT | DESCRIPTION | Ø | FARTINO | ININE | | | | | | |
|---------|---|----------------------|--|----------------------------|----|--|--|--|--|--|
| NIT | NITROGEN GAS - SHOCK ABSORBER | | | | | | | | | |
| | 40mm lift - Comfort Use Only | 2 | BD3015T | \$ | Ea | | | | | |
| | FOAM CELI | | SHOCK ABSORBI | ≣R | | | | | | |
| | OE Height only | 2 | FC43014 | \$ | Ea | | | | | |
| | 40mm lift - Super Soft | 2 | FC43036 | \$ | Ea | | | | | |
| | 40mm Lift | 2 | FC43015 | \$ | Ea | | | | | |
| Î | Shock control is not s or 800kg load leaf sp Use this shock | uita ring only | e for Supper Soft Comfo ible for CONSTANT 300k s. Do not use with these with 0-300kg load sprin | g, 500kg springs ngs | • | | | | | |
| | 40WIW ADJUSTA | (DI | LE - SHUCK ABSC | KDER | • | | | | | |
| 8 | OE Height | 2 | BM403014 | - \$ | Ea | | | | | |
| | 40mm Lift | 2 | BM403015 | \P | ⊏a | | | | | |

FOR GVM UPGRADES, SEE PAGE 234



HILUX GUN125R, GUN126R, GGN125R - 4X4 10/2015 ON EST. LIFT FRONT: 40MM | REAR: 40MM



Note: The new 2022 Toyota Hilux Rogue Wide Track from October 2022 onwards is not compatible with the Tough Dog suspension kits offered. It is wider than the current Hilux Rogue on offer. We currently do not have suspension for the October 2022 onwards Toyota Hilux Rogue Wide Track

| FRONT | | | | | | | | | |
|-----------------------------------|---------------------------|---|----------|----|----|--|--|--|--|
| CONTENT DESCRIPTION E PART NO RRP | | | | | | | | | |
| COIL SPRINGS | | | | | | | | | |
| | OE Height | 1 | TDC983S | \$ | Pr | | | | |
| M | No Accessories | 1 | TDC983 | \$ | Pr | | | | |
| | With Steel bar | 1 | TDC974H | | Pr | | | | |
| | With Steel Bar & Winch | 1 | TDC974HH | \$ | Pr | | | | |

| REAR | | | | | | | | |
|--------------|---|---|--------|----|----|--|--|--|
| CONTENT | ENT DESCRIPTION 💍 PART NO RR | | | | | | | |
| LEAF SPRINGS | | | | | | | | |
| | 0-300kg load | 2 | T81C | \$ | Ea | | | |
| ao | CONSTANT 300kg load | 2 | T81L | \$ | Ea | | | |
| | CONSTANT 500kg load - Use TDUB-016HD | 2 | T81LL | \$ | Ea | | | |
| | CONSTANT 800kg load - Use TDUB-016HD | 2 | T81XHD | \$ | Ea | | | |

| LEAF SPRING FITMENT KIT - SUITS T81C & L | | | | | | | | |
|--|------------------------------|----|-----------|------------|----------|-------|--|--|
| | Urethane Shackle bush kit | | | TDUK-067 | | | | |
| | U-Bolt kit | 1 | 1 TDFK | TDFK-027 | TDUB-016 | \$ Kt | | |
| | Greaseable Shackle kit | | | 1DFR-021 | TDGS-392 | φ Κι | | |
| 1 1 | Greaseable Pin kit | | | TDGP-668 | | | | |
| | LEAF SPRING FIT | MI | ENT KIT - | SUITS L | L & XHD | | | |
| | Urethane Shackle bush kit | | | TDUK-067 | | | | |
| | U-Bolt kit | 1 | TDFK-028 | TDUB-016HD | \$ Kt | | | |
| <u>-</u> | Greaseable Shackle kit | | | 1D1 N-020 | TDGS-392 | Ψ Kt | | |
| - | Greaseable Pin kit | | | TDGP-668 | | | | |

| UPPER CONTROL ARMS | | | | | | |
|--------------------|--------------------|---|----------|----|----|--|
| UU | Upper Control Arms | 1 | TDCA-002 | \$ | Pr | |

Fitment of Tough Dog Upper Control arms to vehicles that have lifts fitted greater than 50mm may suffer from premature ball joint failure due to droop lengths. The use of strut spacers may also affect the performance and longevity of the UCA ball joint due to the limitations of the spherical bearing housing being breached or bound at full suspension droop. There will be no warranty either expressed or implied if the vehicle is used out of legal driving conditions that will include, but is not limited to, jumping of the vehicle.

| AIR ASSIST - BELLOWS | | | | | | | |
|---|---------------------------------|---|----------|----|----|--|--|
| | Bellows Bag kit - OEM Height | 1 | TDAA-122 | \$ | Kt | | |
| | Bellows Bag kit - 40mm Lift | 1 | TDAA-113 | \$ | Kt | | |
| Note: Separate Air Assist components can be viewed on page 14. | | | | | | | |

| UPPER CONTROL ARM | S - REPLA | ACEMENT CON | /IPONEN | TS |
|------------------------------|-------------------------|-------------|---------|----|
| Bush Kit to fit - for TDC | one UCA A-002 | TDSK-001 | \$ | Ea |
| Ball joint kit UCA - for TE | to fit one OCA-002 1 | TDSK-002 | \$ | Ea |

| FRONT INDIVIDUAL COMPONENTS | | | | | | | |
|-----------------------------|---------------------|---|----------|----|----|--|--|
| 4 | Strut Top | 2 | TOY-1083 | \$ | Ea | | |
| •• •• | Sway Bar Spacer kit | 1 | TDSP-023 | \$ | Ea | | |

| AIR ASSIST - BELLOWS WIRELESS AIR SYSTEM | | | | | | | |
|--|--|---|----------|----|----|--|--|
| | Wireless Air System Suits Bellows Airbags | 1 | TDAS-001 | \$ | Kt | | |

PEAR INDIVIDUAL COMPONENTS

| · | CEAR INDIVIDUAL | C | DIMPONENTS | |
|--------|---|---|------------|----------|
| | Urethane Shackle bush kit | 1 | TDUK-067 | \$ Kt |
| \cap | U-Bolt kit | 2 | TDUB-016 | \$ Kt |
| \cap | U-Bolt kit Fits with T81LL & T81XHD | 2 | TDUB-016HD | \$ Kt |
| | Greaseable Shackle kit | 1 | TDGS-392 | \$ Kt |
| ···· | Greaseable Pin kit | 1 | TDGP-668 | \$ Kt |
| • | Driveshaft Spacer kit | 1 | TDSP-010 | \$ Ea |

| FRONT REPLACEMENT BUSHES (QTY PER SHOCK) | | | | | |
|--|---------------------|---|------------|----|----|
| | Fits bottom eyering | 1 | ADJ300/40A | \$ | Ea |

| REAR REPLACEMENT BUSHES (QTY PER SHOCK) | | | | | | | |
|---|-----------------------------|---|----------|----|----|--|--|
| 8 | Fits top and bottom evering | 2 | ADJ00191 | \$ | Ea | | |

Note: Fit driveshaft spacer kit if vibration occurs



TOYOTA HILUX GUN125R, GGN125R - WORKMATE 4X2 HI RIDER 10/2015 ON



FRONT SUSPENSION CHECK LIST You need to order the following items for the front end of your vehicle. Struts 2 Ea Strut Top (Optional) 2 Ea

| REAR | | | | | | |
|---------------------------------------|-------------------------------|-------|----|--|--|--|
| REAR SUSPENSION | N CHECK LIST | | | | | |
| You need to order the following items | s for the rear end of your ve | hicle | | | | |
| | Shock Absorber | 2 | Ea | | | |
| | Leaf Spring | 2 | Ea | | | |
| | Leaf Spring Fitment Kit | 1 | Kt | | | |
| | | | | | | |
| | | | | | | |
| | | | | | | |

| CONTENT | DESCRIPTION | QTY | PART NO | RF | RP | | | |
|---------|--|-----|---------------|----|----|--|--|--|
| | STRUT - FOAM CELL | | | | | | | |
| Ĭ | OEM Height - Strut Only/ No Coil/ No Strut top | 2 | FC404600 | \$ | Ea | | | |
| I | STRUT - | 40I | MM ADJUSTABLE | | | | | |
| | OEM Height - Strut Only/ No Coil/ No Strut top | 2 | BM404600 | \$ | Ea | | | |

| CONTENT | DESCRIPTION | QTY | PART NO | RF | RP | | | |
|---------|----------------------------|-----|-----------------|-----|----|--|--|--|
| F | FOAM CELL - SHOCK ABSORBER | | | | | | | |
| Î | Standard Height | 2 | FC43015 | \$ | Ea | | | |
| 1 | 40MM ADJUSTA | \BI | LE - SHOCK ABSO | RBE | R | | | |
| 8 | Standard Height | 2 | BM403015 | \$ | Ea | | | |

Note: The Note: The 4X2 Tough Dog rear suspension upgrade allows a vehicle to maintain factory ride height while carrying heavy payloads for extended periods of time. The suspension upgrade is not designed to increase the vehicle's ride height like traditional Tough Dog suspension solutions, instead these solutions assist the vehicle to carry its maximum OEM payload without suspension sag.

| LEAF SPRINGS | | | | | | | |
|--------------|---|---|--------|----|----|--|--|
| | CONSTANT 200kg load | 2 | T81C | \$ | Ea | | |
| مر یو | CONSTANT 400kg load | 2 | T81L | \$ | Ea | | |
| | CONSTANT 600kg load - Use TDUB-016HD | 2 | T81LL | \$ | Ea | | |
| | CONSTANT 900kg load - Use TDUB-016HD | 2 | T81XHD | \$ | Ea | | |



TOYOTA HILUX GUN125R, GGN125R - WORKMATE 4X2 HI RIDER 10/2015 ON



| FRONT | | | | | | |
|---------|-------------|-----|---------|-----|--|--|
| CONTENT | DESCRIPTION | QTY | PART NO | RRP | | |

| REAR | | | | | | | |
|--|---------------------------|-----|-----------|------------|----------|------|--|
| CONTENT | DESCRIPTION | QTY | PAR' | T NO | RRP | | |
| LEAF SPRING FITMENT KIT - SUITS T81C & L | | | | | | | |
| | Urethane Shackle bush kit | | | TDUK-067 | | | |
| | U-Bolt kit | 1 | TDFK-027 | TDUB-016 | \$ Kt | | |
| \cap | Greaseable Shackle kit | | 1D1 K-027 | TDGS-392 | φ Kt | | |
| 1 1 | Greaseable Pin kit | | | TDGP-668 | | | |
| | LEAF SPRING FIT | M | ENT KIT - | SUITS LI | _ & XHD | | |
| | Urethane Shackle bush kit | | | TDUK-067 | | | |
| 4 1 | U-Bolt kit | 1 | TDFK-028 | TDUB-016HD | \$ Kt | | |
| | Greaseable Shackle kit | | 1 | 1 D1 K-020 | TDGS-392 | φ Kt | |
| _ 1 | Greaseable Pin kit | | | TDGP-668 | | | |

| F | RONT INDIVIDUAL | _ C | OMPONENTS | |
|----------|---|-----|-----------|----------|
| 1 | Strut Top | 2 | TOY-1083 | \$ Ea |
| •••• | Sway Bar Spacer kit - 86mm hole spacing | 1 | TDSP-023 | \$ Ea |

| REAR INDIVIDUAL COMPONENTS | | | | | |
|---|---|---|------------|----|----|
| | Urethane Shackle bush kit | 1 | TDUK-067 | \$ | Kt |
| \cap | U-Bolt kit | 2 | TDUB-016 | \$ | Kt |
| \cap | U-Bolt kit Fits with T81LL & T81XHD | 2 | TDUB-016HD | \$ | Kt |
| " | Greaseable Shackle kit | 1 | TDGS-392 | \$ | Kt |
| 8 | Greaseable Pin kit | 1 | TDGP-668 | \$ | Kt |
| • | Driveshaft Spacer kit | 1 | TDSP-010 | \$ | Ea |
| Note: Fit driveshaft spacer kit if vibration occurs | | | | | |

| FRONT REPLACEMENT BUSHES (QTY PER SHOCK) | | | | | | |
|--|---------------------|---|------------|----|----|--|
| | Fits bottom eyering | 1 | ADJ300/40A | \$ | Ea | |

| REAR RE | PLACEMENT BUS | SHE | ES (QTY PER SHO | CK) | |
|---------|-----------------------------|-----|-----------------|-----|----|
| 8 | Fits top and bottom eyering | 2 | ADJ00191 | \$ | Ea |

FOR GVM UPGRADES, SEE PAGE 234

GVM UPGRADE



TOYOTA HILUX N80

4x2/4x4 'SINGLE CAB' GUN125R (WORKMATE)/GUN126R (SR) - 2015 ON 4x2/4x4 'EXTRA CAB' GUN125R (WORKMATE)/GUN126R (SR, SR5) - 2015 ON 4x2/4x4 'DOUBLE CAB' GUN125R (WORKMATE)/GUN126R (SR, SR5) - 2015 ON 2950_{KG*}

3510_{KG*}



WHAT YOU GET:

- EXTRA PAYLOAD UP TO 610KG
- UPGRADED SUSPENSION
- IMPROVED HANDLING & LOAD CARRYING

| VEHICLE SPECIFICATIONS | | | | | |
|-------------------------------|--------------------|-----------|--|--|--|
| DESCRIPTION | ORIGINAL EQUIPMENT | TOUGH DOG | | | |
| FRONT AXLE RATING | 1450KG | 1510KG | | | |
| REAR AXLE RATING | 1700KG | 2000KG | | | |
| ORIGINAL GVM 4X4 | 3000KG - 3100KG | 3510KG | | | |
| ORIGINAL GVM 4X2 | 2900KG - 3100KG | 3510KG | | | |
| TOWING CAPACITY (BRAKED) | 3500KG | 3500KG* | | | |
| GROSS COMBINED MASS (GCM) 4X4 | 5850KG* | 5850KG* | | | |
| GROSS COMBINED MASS (GCM) 4X2 | 5650KG** | 5650KG** | | | |

Towing & GCM are not altered by Tough Dog GVM upgrades.
 Payload increase is based on model variant.
 *4x4 From 09/2020, **4x2 From 09/2020



LOGIN INTO THE DEALER PORTAL TO START YOUR GVM ORDER!

WWW.TOUGHDOG.COM.AU/DEALER/PORTALHOME





| FRONT | | | | | | | |
|---------|---|-----|---------|----|-----|--|--|
| CONTENT | DESCRIPTION | QTY | PART NO | | RRP | | |
| | STRUT - FO | ΑN | I CELL | | | | |
| | OE Height - Right Hand Side - Strut Only/ No Coil/ No Strut top | 1 | FC31010 | \$ | Ea | | |
| | OE Height - Left Hand Side - Strut Only/ No Coil/ No Strut top | 1 | FC31011 | \$ | Ea | | |

| REAR | | | | | | | |
|---------|-----------------|-----|----------|----|-----|--|--|
| CONTENT | DESCRIPTION | QTY | PART NO | | RRP | | |
| ŀ | FOAM CELL - SHO | OCK | ABSORBER | | | | |
| | OE Height | 2 | FC41350 | \$ | Ea | | |

Note: The Note: The 4X2 Tough Dog rear suspension upgrade allows a vehicle to maintain factory ride height while carrying heavy payloads for extended periods of time. The suspension upgrade is not designed to increase the vehicle's ride height like traditional Tough Dog suspension solutions, instead these solutions assist the vehicle to carry its maximum OEM payload without suspension sag.

| Q | Į. | LEAF SPRINGS - 2 | 251 | MM EYERING | |
|------------------------|----|------------------|-----|------------|----------|
| 0-1000kg load 2 182 \$ | | 0-1000kg load | 2 | T82 | \$ Ea |

| REAR INDIVIDUAL COMPONENTS | | | | | | | |
|----------------------------|------------------------------|---|----------|----|----|--|--|
| | Urethane Shackle bush kit | 1 | TDUK-086 | \$ | Kt | | |
| \bigcap | U-Bolt kit | 2 | TDUB-017 | \$ | Kt | | |





COMING SOON

FRONT FRONT SUSPENSION CHECK LIST You need to order the following items for the front end of your vehicle. Assembled struts 2 Ea OR Struts 2 Ea Coil Springs 1 Pr Strut Top (Optional) 1 Ea

| REAR | | | | | | | |
|---|---------------------------|---|----|--|--|--|--|
| REAR SUSPENSION CHECK LIST | | | | | | | |
| You need to order the following items for the rear end of your vehicle. | | | | | | | |
| | Shock Absorber | 2 | Ea | | | | |
| | Leaf Springs | 2 | Ea | | | | |
| 0 | Leaf Spring Fitment Kit | 1 | Kt | | | | |
| | Bellows Airbag (Optional) | 1 | Kt | | | | |
| | | | | | | | |
| | | | | | | | |

| CONTENT | DESCRIPTION | QTY | PART NO | RF | RP | | | | |
|------------------------------|------------------------------------|-------|------------------------------|---------|-----|--|--|--|--|
| ASSEMBLED STRUTS - FOAM CELL | | | | | | | | | |
| Assemble | ed struts are made up of | : 1 x | strut, 1 x coil 1 x strut to | ор | | | | | |
| | No Accessories | 1 | TOY-017 | \$ | Ea | | | | |
| * | With Steel Bar & Winch | 1 | TOY-018 | \$ | Ea | | | | |
| 3 | ASSEMBLED STRUTS - 40MM ADJUSTABLE | | | | | | | | |
| • | Assembled struts are m | ade | up of: 1 x strut, 1 x coil 1 | x strut | top | | | | |
| 8 | No Accessories | 1 | TOY-015 | \$ | Ea | | | | |
| | With Steel Bar & Winch | 1 | TOY-016 | \$ | Ea | | | | |

| CONTENT | DESCRIPTION | ΩŢ | PART NO | RRP |
|---------|-----------------|-----|----------------|-------|
| F | OAM CELL - SHO | CK | ABSORBER | |
| ° | Up to 40mm Lift | 2 | FC43052 | \$ Ea |
| | 40MM ADJUSTA | \Bl | E - SHOCK ABSO | RBER |
| 8 | Up to 40mm Lift | 2 | BM403052 | \$ Ea |

| STRUT - FOAM CELL | | | | | | |
|-------------------|---|-----|---------------|----|----|--|
| I | Up to 40mm Lift - Strut Only/ No Coil/ No Strut top | 2 | FC404936 | \$ | Ea | |
| | STRUT - | 40I | MM ADJUSTABLE | | | |
| | Up to 40mm Lift - Strut Only/ No Coil/ No Strut top | 2 | BM404936 | \$ | Ea | |

| COIL SPRINGS | | | | | | |
|--------------|---------------------------|---|---------|----|----|--|
| | No Accessories | 1 | TDC1084 | \$ | Pr | |
| | With Steel Bar & Winch | 1 | TDC1100 | \$ | Pr | |

| | | COIL SPF | RIN | IGS | |
|--|--------------|---------------------|------|----------|----------|
| | 0-300kg load | 2 | T81C | \$ Ea | |
| | | CONSTANT 300kg load | 2 | T81L | \$ Ea |
| | | CONSTANT 500kg load | 2 | T81LL | \$ Ea |
| | | CONSTANT 800kg load | 2 | T81XHD | \$ Ea |





COMING SOON

| | FRO | TNC | | |
|---------|-------------|-----|---------|-----|
| CONTENT | DESCRIPTION | QTY | PART NO | RRP |

| REAR | | | | | | | | |
|--------------------|------------------------------|------|------------------|----|-----|--|--|--|
| CONTENT | DESCRIPTION | QTY | PART NO | | RRP | | | |
| LEA | F SPRING FITMEN | IT I | KIT - SUITS T81C | | | | | |
| | Urethane Shackle bush kit | | | | | | | |
| | U-Bolt kit | 4 | TDEK 020 | Φ. | 1/4 | | | |
| | Greaseable Shackle kit | 1 | TDFK-038 | \$ | Kt | | | |
| ₩ 8 | Greaseable Pin kit | | | | | | | |

| AIR ASSIST - BELLOWS | | | | | | | |
|---|---------------------------------|---|----------|----|----|--|--|
| 22 | Bellows Bag kit - OEM Height | 1 | TDAA-137 | \$ | Kt | | |
| | Bellows Bag kit - 40mm Lift | 1 | TDAA-138 | \$ | Kt | | |
| Note: Separate Air Assist components can be viewed on page 14 | | | | | | | |

| AIR ASSIST - BELLOWS WIRELESS AIR SYSTEM | | | | | | | |
|--|--|---|----------|----|----|--|--|
| | Wireless Air System Suits Bellows Airbags | 1 | TDAS-001 | \$ | Kt | | |

| F | RONT INDIVIDUA | L C | OMPONENTS | |
|------------|----------------|-----|-----------|----------|
| Æ 0 | Strut Top | 2 | TOY1083 | \$ Ea |

| REAR INDIVIDUAL COMPONENTS | | | | | | | | |
|--|------------------------------|---|----------|----|----|--|--|--|
| | Urethane Shackle bush kit | 1 | TDUK-067 | \$ | Kt | | | |
| \cap | U-Bolt kit | 2 | TDUB-042 | \$ | Kt | | | |
| | Greaseable Shackle kit | 1 | TDGS-392 | \$ | Kt | | | |
| •••••••••••••••••••••••••••••••••••••• | Greaseable Pin kit | 1 | TDGP-668 | \$ | Kt | | | |





COMING SOON

| | FRONT | | | | | | | |
|---------|---|-----|---------|----|-----|--|--|--|
| CONTENT | DESCRIPTION | QTY | PART NO | R | RRP | | | |
| | STRUT - FOAM CELL | | | | | | | |
| | OE Height - Right Hand Side - Strut Only/ No Coil/ No Strut top | 1 | FC31010 | \$ | Ea | | | |
| • | OE Height - Left Hand Side - Strut Only/ No Coil/ No Strut top | 1 | FC31011 | \$ | Ea | | | |

| | REAR | | | | | |
|---------|-----------------|-----|----------|------|---|--|
| CONTENT | DESCRIPTION | QTY | PART NO | RRP | | |
| ı | FOAM CELL - SHO | OCK | ABSORBER | | | |
| | OE Height | 2 | FC31012 | \$ E | ā | |



THIS PAGE IS INTENTIONALLY BLANK



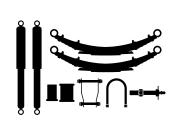


RONT: 50MM | REAR: 50MM

FRONT

FRONT SUSPENSION CHECK LIST

You need to order the following items for the front end of your vehicle.

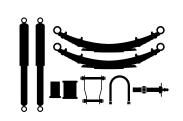


| Shock Absorber | 2 | Ea |
|----------------------------|---|----|
| Leaf Spring | 2 | Ea |
| Urethane Shackle bushes | 1 | Kt |
| U-Bolt kits | 2 | Kt |
| Greaseable Shackle kit | 1 | Kt |
| Greaseable Pin kit | 1 | Kt |
| Steering Damper (Optional) | 1 | Ea |

REAR

REAR SUSPENSION CHECK LIST

You need to order the following items for the rear end of your vehicle.



| Shock Absorber | 2 | Εá |
|-------------------------|---|----|
| Leaf Spring | 2 | Εa |
| Urethane Shackle bushes | 1 | Ki |
| U-Bolt kits | 2 | Kı |
| Greaseable Shackle kit | 1 | Kı |
| Greaseable Pin kit | 1 | Kı |
| | | |

| CONTENT | DESCRIPTION | QTY | PART NO | R | RP | | | |
|---------|----------------------------|-----|----------------|-----|----|--|--|--|
| F | FOAM CELL - SHOCK ABSORBER | | | | | | | |
| | OE Height | 2 | FC41364 | \$ | Ea | | | |
| ů | 50mm Lift | 2 | FC41366 | \$ | Ea | | | |
| 1 | 40MM ADJUSTA | λBI | E - SHOCK ABSO | ORB | ER | | | |
| ŏ | OE Height | 2 | BM401364 | \$ | Ea | | | |
| | 50mm Lift | 2 | BM401366 | \$ | Ea | | | |

| CONTENT | DESCRIPTION | QTY | PART NO | RRP |
|---------|---|-----|----------------|--------|
| F | OAM CELL - SHO | CK | ABSORBER | |
| | OE Height - FJ40, FJ42 Chassis # 19114 | 2 | FC41366 | ⊹\$ Ea |
| | 50mm Liftt - FJ40, FJ42 Chassis # 19114 | 2 | FC41382 | ф La |
| | OE Height - FJ40, FJ42 Chassis #19115 On | 2 | FC41382 | £ 5 |
| | 50mm Liftt - FJ40, FJ42 Chassis #19115 On | 2 | FC41388 | \$ Ea |
| | 40MM ADJUSTA | \ΒL | E - SHOCK ABSC | RBER |
| 8 | OE Height - FJ40, FJ42 Chassis # 19114 | 2 | BM401366 | s Ea |
| | 50mm Liftt - FJ40, FJ42 Chassis # 19114 | 2 | BM401382 | ф Еа |
| | OE Height - FJ40, FJ42 Chassis #19115 On | 2 | BM401382 | ⊹\$ Ea |
| | 50mm Liftt - FJ40, FJ42 Chassis #19115 On | 2 | BM401388 | ψ ⊑а |

| | LEAF SPRINGS - 2 | 25N | IM EYERING | |
|-------|---------------------------|-----|------------|----------|
| مر یہ | Up to Steel Bar | 2 | BP-009 | \$ Ea |
| | With Steel Bar & Winch | 2 | BP-009H | \$ Ea |

| LEAF SPRINGS - 25MM EYERING | | | | | |
|-----------------------------|---------------------|---|---------|----|----|
| فر په | 0-300kg load | 2 | BP-010 | \$ | Ea |
| | CONSTANT 300kg load | 2 | BP-010H | \$ | Ea |

| FRONT INDIVIDUAL COMPONENTS - 25MM EYERING | | | | | | |
|--|---------------------------|---|----------|----|----|--|
| | Urethane Shackle bushes | 1 | TDUK-016 | \$ | Kt | |
| \bigcap | U-Bolt kit | 2 | TDUB-017 | \$ | Kt | |
| | Greaseable Shackle kit | 1 | TDGS-343 | \$ | Kt | |
| | Greaseable Pin kit | 1 | TDGP-346 | \$ | Kt | |

| REAR INDIVIDUAL COMPONENTS - 25MM EYERING | | | | | | |
|---|---------------------------|---|----------|----|----|--|
| | Urethane Shackle bushes | 1 | TDUK-016 | \$ | Kt | |
| \cap | U-Bolt kit | 2 | TDUB-017 | \$ | Kt | |
| | Greaseable Shackle kit | 1 | TDGS-343 | \$ | Kt | |
| | Greaseable Pin kit | 1 | TDGP-346 | \$ | Kt | |



TOYOTA LANDCRUISER 40, 42 SERIES 12/1977-1984 EST. LIFT FRONT: 50MM | REAR: 50MM



| FRONT | | | | | |
|-----------------------------|---------------------------|-----|---------|----|-----|
| CONTENT | DESCRIPTION | QTY | PART NO | ı | RRP |
| LEAF SPRINGS - 35MM EYERING | | | | | |
| مر يه | Up to Steel Bar | 2 | BP-011 | \$ | Ea |
| | With Steel Bar & Winch | 2 | BP-011H | \$ | Ea |

| REAR | | | | | | |
|---------|-----------------------------|-----|---------|----|-----|--|
| CONTENT | DESCRIPTION | QTY | PART NO | | RRP | |
| ١ | LEAF SPRINGS - 35MM EYERING | | | | | |
| م ی | 0-300kg load | 2 | BP-012 | \$ | Ea | |
| | CONSTANT 300kg load | 2 | BP-012H | \$ | Ea | |

| FRONT INDIVIDUAL COMPONENTS - 35MM EYERING | | | | | | |
|--|---------------------------|---|----------|------|--|--|
| | Urethane Shackle bushes | 1 | TDUK-012 | \$ K | | |
| \bigcap | U-Bolt kit | 2 | TDUB-017 | \$ K | | |
| | Greaseable Shackle kit | 1 | TDGS-348 | \$ K | | |
| ************************************** | Greaseable Pin kit | 1 | TDGP-351 | \$ K | | |

| REAR INDIVIDUAL COMPONENTS - 35MM EYERING | | | | | |
|---|---------------------------|---|----------|-------|--|
| | Urethane Shackle bushes | 1 | TDUK-012 | \$ Kt | |
| \cap | U-Bolt kit | 2 | TDUB-017 | \$ Kt | |
| | Greaseable Shackle kit | 1 | TDGS-348 | \$ Kt | |
| | Greaseable Pin kit | 1 | TDGP-351 | \$ Kt | |

| STEERING DAMPERS | | | | | | |
|--|------------------------------------|---|------------|----|----|--|
| | Replacement Damper | 1 | EXT5511 | \$ | Ea | |
| <u></u> | Return to Center (Non Power Steer) | 1 | SS5511-M/S | \$ | Ea | |
| <u>~±</u> | Return to Center (Power Steer) | 1 | SS5511-P/S | \$ | Ea | |
| Note: RTC Stands for Return to Centre. | | | | | | |

| FRONT REPLACEMENT BUSHES (QTY PER SHOCK) | | | | | | |
|--|---------------------------|---|--------|----|----|--|
| | Fits top & bottom eyering | 2 | 404702 | \$ | Ea | |

| REAR REPLACEMENT BUSHES (QTY PER SHOCK) | | | | | | | |
|---|------------------------------|---|--------|----|----|--|--|
| | Fits top & bottom eyering | 2 | 404702 | \$ | Ea | | |



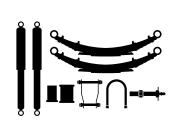
LIFT FRONT: 50MM | REAR: 50MM



FRONT

FRONT SUSPENSION CHECK LIST

You need to order the following items for the front end of your vehicle.



| • | | |
|----------------------------|---|----|
| Shock Absorber | 2 | Ea |
| Leaf Spring | 2 | Ea |
| Urethane Shackle bushes | 1 | Kt |
| U-Bolt kits | 2 | Kt |
| Greaseable Shackle kit | 1 | Kt |
| Greaseable Pin kit | 1 | Kt |
| Steering Damper (Optional) | 1 | Ea |

| REAR | | | | | | | | |
|---|-------------------------|---|----|--|--|--|--|--|
| REAR SUSPENSION CHECK LIST | | | | | | | | |
| You need to order the following items for the rear end of your vehicle. | | | | | | | | |
| | Shock Absorber | 2 | Ea | | | | | |
| | Leaf Spring | 2 | Ea | | | | | |
| | Urethane Shackle bushes | 1 | Kt | | | | | |
| | U-Bolt kits | 2 | Kt | | | | | |
| | Greaseable Shackle kit | 1 | Kt | | | | | |
| 8 8 —— | Greaseable Pin kit | 1 | Kt | | | | | |
| | | | | | | | | |

| CONTENT | DESCRIPTION | QTY | PART NO | RR | P | | | | |
|----------------------------|----------------|-------|----------|----|----|--|--|--|--|
| FOAM CELL - SHOCK ABSORBER | | | | | | | | | |
| | OE Height | 2 | FC41364 | \$ | Ea | | | | |
| | 50mm Lift | 2 | FC41366 | \$ | Ea | | | | |
| | E - SHOCK ABSO | ORBER | | | | | | | |
| 8 | OE Height | 2 | BM401364 | \$ | Ea | | | | |
| | 50mm Lift | 2 | BM401366 | \$ | Ea | | | | |

| CONTENT | DESCRIPTION | ΩT | PART NO | RRP | | | | | |
|---------|----------------------------|----|----------------|-----|----|--|--|--|--|
| F | FOAM CELL - SHOCK ABSORBER | | | | | | | | |
| | OE Height | 2 | FC41382 | \$ | Ea | | | | |
| | 50mm Lift | 2 | FC41388 | \$ | Ea | | | | |
| | 40MM ADJUSTA | BL | E - SHOCK ABSO | DRB | ER | | | | |
| 8 | OE Height | 2 | BM401382 | \$ | Ea | | | | |
| | 50mm Lift | 2 | BM401388 | \$ | Ea | | | | |

| LEAF SPRINGS - 45 SERIES - 30MM EYES | | | | | | | |
|--|---------------------------|----|------------------|----|----|--|--|
| مر يه | Up to Steel Bar | 2 | BP-013 | \$ | Ea | | |
| | With Steel Bar & Winch | 2 | BP-013H | \$ | Ea | | |
| FRONT | INDIVIDUAL COM | PO | NENTS - 45 SERII | ES | | | |
| | Urethane Shackle bushes | 1 | TDUK-016 | \$ | Kt | | |
| \cap | U-Bolt kit | 1 | TDUB-017 | \$ | Kt | | |
| \cap | U-Bolt kit | 1 | TDUB-018 | \$ | Kt | | |
| | Greaseable Shackle kit | 1 | TDGS-343 | \$ | Kt | | |
| ************************************** | Greaseable Pin kit | 1 | TDGP-346 | \$ | Kt | | |

| LEAF SPRINGS - 45 SERIES - 30MM EYES | | | | | | |
|--|---------------------------|---|------------|----|----|--|
| مر یہ | 0-300kg load | 2 | BP-014 | \$ | Ea | |
| | CONSTANT 300kg load | 2 | BP-014H | \$ | Ea | |
| REAR INDIVIDUAL COMPONENTS - 45 SERIES | | | | | | |
| | Urethane Shackle bushes | 1 | TDUK-017 | \$ | Ea | |
| \bigcap | U-Bolt kit | 2 | TDUB-017 | \$ | Ea | |
| | Greaseable Shackle kit | 1 | TDGS-344/5 | \$ | Ea | |
| | Greaseable Pin kit | 1 | TDGP-347 | \$ | Ea | |

| LEA | F SPRINGS - 47 SE | ERI | ES - 35MM EYES | | | | | |
|--------|---|-----|----------------|----|----|--|--|--|
| م یو | Up to Steel Bar | 2 | BP-015 | \$ | Ea | | | |
| | With Steel Bar & Winch | 2 | BP-015H | \$ | Ea | | | |
| FRONT | FRONT INDIVIDUAL COMPONENTS - 47 SERIES | | | | | | | |
| | Urethane Shackle bushes | 1 | TDUK-012 | \$ | Kt | | | |
| \cap | U-Bolt kit | 1 | TDUB-017 | \$ | Kt | | | |
| \cap | U-Bolt kit | 1 | TDUB-018 | \$ | Kt | | | |
| | Greaseable Shackle kit | 1 | TDGS-348 | \$ | Kt | | | |
| | Greaseable Pin kit | 1 | TDGP-351 | \$ | Kt | | | |

| LEAF SPRINGS - 47 SERIES - 35MM EYES | | | | | | | |
|--|--|---|------------|----|----|--|--|
| مر به | 0-300kg load | 2 | BP-016 | \$ | Ea | | |
| | CONSTANT 300kg load | 2 | BP-016H | \$ | Ea | | |
| REAR I | REAR INDIVIDUAL COMPONENTS - 47 SERIES | | | | | | |
| | Urethane Shackle bushes | 1 | TDUK-012 | \$ | Kt | | |
| \bigcap | U-Bolt kit | 2 | TDUB-017 | \$ | Kt | | |
| | Greaseable Shackle kit | 1 | TDGS-349/5 | \$ | Kt | | |
| ************************************** | Greaseable Pin kit | 1 | TDGP-351 | \$ | Kt | | |



TOYOTA LANDCRUISER 45, 47 SERIES 01/1965-1984 EST. LIFT FRONT: 50MM | REAR: 50MM




| FRONT | | | | | | | |
|------------------|---------------------------------------|-----|------------|----|-----|--|--|
| CONTENT | DESCRIPTION | QTY | PART NO | | RRP | | |
| | STEERING DAMPERS | | | | | | |
| | Replacement Damper | 1 | EXT5511 | \$ | Ea | | |
| <u></u> | Return to Center (Non Power Steer) | 1 | SS5511-M/S | \$ | Ea | | |
| ○──₩₩₩₩ ± | Return to Center (Power Steer) | 1 | SS5511-P/S | \$ | Ea | | |

| REAR | | | | | |
|---------|-------------|-----|---------|-----|--|
| CONTENT | DESCRIPTION | QTY | PART NO | RRP | |
| | | | | | |
| | | | | | |
| | | | | | |

| FRONT REPLACEMENT BUSHES (QTY PER SHOCK) | | | | | | |
|--|---------------------------|---|--------|----|----|--|
| | Fits top & bottom eyering | 2 | 404702 | \$ | Ea | |

Note: RTC Stands for Return to Centre.

| REAR REPLACEMENT BUSHES (QTY PER SHOCK) | | | | | | |
|---|------------------------------|---|--------|----|----|--|
| | Fits top & bottom eyering | 2 | 404702 | \$ | Ea | |

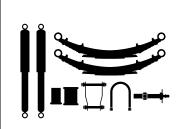




FRONT

FRONT SUSPENSION CHECK LIST

You need to order the following items for the front end of your vehicle.



| - | | |
|----------------------------|---|----|
| Shock Absorber | 2 | Ea |
| Leaf Spring | 2 | Ea |
| Urethane Shackle bushes | 1 | Kt |
| U-Bolt kits | 2 | Kt |
| Greaseable Shackle kit | 1 | Kt |
| Greaseable Pin kit | 1 | Kt |
| Steering Damper (Optional) | 1 | Ea |
| Offset King Pin (Optional) | 1 | Ea |
| | | |

| REAR | | | | | | | |
|---------------------------------------|---|---|----|--|--|--|--|
| REAR SUSPENSION CHECK LIST | | | | | | | |
| You need to order the following items | You need to order the following items for the rear end of your vehicle. | | | | | | |
| | Shock Absorber | 2 | Ea | | | | |
| | Leaf Spring | 2 | Ea | | | | |
| | Urethane Shackle bushes | 1 | Kt | | | | |
| | U-Bolt kits | 2 | Kt | | | | |
| | Greaseable Shackle kit | 1 | Kt | | | | |
| ▋▋■■↓┆┆┆┉┉━┿╸ | Greaseable Pin kit | 1 | Kt | | | | |
| 0 0 | | | | | | | |

| CONTENT | DESCRIPTION | ΩŢ | PART NO | RR | Р | | | |
|---------|----------------------------|----|----------------|-----|----|--|--|--|
| F | FOAM CELL - SHOCK ABSORBER | | | | | | | |
| | OE Height | 2 | FC41113 | \$ | Ea | | | |
| | 50mm Lift | 2 | FC41163 | \$ | Ea | | | |
| | 40MM ADJUSTA | BL | E - SHOCK ABSO | RBE | R | | | |
| 8 | OE Height | 2 | BM401113 | \$ | Ea | | | |
| | 50mm Lift | 2 | BM401163 | \$ | Ea | | | |

| CONTENT | DESCRIPTION | QTY | PART NO | RRP | | | | |
|---------|------------------------------|-----|----------------|-------|---|--|--|--|
| F | FOAM CELL - SHOCK ABSORBER | | | | | | | |
| | OE Height - 11/80 - 10/85 | 2 | FC41366 | \$ E | a | | | |
| | 50mm Lift - 11/80 - 10/85 | 2 | FC41382 | \$ E | a | | | |
| | 50mm Lift - 10/85 - 90 | 2 | FC41350 | \$ E | а | | | |
| | 40MM ADJUSTA | BL | E - SHOCK ABSO | ORBER | | | | |
| | OE Height - 11/80 - 10/85 | 2 | BM401366 | \$ E | a | | | |
| | 50mm Lift - 11/80 - 10/85 | 2 | BM401382 | \$ E | а | | | |
| | 50mm Lift - 10/85 - 90 | 2 | BM401350 | \$ E | а | | | |

| LEAF SPRINGS | | | | | | |
|--------------|--|---|------|----|----|--|
| | Up to Steel Bar | 2 | T43L | \$ | Ea | |
| | With Steel Bar & Winch | 2 | T43H | \$ | Ea | |
| | Up to Steel Bar - With Factory Turbo Diesel | 2 | T53 | \$ | Ea | |
| | With Steel Bar & Winch - With Factory Turbo Diesel | 2 | Т53Н | \$ | Ea | |

| | LEAF SPI | RIN | IGS | | | |
|--|---------------------|-----|----------|----|----|--|
| | 0-300kg load | 1 | T44L-LH | \$ | Ea | |
| | 0-300kg load | 1 | T44L-RH | \$ | Ea | |
| | CONSTANT 300kg load | 1 | T44H-LH | \$ | Ea | |
| | CONSTANT 300kg load | 1 | T44H-RH | \$ | Ea | |
| | CONSTANT 500kg load | 1 | T44HM-LH | \$ | Ea | |
| | CONSTANT 500kg load | 1 | T44HM-RH | \$ | Ea | |
| Note: 1 LEFT hand and 1 RIGHT hand side leaf spring pack should be ordered | | | | | | |

| STEERING DAMPERS | | | | | | |
|------------------------|--------------------|---|------------|----|----|--|
| - | Heavy Duty Damper | 1 | EXT5001 | \$ | Ea | |
| <u></u> | Return to Center | 1 | SS5001-P/S | \$ | Ea | |
| ○ € ──── | 9 Stage Adjustable | 1 | SV5001 | \$ | Ea | |





| FRONT | | | | | | | |
|-----------|------------------------------|-----|----------|-------|--|--|--|
| CONTENT | DESCRIPTION | QTY | PART NO | RRP | | | |
| F | FRONT INDIVIDUAL COMPONENTS | | | | | | |
| | Urethane Shackle Bush kit | 1 | TDUK-012 | \$ Kt | | | |
| \bigcap | U-Bolt kit | 2 | TDUB-019 | \$ Kt | | | |
| | Greaseable Shackle Kit | 1 | TDGS-348 | \$ Kt | | | |
| | Greaseable Pin Kit | 1 | TDGP-351 | \$ Kt | | | |

| REAR | | | | | | | |
|--|------------------------------|-----|----------|----|-----|--|--|
| CONTENT | DESCRIPTION | QTY | PART NO | F | RRP | | |
| F | REAR INDIVIDUAL COMPONENTS | | | | | | |
| | Urethane Shackle Bush kit | 1 | TDUK-012 | \$ | Kt | | |
| \bigcap | U-Bolt kit | 2 | TDUB-017 | \$ | Kt | | |
| | Greaseable Shackle Kit | 1 | TDGS-357 | \$ | Kt | | |
| ······································ | Greaseable Pin Kit | 1 | TDGP-351 | \$ | Kt | | |

| | OFFSET K | ING | PINS | |
|--|-------------|-----|---------|----------|
| | 0.5 Degree | 1 | TAK-005 | \$ Ea |
| | 0.75 Degree | 1 | TAK-075 | \$ Ea |
| | 1.0 Degree | 1 | TAK-001 | \$ Ea |

| FRONT REPLACEMENT BUSHES (QTY PER SHOCK) | | | | | | |
|--|---------------------|---|----------|----|----|--|
| | Fits top pin | 2 | TW959 | \$ | Ea | |
| 8 | Fits bottom eyering | 1 | ADJ00191 | \$ | Ea | |

| REAR REPLACEMENT BUSHES (QTY PER SHOCK) | | | | | | |
|---|--|---|----------|----|----|--|
| | Fits top & bottom eyering - #1382/1366 | 2 | 404702 | \$ | Ea | |
| 8 | Fits top & bottom eyering - #1350 | 2 | ADJ00191 | \$ | Ea | |





FRONT SUSPENSION CHECK LIST You need to order the following items for the front end of your vehicle. Shock Absorber 2 Ea Coil Springs 1 Pr Steering Damper (Optional) 1 Ea

| REAR | | | | | | | |
|---|----------------------------|---|----|--|--|--|--|
| REAR SUSPENSIO | REAR SUSPENSION CHECK LIST | | | | | | |
| You need to order the following items for the rear end of your vehicle. | | | | | | | |
| اً ا | Shock Absorber | 2 | Ea | | | | |
| | Coil Springs | 1 | Pr | | | | |

| CONTENT | DESCRIPTION | QTY | PART NO | RRP | |
|---------|-----------------|-----|----------|-------|---|
| F | FOAM CELL - SHO | CK | ABSORBER | | |
| ů | OE Height | 2 | FC41005 | \$ Ea | а |
| | 50mm Lift | 2 | FC41007 | \$ Ea | а |

| CONTENT | DESCRIPTION | QTY | PART NO | RRP |
|---------|-----------------|-----|----------|----------|
| ŀ | FOAM CELL - SHO | Ck | ABSORBER | |
| | OE Height - RHS | 1 | FC43005 | \$ Ea |
| | OE Height - LHS | 1 | FC41107 | \$ Ea |
| Ţ | 40mm Lift - RHS | 1 | FC41350 | \$ Ea |
| 3 | 40mm Lift - LHS | 1 | FC41108 | \$ Ea |

| COIL SPRINGS | | | | | | |
|--------------|-----------------|---|---------|----|----|--|
| | Up to Steel bar | 1 | TDC941L | \$ | Pr | |

| COIL SP | RIN | igs | |
|---------|-----|---------|----------|
| 0-300kg | 1 | TDC942L | \$ Pr |

| STEERING DAMPERS | | | | | |
|--------------------|--------------------|---|------------|----|----|
| | HD Steering Damper | 1 | EXT5001 | \$ | Ea |
| ~──₩₩₩₩ ;± | Return to Center | 1 | SS5001-P/S | \$ | Ea |
| ••••• • | 9 Stage Adjustable | 1 | SV5001 | \$ | Ea |

| FRONT INDIVIDUAL COMPONENTS | | | | | |
|-----------------------------|--|---|----------|----|----|
| | Bush Kit - Radius Rod to Chassis | 1 | TDUK-041 | \$ | Kt |
| | Bush Kit - Radius Rod to Diff | 2 | TDUK-042 | \$ | Kt |

| REAR INDIVIDUAL COMPONENTS | | | | | | | |
|----------------------------|--|---|----------|----|----|--|--|
| | Bush Kit - Radius Rod to Chassis | 1 | TDUK-041 | \$ | Kt | | |
| | Bush Kit - Radius Rod to Diff | 2 | TDUK-042 | \$ | Kt | | |

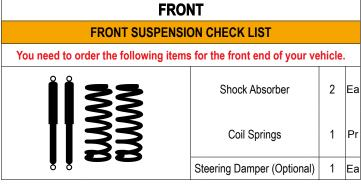
| FRONT REPLACEMENT BUSHES (QTY PER SHOCK) | | | | | |
|--|-----------------------|---|-------|----|----|
| | Fits top & bottom pin | 4 | TW959 | \$ | Ea |

| REAR REPLACEMENT BUSHES (QTY PER SHOCK) | | | | | |
|---|---|---|----------|----|----|
| 8 | Fits bottom eyering #1107 & #1108 | 2 | ADJ00191 | \$ | Ea |
| | Fits top pin #1107 & 1108 | 2 | TW959 | \$ | Ea |
| 8 | Fits top & bottom eyering #3005 & #1350 | 2 | ADJ00191 | \$ | Ea |





EST. LIFT FRONT: SOMM REAR: SOMM



| CONTENT | DESCRIPTION | QTY | PART NO | RRP | | |
|---------|----------------------------------|-----|-----------------|-----|----|--|
| F | FOAM CELL - SHO | Ck | ABSORBER | | | |
| | Up to 50mm Lift | 2 | FC41050 | \$ | Ea | |
| | 40MM ADJUSTA | ۱BI | LE - SHOCK ABSC | RBE | R | |
| | Up to 50mm Lift | 2 | BM401050 | \$ | Ea | |
| | 45MM ADJUSTABLE - SHOCK ABSORBER | | | | | |
| 8 | Only 50mm Lift | 2 | BMX1050/2 | \$ | Ea | |
| | RALPH - SHOCK ABSORBER | | | | | |
| | Up to 50mm Lift | 2 | TDR1050 | \$ | Ea | |

| | COIL SPE | RIN | IGS | |
|--|---------------------------|-----|----------|----------|
| | Up to Steel bar | 1 | TDC950SL | \$ Pr |
| | With Steel Bar & Winch | 1 | TDC950L | \$ Pr |

| STEERING DAMPERS | | | | | |
|------------------|--------------------|---|------------|----|----|
| | HD Steering Damper | 1 | EXT5001 | \$ | Ea |
| <u>~</u> ± | Return to Center | 1 | SS5001-P/S | \$ | Ea |
| O(E | 9 Stage Adjustable | 1 | SV5001 | \$ | Ea |

| REA | R | | |
|---------------------------------------|-------------------------------|-------|-----|
| REAR SUSPENSIO | N CHECK LIST | | |
| You need to order the following items | s for the rear end of your ve | hicle | |
| | Shock Absorber | 2 | Ea |
| | Leaf Spring | 2 | Ea |
| | Urethane Shackle bush kit | 1 | Kt |
| | U-Bolt kit | 1 | Kit |
| - <u>-</u> i i | | | |

| CONTENT | DESCRIPTION | QTY | PART NO | RRP | | | |
|----------------------------|--------------|-----|----------------|------|--|--|--|
| FOAM CELL - SHOCK ABSORBER | | | | | | | |
| | 50mm Lift | 2 | FC41377 | Ea | | | |
| | 40MM ADJUSTA | BL | E - SHOCK ABSO | RBER | | | |
| | 50mm Lift | 2 | BM401377 | Ea | | | |
| | 45MM ADJUSTA | BL | E - SHOCK ABSO | RBER | | | |
| 8 | 50mm Lift | 2 | BMX1377/2 | Ea | | | |
| RALPH - SHOCK ABSORBER | | | | | | | |
| | 50mm Lift | 2 | TDR1377 | Ea | | | |

| | LEAF SPI | RIN | igs | |
|---|---------------------|-----|---------|----|
| | 0-300kg load | 1 | T44L-LH | Γ0 |
| | | 1 | T44L-RH | Ea |
| | CONSTANT 300kg load | 1 | T44H-LH | Го |
| | | 1 | T44H-RH | Ea |
| Note: 1 Left hand and 1 right hand side leaf spring pack should be ordered | | | | |

| REAR INDIVIDUAL COMPONENTS | | | | | |
|----------------------------|------------------------------|---|----------|----|--|
| | Urethane Shackle Bush kit | 1 | TDUK-012 | Kt | |
| \bigcap | U-Bolt kit | 2 | TDUB-017 | Kt | |

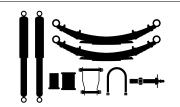




FRONT

FRONT SUSPENSION CHECK LIST

You need to order the following items for the front end of your vehicle.



| Shock Absorber | 2 | Ea |
|----------------------------|---|----|
| Leaf Spring | 2 | Ea |
| Leaf Spring Fitment Kit | 1 | Kt |
| Offset King Pin (Optional) | 1 | Kt |
| Steering Damper (Optional) | 1 | Kt |

| CONTENT | DESCRIPTION | Q T | PART NO | RRP | | | |
|----------|----------------------------|--------|-----------------|---------------|--|--|--|
| F | FOAM CELL - SHOCK ABSORBER | | | | | | |
| | OE Height | 2 | FC41113 | -\$ Ea | | | |
| | 50mm Lift | 2 | FC41163 | р Еа | | | |
| <u> </u> | 40MM ADJUSTA | ABL | .E - SHOCK ABSO | RBER | | | |
| | OE Height | 2 | BM401113 | -\$ Ea | | | |
| | 50mm Lift | 2 | BM401163 |) Ф Еа | | | |
| | 45MM ADJUSTA | ABL | E - SHOCK ABSO | RBER | | | |
| 8 | 50mm Lift | 2 | BMX1163/2 | \$ Ea | | | |
| | RALPH - | SH | IOCK ABSORBER | | | | |
| | 50mm Lift | 2 | TDR1163B | \$ Ea | | | |

| LEAF SP | RIN | IGS | |
|---------------------|-----|-----|----------|
| Up to Steel Bar | 2 | T52 | \$ Ea |

| | LEAF SPRING FITMENT KIT | | | | | | | | |
|--|------------------------------|---|----------|----------|-------|--|--|--|--|
| | Urethane Shackle bush kit | | | TDUK-012 | | | | | |
| \cap | U-Bolt kit | 1 | TDFK-030 | TDUB-019 | \$ Kt | | | | |
| | Greaseable Shackle kit | 1 | 1DFK-030 | TDGS-357 | φ Ki | | | | |
| ************************************** | Greaseable Pin kit | | | TDGP-351 | | | | | |

| STEERING DAMPERS | | | | | | | | |
|------------------|--------------------|---|------------|----|----|--|--|--|
| | Heavy Duty Damper | 1 | EXT5001 | \$ | Ea | | | |
| ~──₩₩₩ ₽± | Return to Center | 1 | SS5001-P/S | \$ | Ea | | | |
| •••••• <u>•</u> | 9 Stage Adjustable | 1 | SV5001 | \$ | Ea | | | |



| CONTENT | DESCRIPTION | QTY | PART NO | RRI | P | | | | |
|----------------------------|--------------|-----|-----------------|------|----|--|--|--|--|
| FOAM CELL - SHOCK ABSORBER | | | | | | | | | |
| | OE Height | 2 | FC41350 | \$ | Ea | | | | |
| | 50mm Lift | 2 | FC41377 | φ | La | | | | |
| <u> </u> | 40MM ADJUSTA | BL | .E - SHOCK ABSC | RBE | R | | | | |
| | OE Height | 2 | BM401350 | \$ E | Ea | | | | |
| | 50mm Lift | 2 | BM401377 | φ | La | | | | |
| | 45MM ADJUSTA | BL | .E - SHOCK ABSC | RBE | R | | | | |
| 8 | 50mm Lift | 2 | BMX1377/2 | \$ | Ea | | | | |
| | RALPH - | SH | IOCK ABSORBER | | | | | | |
| | 50mm Lift | 2 | TDR1377 | \$ | Ea | | | | |

| LEAF SPRINGS | | | | | | | |
|--------------|---------------------|---|---------|----------|----|--|--|
| | 0.0001 1 1 | 1 | T44L-LH | • | Г- | | |
| | 0-300kg load | 1 | T44L-RH | 3 | Ea | | |
| | CONSTANT 300kg load | 1 | T44H-LH | <u></u> | | | |
| | | 1 | T44H-RH | 3 | Ea | | |

| LEAF SPRING FITMENT KIT | | | | | | | | | |
|-------------------------|------------------------------|---|------------|----------|----------|------------|----|--|--|
| | Urethane Shackle bush kit | | | TDUK-012 | | | | | |
| \cap | U-Bolt kit | 1 | TDEK 024 | TDUB-017 | . | 174 | | | |
| | Greaseable Shackle kit | | 1 TDFK-031 | 1DFK-031 | TDGS-357 | 5 1 | Kt | | |
| ••••§• ••• | Greaseable Pin kit | | | TDGP-351 | | | | | |



TOYOTA LANDCRUISER 70, 73, 74 SERIES 11/1984-1992 EST. LIFT FRONT: 50MM | REAR: 50MM



| FRONT | | | | | | | | | |
|-----------|------------------------------|-----|-----------|-----|----|--|--|--|--|
| CONTENT | TENT DESCRIPTION | | PART NO | RRP | | | | | |
| F | RONT INDIVIDUAL | . C | OMPONENTS | | | | | | |
| | Urethane Shackle bush kit | 1 | TDUK-012 | \$ | Kt | | | | |
| \bigcap | U-Bolt kit | 2 | TDUB-019 | \$ | Kt | | | | |
| | Greaseable Shackle kit | 1 | TDGS-357 | \$ | Kt | | | | |
| | Greaseable Pin kit | 1 | TDGP-351 | \$ | Kt | | | | |

| REAR | | | | | | | | | |
|-----------|------------------------------|---|-----------|------|--|--|--|--|--|
| CONTENT | CONTENT DESCRIPTION | | | | | | | | |
| F | REAR INDIVIDUAL | C | OMPONENTS | | | | | | |
| | Urethane Shackle bush kit | 1 | TDUK-012 | \$ K | | | | | |
| \bigcap | U-Bolt kit | 2 | TDUB-017 | \$ K | | | | | |
| | Greaseable Shackle kit | 1 | TDGS-357 | \$ K | | | | | |
| | Greaseable Pin kit | 1 | TDGP-351 | \$ K | | | | | |

| OFFSET KING PINS | | | | | | | |
|------------------|-------------|---|---------|----|----|--|--|
| | 0.5 Degree | 1 | TAK-005 | \$ | Ea | | |
| | 0.75 Degree | 1 | TAK-075 | \$ | Ea | | |
| | 1.0 Degree | 1 | TAK-001 | \$ | Ea | | |

| FRONT REPLACEMENT BUSHES (QTY PER SHOCK) | | | | | | | |
|--|----------------------|---|----------|----|----|--|--|
| | Front top pin | 2 | TW959 | \$ | Ea | | |
| | Front bottom eyering | 1 | ADJ00191 | \$ | Ea | | |

| REAR REPLACEMENT BUSHES (QTY PER SHOCK) | | | | | | | | |
|---|---------------------------|---|----------|----|----|--|--|--|
| | Rear top & bottom eyering | 2 | ADJ00191 | \$ | Ea | | | |





FRONT SUSPENSION CHECK LIST You need to order the following items for the front end of your vehicle. Shock Absorber 2 Ea Leaf Spring 2 Ea Leaf Spring Fitment Kit 1 Kt Offset King Pins (Optional) 1 Ea Steering Damper (Optional) 1 Ea

| 0 0 | | Steering Damper (Optional) 1 Ea | | | | | | | |
|----------------------------|----------------------------------|---------------------------------|------------------|----------|----------|--|--|--|--|
| CONTENT | DESCRIPTION | QTY | PART NO KIT INC. | | RRP | | | | |
| FOAM CELL - SHOCK ABSORBER | | | | | | | | | |
| | OE Height | 2 | FC41 | 113B | | | | | |
| | 50mm Lift - HZJ75 3/90-99 | 2 | FC41 | FC41163B | | | | | |
| | 50mm Lift - All Except HZJ75 | 2 | FC41163 | | | | | | |
| Å | 40MM ADJUSTABLE - SHOCK ABSORBER | | | | | | | | |
| 1 | 50mm Lift - All models | 2 | BM40 | 1163 | \$ Ea | | | | |
| | 45MM ADJUSTA | ABI | E - SHO | CK ABSC | RBER | | | | |
| J | 50mm Lift - All models | 2 | ВМХ1 | 163/2 | \$ Ea | | | | |
| | RALPH - | SH | OCK ABS | SORBER | <u> </u> | | | | |

| LEAF SPRINGS | | | | | | | |
|---------------------------------------|------------------------|---|------|----|----|--|--|
| مــــــــــــــــــــــــــــــــــــ | Up to bar | 2 | T52 | \$ | Ea | | |
| | With Steel Bar & Winch | 2 | Т52Н | \$ | Ea | | |

2

TDR1163B

\$

Ea

50mm Lift - All models

| | LEAF SPRING FITMENT KIT | | | | | | | | | | | |
|-----------|---------------------------|---|-----------|----------|------|--|--|--|--|--|--|--|
| | Urethane Shackle bush kit | | | TDUK-012 | | | | | | | | |
| \bigcap | U-Bolt kit | 1 | TDFK-030 | TDUB-019 | \$ K | | | | | | | |
| | Greaseable Shackle kit | | 1D1 K-030 | TDGS-357 | φĸ | | | | | | | |
| 13 4 | Greaseable Pin kit | | | TDGP-351 | | | | | | | | |

| REAR | | | | | | | | | | | |
|--|---------------------------|---|----|--|--|--|--|--|--|--|--|
| REAR SUSPENSION CHECK LIST | | | | | | | | | | | |
| You need to order the following items for the front end of your vehicle. | | | | | | | | | | | |
| 8 8 0 | Shock Absorber | 2 | Ea | | | | | | | | |
| | Leaf Spring | 2 | Ea | | | | | | | | |
| | Leaf Spring Fitment Kit | 1 | Kt | | | | | | | | |
| | | | | | | | | | | | |
| | Bellow Airbags (Optional) | 1 | Kt | | | | | | | | |

| CONTENT | DESCRIPTION | QTY | PART NO | KIT INC. | R | RP | | | | | |
|----------------------------|----------------------------------|-----|---------|----------|-----|----|--|--|--|--|--|
| FOAM CELL - SHOCK ABSORBER | | | | | | | | | | | |
| | OE Height | 2 | FC4 | 1350 | \$ | Ea | | | | | |
| | 50mm Lift - All models | 2 | FC4 | 1377 | \$ | Ea | | | | | |
| Ů | 40MM ADJUSTABLE - SHOCK ABSORBER | | | | | | | | | | |
| | 50mm Lift - All models | 2 | BM40 | 1377 | \$ | Ea | | | | | |
| | 45MM ADJUSTA | BL | E - SHO | CK ABSO | RBI | ΕR | | | | | |
| | 50mm Lift - All models | 2 | ВМХ1 | 377/2 | \$ | Ea | | | | | |
| | RALPH - | SH | OCK ABS | SORBER | | | | | | | |
| | 50mm Lift - All models | 2 | TDR | 1377 | \$ | Ea | | | | | |

| LEAF SPRINGS | | | | | | | |
|--------------|----------------------|---|------------|----|----|--|--|
| | 0.200kg lood | 1 | T51-LH | \$ | Ea | | |
| | 0-300kg load | 1 | T51-RH | \$ | Ea | | |
| مر یہ | CONSTANT 300kg load | 1 | FS751M-LH | \$ | Ea | | |
| | | 1 | FS751M-RH | \$ | Ea | | |
| | CONCTANT FOOLer land | 1 | FS751HM-LH | \$ | Ea | | |
| | CONSTANT 500kg load | 1 | FS751HM-RH | \$ | Ea | | |

| | LEAF SPRING FITMENT KIT | | | | | | | | | | |
|--------|---|---|----------|----------|------|----|--|--|--|--|--|
| | Urethane Shackle bush kit | | | TDUK-018 | | | | | | | |
| \cap | U-Bolt kit | | | TDUB-017 | | | | | | | |
| | Greaseable Shackle kit | 1 | TDFK-033 | TDGS-357 | \$ 1 | Kt | | | | | |
| | Greaseable Pin kit | | | TDGP-354 | | | | | | | |
| l. | Brake Bias Bracket- Must be included | | | TDSP-014 | | | | | | | |





| FRONT | | | | | | | | | |
|------------------|--------------------|-----|------------|-----|----|--|--|--|--|
| CONTENT | DESCRIPTION | QTY | PART NO | RRP | | | | | |
| STEERING DAMPERS | | | | | | | | | |
| | Heavy Duty Damper | 1 | EXT5001 | \$ | Ea | | | | |
| ~──₩₩₩ ,± | Return to Center | 1 | SS5001-P/S | \$ | Ea | | | | |
| 06 | 9 Stage Adjustable | 1 | SV5001 | \$ | Ea | | | | |

| REAR | | | | | | | | | |
|---|-------------------------------------|-----|----------|----|----|--|--|--|--|
| CONTENT | DESCRIPTION | QTY | PART NO | R | RP | | | | |
| | AIR ASSIST - BELLOWS | | | | | | | | |
| 22 | Bellows bag Kit 50mm - 75mm Lift | 1 | TDAA-115 | \$ | Kt | | | | |
| | Bellows bag Kit Standard | 1 | TDAA-121 | \$ | Kt | | | | |
| Note: Separate Air Assist components can be viewed on page 14. | | | | | | | | | |

| OFFSET KING PINS | | | | | | | |
|------------------|-------------|---|---------|----|----|--|--|
| | 0.5 Degree | 1 | TAK-005 | \$ | Ea | | |
| | 0.75 Degree | 1 | TAK-075 | \$ | Ea | | |
| | 1.0 Degree | 1 | TAK-001 | \$ | Ea | | |

| AIR ASSIST - BELLOWS WIRELESS AIR SYSTEM | | | | | | | | |
|--|--|---|----------|----|----|--|--|--|
| | Wireless Air System Suits Bellows Airbags | 1 | TDAS-001 | \$ | Kt | | | |

| FRONT INDIVIDUAL COMPONENTS | | | | | | | | |
|-----------------------------|------------------------------|---|----------|----|----|--|--|--|
| | Urethane Shackle bush kit | 1 | TDUK-012 | \$ | Kt | | | |
| \cap | U-Bolt kit | 2 | TDUB-019 | \$ | Kt | | | |
| | Greaseable Shackle kit | 1 | TDGS-357 | \$ | Kt | | | |
| <u>-</u> | Greaseable Pin kit | 1 | TDGP-351 | \$ | Kt | | | |

| F | REAR INDIVIDUAL COMPONENTS | | | | | | | | |
|--------|---|---|----------|----|----|--|--|--|--|
| | Urethane Shackle bush kit | 1 | TDUK-018 | \$ | Kt | | | | |
| \cap | U-Bolt kit | 2 | TDUB-017 | \$ | Kt | | | | |
| | Greaseable Shackle kit | 1 | TDGS-357 | \$ | Kt | | | | |
| | Greaseable Pin kit | 1 | TDGP-354 | \$ | Kt | | | | |
| ı. | Brake Bias Bracket -Must be included | 1 | TDSP-014 | \$ | Ea | | | | |

| FRONT REPLACEMENT BUSHES (QTY PER SHOCK) | | | | | | | | |
|--|---------------------|---|----------|----|----|--|--|--|
| | Fits top pin | 2 | TW959 | \$ | Ea | | | |
| 8 | Fits bottom eyering | 1 | ADJ00191 | \$ | Ea | | | |

| REAR REPLACEMENT BUSHES (QTY PER SHOCK) | | | | | | |
|---|---------------------------|---|----------|----|----|--|
| 8 | Rear top & bottom eyering | 2 | ADJ00191 | \$ | Ea | |





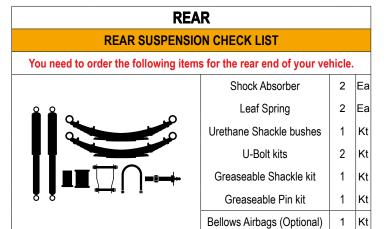
EST. LIFT FRONT: 50MM | REAR: 50MM

FRONT FRONT SUSPENSION CHECK LIST You need to order the following items for the front end of your vehicle. Shock Absorber Ea Pr Coil Springs 1 Panhard Rod (Optional) Ea Castor Correction (Optional) Kt Steering Damper (Optional) 1 Ea Offset King Pin (Optional) 1 Ea

| CONTENT | DESCRIPTION | ΩTY | PART NO | RRP | | | |
|----------------------------|----------------------------------|-----|-----------|-----|----|--|--|
| FOAM CELL - SHOCK ABSORBER | | | | | | | |
| | Up to 50mm Lift | 2 | FC41050 | \$ | Ea | | |
| | 40MM ADJUSTABLE - SHOCK ABSORBER | | | | | | |
| Å | Up to 50mm Lift | 2 | BM401050 | \$ | Ea | | |
| | 45MM ADJUSTABLE - SHOCK ABSORBER | | | | | | |
| 8 | Only 50mm Lift | 2 | BMX1050/2 | \$ | Ea | | |
| | RALPH - SHOCK ABSORBER | | | | | | |
| | Up to 50mm Lift | 2 | TDR1050 | \$ | Ea | | |

| COIL SPRINGS | | | | | |
|--------------|--|---|----------|----|----|
| | OE Height - Up to Steel Bar | 1 | TDC950SL | \$ | Pr |
| | 50mm Lift - Up to Steel Bar | 1 | TDC950L | \$ | Pr |
| | 50mm Lift - With Steel Bar & Winch | 1 | TDC950HL | \$ | Pr |

| STEERING DAMPERS | | | | | |
|------------------|--------------------|---|------------|----|----|
| | HD Steering Damper | 1 | EXT5004 | \$ | Ea |
| <u></u> | Return to Center | 1 | SS5004-P/S | \$ | Ea |
| · | 9 Stage Adjustable | 1 | SV5004 | \$ | Ea |



| CONTENT | DESCRIPTION | QTY | PART NO | RRP | | | |
|----------------------------|----------------------------------|-----|-----------|-------|--|--|--|
| FOAM CELL - SHOCK ABSORBER | | | | | | | |
| | Up to 50mm Lift | 2 | FC41377 | \$ Ea | | | |
| | 40MM ADJUSTABLE - SHOCK ABSORBER | | | | | | |
| Ů | Up to 50mm Lift | 2 | BM401377 | \$ Ea | | | |
| | 45MM ADJUSTABLE - SHOCK ABSORBER | | | | | | |
| 8 | Only 50mm Lift | 2 | BMX1377/2 | \$ Ea | | | |
| | RALPH - SHOCK ABSORBER | | | | | | |
| | Up to 50mm Lift | 2 | TDR1377 | \$ Ea | | | |

| LEAF SPRINGS | | | | | |
|--------------|---------------------|---|---------|----|----|
| | 0-300kg load | 2 | FS761 | \$ | Ea |
| | CONSTANT 300kg load | 2 | FS761M | \$ | Ea |
| | CONSTANT 500kg load | 2 | FS761HM | \$ | Ea |



TOYOTA LANDCRUISER 76 SERIES 2007 ON



EST. LIFT FRONT: 50MM | REAR: 50MM

| FRONT | | | | | | | |
|-------------------|-------------|-----|------------|-----|----|--|--|
| CONTENT | DESCRIPTION | QTY | PART NO | RRP | | | |
| CASTER CORRECTION | | | | | | | |
| | 2 Degree | 1 | TDUK-054/2 | \$ | Kt | | |
| | 3 Degree | 1 | TDUK-054/3 | \$ | Kt | | |

| PANHARD RODS | | | | | |
|--------------|------------|---|----------|----|----|
| · | Adjustable | 1 | TDPR-015 | \$ | Ea |

| | OFFSET KI | NG | PINS | |
|--|-------------|----|----------|----------|
| | 0.5 Degree | 1 | TAK-8005 | \$ Ea |
| | 0.75 Degree | 1 | TAK-8075 | \$ Ea |
| | 1.0 Degree | 1 | TAK-8001 | \$ Ea |

| FRONT INDIVIDUAL COMPONENTS | | | | | | | |
|-----------------------------|--------------------------------|---|--------------|----|----|--|--|
| 0 | 30mm Urethane Spring spacer | 1 | TDUK-1961/30 | \$ | Ea | | |
| • • | Swaybar spacer kit | 1 | TDSP-013 | \$ | Ea | | |
| | Use if tailshaft contacts | | | | | | |
| | Swaybar 33mm | 1 | TDSB-007 | \$ | Ea | | |

| REAR | | | | | | |
|------------|--|------|-----------------------|-----|----|--|
| CONTENT | DESCRIPTION | QTY | PART NO | RRP | | |
| | AIR ASSIST - | BE | LLOWS | | | |
| | Bellows Bag kit - OEM Height | 1 | TDAA-121 | \$ | Kt | |
| | Bellows Bag kit - Up to 50mm lift | 1 | TDAA-115 | \$ | Kt | |
| Note: Sepa | arate Air Assist compone | ents | can be viewed on page | 14. | | |
| AIR ASS | IST - BELLOWS W | VIR | ELESS AIR SYSTI | ΞМ | · | |
| | Wireless Air System Suits Bellows Airbags | 1 | TDAS-001 | \$ | Kt | |

| REAR INDIVIDUAL COMPONENTS | | | | | | |
|----------------------------|--|-------------|---|------|----|--|
| | Urethane Shackle Bush kit - Pre 01/2017 | 1 | TDUK-048 | \$ | Kt | |
| Note Al | : TDUK-048 OEM replace I use when fitted TDGS-3 | eme 387, | ent bush kit Pre 1/17. /18 and TDGP-388. | | | |
| \cap | U-Bolt kit | 2 | TDUB-024 | \$ | Kt | |
| | Greaseable Shackle kit | 1 | TDGS-387/18 | \$ | Kt | |
| | Greaseable Pin kit | 1 | TDGP-388 | \$ | Kt | |
| | Urethane Shackle bush kit - Post 1/2017 | 1 | TDUK-048/14 | \$ | Kt | |
| Note: TDU | K-048/14 OEM replacem All when reusing OEM | ent pin | bush kit Post 1/2017 - O s and shackle. | nly. | | |
| | Brake Bias Bracket Suits Up to 01/2017 | 1 | TDSP-014 | \$ | Kt | |
| Note: | TDSPR-014 Must be fitte | d to | all kits before 1/2017. | | | |
| | Handbrake Relocation Bracket | 1 | TDSP-015 | \$ | Kt | |
| Note: TDSP-0 | Note: TDSP-015 Must be fitted when using BMX/ TDR Shock in the rear. | | | | | |

| FRONT REPLACEMENT BUSHES (QTY PER SHOCK) | | | | | |
|--|-----------------------|---|-------|----|----|
| | Fits top & bottom pin | 4 | TW957 | \$ | Ea |

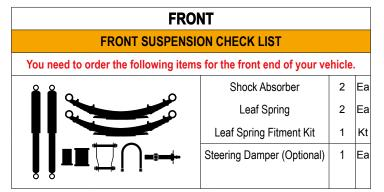
| REAR REPLACEMENT BUSHES (QTY PER SHOCK) | | | | | |
|---|---------------------------|---|----------|----|----|
| | Fits top & bottom eyering | 2 | ADJ00191 | \$ | Ea |



TOYOTA LANDCRUISER 77 SERIES 1993-1999 EST. LET EDON'T FOM



EST. LIFT FRONT: 50MM | REAR: 50MM



| REAR | | | | | | | | |
|---|----------------------------|---|----|--|--|--|--|--|
| REAR SUSPENSION | REAR SUSPENSION CHECK LIST | | | | | | | |
| You need to order the following items for the rear end of your vehicle. | | | | | | | | |
| | Shock Absorber | 2 | Ea | | | | | |
| | Leaf Spring | 2 | Ea | | | | | |
| | Leaf Spring Fitment Kit | 1 | Kt | | | | | |
| | | | | | | | | |

| CONTENT | DESCRIPTION | QTY | PART NO | R | RP | | | |
|----------|----------------------------------|-----|--------------|----|----|--|--|--|
| F | FOAM CELL - SHOCK ABSORBER | | | | | | | |
| | OE Height | 2 | FC41113B | \$ | Ea | | | |
| | 50mm Lift | 2 | FC41163B | \$ | Ea | | | |
| <u> </u> | 40MM ADJUSTABLE - SHOCK ABSORBER | | | | | | | |
| | 50mm Lift | 2 | BM401163 | \$ | Ea | | | |
| | 45MM ADJUSTABLE - SHOCK ABSORBER | | | | | | | |
| 8 | 50mm Lift | 2 | BMX1163/2 | \$ | Ea | | | |
| | RALPH - | SH | OCK ABSORBER | | | | | |
| | 50mm Lift | 2 | TDR1163B | \$ | Ea | | | |

| CONTENT | DESCRIPTION | QΤΥ | PART NO | RRP | | | |
|----------|----------------------------|-----|----------------|-------|--|--|--|
| F | FOAM CELL - SHOCK ABSORBER | | | | | | |
| | Up to 50mm Lift | 2 | FC41377 | \$ Ea | | | |
| <u> </u> | 40MM ADJUSTA | ABL | E - SHOCK ABSO | RBER | | | |
| | Up to 50mm Lift | 2 | BM401377 | \$ Ea | | | |
| | 45MM ADJUSTA | ABL | E - SHOCK ABSO | RBER | | | |
| 8 | Only 50mm Lift | 2 | BMX1377/2 | \$ Ea | | | |
| | RALPH - | SH | OCK ABSORBER | | | | |
| | Up to 50mm Lift | 2 | TDR1377 | \$ Ea | | | |

| | LEAF SP | RIN | NGS | |
|-------|---------------------------|-----|------|----------|
| مر يه | Up to Steel Bar | 2 | T52 | \$ Ea |
| | With Steel Bar & Winch | 2 | T52H | \$ Ea |

| LEAF SPRINGS | | | | | | |
|--------------|---------------------|---|--------|----|----|--|
| <u> </u> | 0-300kg load | 2 | FS761 | \$ | Ea | |
| | CONSTANT 300kg load | 2 | FS761M | \$ | Ea | |

| LEAF SPRINGS | | | | | | | | | |
|--|------------------------------|---|-----------|----------|-------|--|--|--|--|
| | Urethane Shackle bush kit | | | TDUK-012 | | | | | |
| \cap | U-Bolt kit | | TDE1/ 000 | TDUB-019 | φ I/4 | | | | |
| ************************************** | Greaseable Shackle kit | ' | TDFK-029 | TDGS-348 | \$ Kt | | | | |
| | Greaseable Pin kit | | | TDGP-351 | | | | | |

| LEAF SPRINGS | | | | | | | | | |
|--------------|------------------------------|---|----------|----------|-------|--|--|--|--|
| | Urethane Shackle bush kit | | | TDUK-018 | | | | | |
| \bigcap | U-Bolt kit | | TDEK 024 | TDUB-017 | 0 14 | | | | |
| | Greaseable Shackle kit | 1 | TDFK-034 | TDGS-357 | \$ Kt | | | | |
| | Greaseable Pin kit | | | TDGP-354 | | | | | |

| STEERING DAMPERS | | | | | | |
|------------------|--------------------|---|------------|----|----|--|
| | Heavy Duty Damper | 1 | EXT5001 | \$ | Ea | |
| <u></u> | Return to Center | 1 | SS5001-P/S | \$ | Ea | |
| · | 9 Stage Adjustable | 1 | SV5001 | \$ | Ea | |



77 SERIES



| EST. LIFT FRONT: 50MM | REAR: 50MM |
|-----------------------|------------|

| FRONT | | | | | | | |
|-----------------------------|------------------------------|-----|----------|-------|--|--|--|
| CONTENT | DESCRIPTION | QTY | PART NO | RRP | | | |
| FRONT INDIVIDUAL COMPONENTS | | | | | | | |
| | Urethane Shackle bush kit | 1 | TDUK-012 | \$ Kt | | | |
| \bigcap | U-Bolt kit | 2 | TDUB-019 | \$ Kt | | | |
| | Greaseable Shackle kit | 1 | TDGS-348 | \$ Kt | | | |
| | Greaseable Pin kit | 1 | TDGP-351 | \$ Kt | | | |

| REAR | | | | | | | |
|----------------------------|------------------------------|-----|----------|-----|----|--|--|
| CONTENT | DESCRIPTION | QTY | PART NO | RRP | | | |
| REAR INDIVIDUAL COMPONENTS | | | | | | | |
| | Urethane Shackle bush kit | 1 | TDUK-018 | \$ | Kt | | |
| \bigcap | U-Bolt kit | 2 | TDUB-017 | \$ | Kt | | |
| | Greaseable Shackle kit | 1 | TDGS-357 | \$ | Kt | | |
| | Greaseable Pin kit | 1 | TDGP-354 | \$ | Kt | | |

| FRONT REPLACEMENT BUSHES (QTY PER SHOCK) | | | | | | | |
|--|---------------------|---|----------|----|----|--|--|
| | Fits top pin | 2 | TW959 | \$ | Ea | | |
| 8 | Fits bottom eyering | 1 | ADJ00191 | \$ | Ea | | |

| REAR REPLACEMENT BUSHES (QTY PER SHOCK) | | | | | | | |
|---|---------------------------|---|----------|----|----|--|--|
| 8 | Fits top & bottom eyering | 2 | ADJ00191 | \$ | Ea | | |



78 SERIES (WITH COIL SPRING) KZ78 (INTERNATIONAL)



FRONT FRONT SUSPENSION CHECK LIST You need to order the following items for the front end of your vehicle. Shock Absorber Ea Coil Springs Pr 1

| IIDD | | | | | 1 1 | | |
|----------------------------|--------------|-----|-----------------|-----|-----|--|--|
| | | Sto |) 1 | Ea | | | |
| CONTENT | DESCRIPTION | QTY | PART NO | RRP | | | |
| FOAM CELL - SHOCK ABSORBER | | | | | | | |
| Ů | 50mm Lift | 2 | FC41254 | \$ | Ea | | |
| | 40MM ADJUSTA | ABI | LE - SHOCK ABSO | RBE | R | | |
| | 50mm Lift | 2 | BM401254 | \$ | Ea | | |

| | | Ct | paring Damper (Optional | 1 | _ | | |
|----------------------------|-------------|-----|-------------------------|-------|----|--|--|
| 0 0 | | 50 | eering Damper (Optional |) 1 | Ea | | |
| CONTENT | DESCRIPTION | QTY | PART NO | RRF | 9 | | |
| FOAM CELL - SHOCK ABSORBER | | | | | | | |
| | 50mm Lift | 2 | FC41254 | \$ | Ea | | |
| | 40MM ADJUST | ABI | LE - SHOCK ABSO | RBEF | ર | | |
| | | | | | | | |

| COIL SPRINGS | | | | | | |
|--------------|------------------|---|----------|----|----|--|
| MILLAAA | Up to Steel Bar | 1 | TDC960L | \$ | Pr | |
| | With Bar & Winch | 1 | TDC960HL | \$ | Pr | |

| STEERING DAMPERS | | | | | | |
|------------------|--------------------|---|------------|----|----|--|
| | Heavy Duty Damper | 1 | EXT5001 | \$ | Ea | |
| ~~~~~ | Return to Center | 1 | SS5001-P/S | \$ | Ea | |
| 06 | 9 Stage Adjustable | 1 | SV5001 | \$ | Ea | |

| REAR | | | | | | | |
|---------------------------------------|-------------------------------|--------|----|--|--|--|--|
| REAR SUSPENSION | N CHECK LIST | | | | | | |
| You need to order the following items | s for the rear end of your ve | hicle. | | | | | |
| ╟좋 | Shock Absorber | 2 | Ea | | | | |
| | Coil Springs | 1 | Pr | | | | |

| CONTENT | DESCRIPTION | QTY | PART NO | RRP | | | | |
|---------|----------------------------------|-----|----------|-------|--|--|--|--|
| F | FOAM CELL - SHOCK ABSORBER | | | | | | | |
| | 50mm Lift | 2 | FC41255 | \$ Ea | | | | |
| | 40MM ADJUSTABLE - SHOCK ABSORBER | | | | | | | |
| 8 | 50mm Lift | 2 | BM401255 | \$ Ea | | | | |

| COIL SPRINGS | | | | | |
|--------------|-----------------------------------|---|----------|----|----|
| MILLAAAA | 0-300kg load | 1 | TDC961L | \$ | Pr |
| | 0-300kg load CONSTANT 300kg load | 1 | TDC961HL | \$ | Pr |



THIS PAGE IS INTENTIONALLY BLANK





Greaseable Pin Kit

Bellow Airbags (Optional)

Kt

Κt

FRONT FRONT SUSPENSION CHECK LIST

You need to order the following items for the front end of your vehicle.



| s for the front end of your vehicle. | | | | | | | |
|--------------------------------------|---|---|----|--|--|--|--|
| Shock Absorber | | 2 | Ea | | | | |
| Coil Springs | | 1 | Pr | | | | |
| Panhard Rod (Optional) | | 1 | Ea | | | | |
| Castor Correction (Optional |) | 1 | Kt | | | | |
| Steering Damper (Optional |) | 1 | Ea | | | | |
| Offset King Pin (Optional) | | 1 | Ea | | | | |
| | | | | | | | |

| CONTENT | DESCRIPTION | ₫ | PART NO | RRP | | | | |
|---------|----------------------------|-----|-----------------|------|----|--|--|--|
| F | FOAM CELL - SHOCK ABSORBER | | | | | | | |
| | Up to 50mm Lift | 2 | FC41050 | \$ | Ea | | | |
| • | 40MM ADJUSTA | ABI | LE - SHOCK ABSC | RBER | R | | | |
| | Up to 50mm Lift | 2 | BM401050 | \$ | Ea | | | |
| | 45MM ADJUSTA | ABI | E - SHOCK ABSC | RBER | R | | | |
| | Only 50mm Lift | 2 | BMX1050/2 | \$ | Ea | | | |
| 8 | RALPH - SHOCK ABSORBER | | | | | | | |
| | Up to 50mm Lift | 2 | TDR1050 | \$ | Ea | | | |

| | COIL SPI | RIN | IGS | |
|--|--|-----|----------|----------|
| | OE Height - Up to Steel Bar | 1 | TDC950SL | \$ Pr |
| | 50mm Lift - Up to Steel Bar | 1 | TDC950L | \$ Pr |
| | 50mm Lift - With Steel Bar & Winch | 1 | TDC950HL | \$ Pr |

| REAR SUSPENSION CHECK LIST | | | | | | |
|---|-------------------------|---|----|--|--|--|
| You need to order the following items for the rear end of your vehicle. | | | | | | |
| | Shock Absorber | 2 | Ea | | | |
| | Leaf Spring | 2 | Ea | | | |
| | Urethane Shackle Bushes | 1 | Kt | | | |
| | U-Bolts Kits | 1 | Kt | | | |
| | Greaseable Shackle Kit | 1 | Kt | | | |

REAR

| CONTENT | DESCRIPTION | QTY | PART NO | RRP | | |
|----------|------------------------|-----|-----------------|-------|---|--|
| F | FOAM CELL - SHO | Ck | ABSORBER | | | |
| | Up to 50mm Lift | 2 | FC41377 | \$ Ea | а | |
| <u> </u> | 40MM ADJUSTA | ABI | LE - SHOCK ABSC | RBER | | |
| | Up to 50mm Lift | 2 | BM401377 | \$ Ea | а | |
| | 45MM ADJUSTA | ABI | E - SHOCK ABSC | RBER | | |
| | Only 50mm Lift | 2 | BMX1377/2 | \$ Ea | а | |
| 8 | RALPH - SHOCK ABSORBER | | | | | |
| | Up to 50mm Lift | 2 | TDR1377 | \$ Ea | a | |

| LEAF SPRINGS | | | | | | |
|--|---------------------|---|-------------|----|----|--|
| | 0-200kg load | 2 | BP-019 | \$ | Ea | |
| | | 1 | FS781-LH | \$ | Ea | |
| | CONSTANT 400kg load | 1 | FS781-RH | \$ | Ea | |
| | CONSTANT 600kg load | 1 | FS781HM-LH | \$ | Ea | |
| | | 1 | FS781HM-RH | \$ | Ea | |
| | CONCTANT 000kg load | 1 | FS781XHD-LH | \$ | Ea | |
| | CONSTANT 900kg load | 1 | FS781XHD-RH | \$ | Ea | |
| IF FS781XHD springs selected, then select 1 X TDSB-008 as well | | | | | | |

| OFFSET KING PINS | | | | | | |
|------------------|-------------|---|----------|----|----|--|
| | 0.5 Degree | 1 | TAK-8005 | \$ | Ea | |
| | 0.75 Degree | 1 | TAK-8075 | \$ | Ea | |
| | 1.0 Degree | 1 | TAK-8001 | \$ | Ea | |

| AIR ASSIST - BELLOWS | | | | | | |
|---|----------------------------------|---|----------|----|----|--|
| | Bellows Bag - OEM Height | 1 | TDAA-121 | \$ | Kt | |
| | Bellows Bag - Up to 50mm lift | 1 | TDAA-115 | \$ | Kt | |
| Note: Separate Air Assist components can be viewed on page 14. | | | | | | |

| AIR ASSIST - BELLOWS WIRELESS AIR SYSTEM | | | | | | | |
|--|--|---|----------|----|----|--|--|
| | Wireless Air System Suits Bellows Airbags | 1 | TDAS-001 | \$ | Kt | | |



TOYOTA LANDCRUISER 78, 79 SERIES (SINGLE CAB) 10/1999 ON EST. LIFT FRONT: 50MM | REAR: 50MM



| FRONT | | | | | | | | |
|-------------------------------|--------------------|-----|-------------|-----|----|--|--|--|
| CONTENT | DESCRIPTION | QTY | PART NO | RRP | | | | |
| STEERING DAMPERS - 6 CYLINDER | | | | | | | | |
| | HD Steering Damper | 1 | EXT5001 | \$ | Ea | | | |
| ~~~~~~ ± | Return to Center | 1 | SS5001-P/S | \$ | Ea | | | |
| OE | 9 Stage Adjustable | 1 | SV5001 | \$ | Ea | | | |
| S | TEERING DAMPEI | RS | - V8 MODELS | | | | | |
| | Heavy Duty damper | 1 | EXT5004 | \$ | Ea | | | |
| <u></u> | Return to Center | 1 | SS5004-P/S | \$ | Ea | | | |
| ○ | 9 Stage Adjustable | 1 | SV5004 | \$ | Ea | | | |

| REAR | | | | | | | |
|---------|-------------|-----|---------|-----|--|--|--|
| CONTENT | DESCRIPTION | QTY | PART NO | RRP | | | |
| | | | | | | | |

| SWAY BARS | | | | | | | |
|-----------|---|---|----------|----|----|--|--|
| | 33mm Sway Bar - V8 Vehicles only | 1 | TDSB-007 | \$ | Ea | | |
| | 33mm Sway Bar - 6 Cylinder only | 1 | TDSB-011 | \$ | Ea | | |
| • | Front sway bar spacer kit - if tailshaft contacts | 1 | TDSP-013 | \$ | Ea | | |

| SWAY BARS | | | | | | | |
|-----------|--|---|----------|----|----|--|--|
| | Sway Bar - Fit with CONSTANT 900kg Springs | 1 | TDSB-008 | \$ | Ea | | |
| | Sway Bar - Fit with CONSTANT 900kg Springs - 5 Star Ancap only 9/2016 - On | 1 | TDSB-012 | \$ | Ea | | |
| Note: | Note: Swaybar does not suit 6 Cylinder, only V8 Models. | | | | | | |
| | Replacement bush for Sway bar | 1 | TDUK-033 | \$ | Kt | | |

| CASTER CORRECTION | | | | | | |
|-------------------|----------|---|------------|----|----|--|
| | 2 Degree | 1 | TDUK-054/2 | \$ | Kt | |
| | 3 Degree | 1 | TDUK-054/3 | \$ | Kt | |

| PANHARD RODS | | | | | | | | |
|--------------|-------------------------------------|---|----------|----|----|--|--|--|
| ~ | Adjustable - 6 Cylinder | 1 | TDPR-079 | \$ | Ea | | | |
| | Adjustable - V8 Up to 08/2016 | 1 | TDPR-015 | \$ | Ea | | | |
| | Adjustable - V8 09/2016 on | 1 | TDPR-006 | \$ | Ea | | | |
| | Adjustable - 6 Cylinder LHD Only | 1 | TDPR-019 | \$ | Ea | | | |
| | Adjustable - V8 LHD Only | 1 | TDPR-025 | \$ | Ea | | | |
| T | Panhard rod replacement bushes | 1 | TDUK-043 | \$ | Kt | | | |

| F | REAR INDIVIDUAL | C | OMPONENTS | |
|-----------|--|---|-------------|----------|
| | Urethane Shackle bush kit - Suit V8 with greaseable pins & shackles | 1 | TDUK-048 | \$ Kt |
| \bigcap | U-Bolt kit (230mm long) | 2 | TDUB-024 | \$ Kt |
| \cap | U-Bolt kit (290mm long) - use with FS781XHD | 2 | TDUB-038 | \$ Kt |
| | Greaseable Shackle kit | 1 | TDGS-387/18 | \$ Kt |
| | Greaseable Pin Kit | 1 | TDGP-388 | \$ Kt |
| ı. | Brake bias bracket - Not req after 1/17 | 1 | TDSP-014 | \$ Ea |
| | Handbrake relocation bracket - Must be fitted with BMX OR TDR shocks | 1 | TDSP-015 | \$ Ea |
| | Urethane Shackle bush kit - Suit Ute before 6/09 w/ standard pins & shackles | 1 | TDUK-048/14 | \$ Kt |
| | Urethane Shackle bush kit - Suit T/Carrier before 6/09 w/ standard pins & shackles | 1 | TDUK-048/18 | \$ Kt |

| FRONT REPLACEMENT BUSHES (QTY PER SHOCK) | | | | | | | |
|--|--------------------------------|---|--------------|----|----|--|--|
| | Fits top & bottom pin | 4 | TW957 | \$ | Ea | | |
| 0 | Urethane Spring Spacer 30mm | 1 | TDUK-1961/30 | \$ | Ea | | |

| REAR REPLACEMENT BUSHES (QTY PER SHOCK) | | | | | | |
|---|---------------------------|---|----------|----|----|--|
| 8 | Fits top & bottom eyering | 2 | ADJ00191 | \$ | Ea | |



TOYOTA LANDCRUISER 78, 79 SERIES (DUAL CAB) 2012 ON EST LIET FRONT, SOMM LES



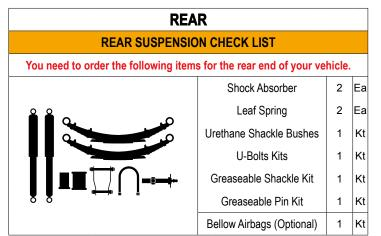
EST. LIFT FRONT: 50MM | REAR: 50MM

FRONT FRONT SUSPENSION CHECK LIST You need to order the following items for the front end of your vehicle. Ea Shock Absorber Pr Coil Springs 1 Panhard Rod (Optional) Ea Castor Correction (Optional) Κt Steering Damper (Optional) 1 Ea Offset King Pin (Optional) 1 Ea

| CONTENT | DESCRIPTION | QTY | PART NO | RRP | | | | |
|----------------------------------|-----------------|-----|----------------|------|----|--|--|--|
| FOAM CELL - SHOCK ABSORBER | | | | | | | | |
| | Up to 50mm Lift | 2 | FC41050 | \$ | Ea | | | |
| 40MM ADJUSTABLE - SHOCK ABSORBER | | | | | | | | |
| | Up to 50mm Lift | 2 | BM401050 | \$ | Ea | | | |
| | 45MM ADJUSTA | ABI | E - SHOCK ABSC | RBER | | | | |
| | Only 50mm Lift | 2 | BMX1050/2 | \$ | Ea | | | |
| 8 | RALPH - | SH | OCK ABSORBER | | | | | |
| | 50mm Lift | 2 | TDR1050 | \$ | Ea | | | |

| COIL SPRINGS | | | | | | | |
|--------------|--|---|----------|----|----|--|--|
| | OE Height - Up to Steel Bar | 1 | TDC950SL | \$ | Pr | | |
| | 50mm Lift - Up to Steel Bar | 1 | TDC950L | \$ | Pr | | |
| WVVVV | 50mm Lift - With Steel Bar & Winch | 1 | TDC950HL | \$ | Pr | | |

| STEERING DAMPERS - V8 MODELS | | | | | | | |
|------------------------------|-------------------|---|---------|----|----|--|--|
| | Heavy Duty damper | 1 | EXT5004 | \$ | Ea | | |



| CONTENT | DESCRIPTION | QTY | PART NO | RRP | | | | |
|----------------------------------|-----------------|-----|----------------|-------|--|--|--|--|
| FOAM CELL - SHOCK ABSORBER | | | | | | | | |
| | Up to 50mm Lift | 2 | FC41377 | \$ Ea | | | | |
| 40MM ADJUSTABLE - SHOCK ABSORBER | | | | | | | | |
| | Up to 50mm Lift | 2 | BM401377 | \$ Ea | | | | |
| | 45MM ADJUSTA | ABI | E - SHOCK ABSC | RBER | | | | |
| | Only 50mm Lift | 2 | BMX1377/2 | \$ Ea | | | | |
| 8 | RALPH - | SH | OCK ABSORBER | | | | | |
| | 50mm Lift | 2 | TDR1377 | \$ Ea | | | | |

| LEAF SPRINGS | | | | | | | |
|--|---------------------|---|-------------|----|----|--|--|
| | CONSTANT 300kg load | 1 | FS781-LH | \$ | Ea | | |
| | | 1 | FS781-RH | \$ | Ea | | |
| | CONSTANT 500kg load | 1 | FS781HM-LH | \$ | Ea | | |
| | | 1 | FS781HM-RH | \$ | Ea | | |
| | CONSTANT 800kg load | 1 | FS781XHD-LH | \$ | Ea | | |
| | | 1 | FS781XHD-RH | \$ | Ea | | |
| IF FS781XHD springs selected, then select 1 X TDSB-008 as well | | | | | | | |

| STEERING DAMPERS - V8 MODELS | | | | | | | | |
|------------------------------|--------------------|---|------------|----|----|--|--|--|
| | Heavy Duty damper | 1 | EXT5004 | \$ | Ea | | | |
| <u></u> | Return to Center | 1 | SS5004-P/S | \$ | Ea | | | |
| O(2000) | 9 Stage Adjustable | 1 | SV5004 | \$ | Ea | | | |



TOYOTA LANDCRUISER 78, 79 SERIES (DUAL CAB) 2012 ON EST. LIFT FRONT: 50MM | REAR: 50MM



| FRONT | | | | | | | | |
|-----------|---|-----|----------|-----|----|--|--|--|
| CONTENT | DESCRIPTION | QTY | PART NO | RRP | | | | |
| SWAY BARS | | | | | | | | |
| | 33MM Sway Bar - V8 Vehicles only | 1 | TDSB-007 | \$ | Ea | | | |
| • | Front sway bar spacer kit - If tailshaft contacts | 1 | TDSP-013 | \$ | Ea | | | |

| REAR | | | | | | | | | |
|-----------|--|-----|----------|----|-----|--|--|--|--|
| CONTENT | DESCRIPTION | QTY | PART NO | | RRP | | | | |
| SWAY BARS | | | | | | | | | |
| | Sway Bar - Fit with CONSTANT 900kg Springs | 1 | TDSB-008 | \$ | Ea | | | | |
| | Replacement bush for Sway bar | 1 | TDUK-033 | \$ | Kt | | | | |

| OFFSET KING PINS | | | | | | |
|------------------|-------------|---|----------|----|----|--|
| | 0.5 Degree | 1 | TAK-8005 | \$ | Ea | |
| | 0.75 Degree | 1 | TAK-8075 | \$ | Ea | |
| | 1.0 Degree | 1 | TAK-8001 | \$ | Ea | |

| AIR ASSIST - BELLOWS | | | | | | | | |
|----------------------|--|-----|-----------------------|-----|----|--|--|--|
| | Bellows Bag - OEM Height | 1 | TDAA-121 | \$ | Kt | | | |
| | Bellows Bag - Up to 50mm lift | 1 | TDAA-115 | \$ | Kt | | | |
| Note: Sepa | arate Air Assist compone | nts | can be viewed on page | 14. | | | | |
| AIR ASS | SIST - BELLOWS W | /IR | ELESS AIR SYST | ЕМ | | | | |
| | Wireless Air System Suits Bellows Airbags | 1 | TDAS-001 | \$ | Kt | | | |

| CASTER CORRECTION | | | | | | |
|-------------------|----------|---|------------|----|----|--|
| | 2 Degree | 1 | TDUK-054/2 | \$ | Kt | |
| | 3 Degree | 1 | TDUK-054/3 | \$ | Kt | |

| PANHARD RODS | | | | | | | |
|--------------|--------------------------------|---|----------|----|----|--|--|
| <u> </u> | Adjustable - V8 RHD Only | 1 | TDPR-015 | \$ | Ea | | |
| ~ | Adjustable - V8 LHD Only | 1 | TDPR-025 | \$ | Ea | | |
| | Panhard rod replacement bushes | 1 | TDUK-043 | \$ | Kt | | |

| REAR INDIVIDUAL COMPONENTS | | | | | | | |
|----------------------------|---|---|-------------|----|----|--|--|
| | Urethane Shackle bush kit - Suit V8 w/greaseable pins & shackles | 1 | TDUK-048 | \$ | Kt | | |
| \cap | U-Bolt kit (230mm long) | 2 | TDUB-024 | \$ | Kt | | |
| \cap | U-Bolt kit (290mm long) - use with FS781XHD | 2 | TDUB-038 | \$ | Kt | | |
| | Greaseable Shackle kit | 1 | TDGS-387/18 | \$ | Kt | | |
| <u>S</u> | Greaseable Pin Kit | 1 | TDGP-388 | \$ | Kt | | |
| ı. | Brake bias bracket - Not req after 1/17 | 1 | TDSP-014 | \$ | Ea | | |
| | Handbrake relocation bracket - Fit with BMX OR TDR shocks | 1 | TDSP-015 | \$ | Ea | | |

| FRONT REPLACEMENT BUSHES (QTY PER SHOCK) | | | | | | | |
|--|--------------------------------|---|--------------|----|----|--|--|
| | Fits top & bottom pin | 4 | TW957 | \$ | Ea | | |
| 0 | Urethane Spring Spacer 30mm | 1 | TDUK-1961/30 | \$ | Ea | | |

| REAR REPLACEMENT BUSHES (QTY PER SHOCK) | | | | | | | |
|---|---------------------------|---|----------|----|----|--|--|
| | Fits top & bottom eyering | 2 | ADJ00191 | \$ | Ea | | |

FOR GVM UPGRADES, SEE PAGE 262



TOYOTA LANDCRUISER UTE 79 SERIES

V8 ENGINE ONLY, 2007 - 09/2022

3300_{KG*}

3950_{KG*}



The 79 Series Ute continues to stand out from the pack with its indestructible design and unparalleled power. Give it the upgrade it needs to take you into unchartered territory with a Tough Dog GVM Upgrade!

WHAT YOU GET:

- EXTRA PAYLOAD 650KG
- UPGRADED SUSPENSION
- IMPROVED HANDLING & LOAD CARRYING

| VEHICLE SPECIFICATIONS | | | | | |
|--------------------------------------|--------------------|-----------|--|--|--|
| DESCRIPTION | ORIGINAL EQUIPMENT | TOUGH DOG | | | |
| FRONT AXLE RATING | 1480KG | 1540KG | | | |
| REAR AXLE RATING | 2300KG | 2410KG | | | |
| GROSS VEHICLE MASS (GVM) SINGLE CAB | 3400KG* | 3950KG | | | |
| GROSS VEHICLE MASS (GVM) DUAL CAB | 3300KG | 3950KG | | | |
| TOWING CAPACITY (BRAKED) | 3500KG | 3500KG | | | |
| GROSS COMBINED MASS (GCM) SINGLE CAB | 6900KG* | 6900KG | | | |
| GROSS COMBINED MASS (GCM) DUAL CAB | 6800KG | 6800KG | | | |

Payload increase is based on model variant.
 *09/2016 On



LOGIN INTO THE DEALER PORTAL TO START YOUR GVM ORDER!



TOYOTA LANDCRUISER TROOPY 78 SERIES

V8 ENGINE ONLY, 2007 - 09/2022

3300_{KG}

3950_{KG}



The LandCruiser is still the King off the road, and the 78 Series is built for one specific purpose; hard work. Take the proven capabilities of your workhorse to the next level, with a Tough Dog GVM Upgrade!

WHAT YOU GET:

- EXTRA PAYLOAD 650KG
- UPGRADED SUSPENSION
- IMPROVED HANDLING & LOAD CARRYING

| DESCRIPTION | ORIGINAL EQUIPMENT | TOUGH DOG |
|---------------------------|--------------------|-----------|
| FRONT AXLE RATING | 1480KG | 1540KG |
| REAR AXLE RATING | 2300KG | 2410KG |
| GROSS VEHICLE MASS (GVM) | 3300KG | 3950KG |
| TOWING CAPACITY (BRAKED) | 3500KG | 3500KG |
| GROSS COMBINED MASS (GCM) | 6800KG | 6800KG |





LOGIN INTO THE DEALER PORTAL TO START YOUR GVM ORDER!

GVM UPGRADE



TOYOTA LANDCRUISER

V8 ENGINE ONLY, 09/2022 ON



The 79 Series Ute continues to stand out from the pack with its indestructible design and unparalleled power. Give it the upgrade it needs to take you into unchartered territory with a Tough Dog GVM Upgrade!

WHAT YOU GET:

- EXTRA PAYLOAD UP TO 690KG
- **UPGRADED SUSPENSION**
- **IMPROVED HANDLING & LOAD CARRYING**

| | PECIFICATIONS | |
|--------------------------------------|--------------------|-----------------|
| DESCRIPTION | ORIGINAL EQUIPMENT | TOUGH DOG |
| FRONT AXLE RATING | 1480KG | 1650KG |
| REAR AXLE RATING | 2300KG | 2430KG / 2550KG |
| GROSS VEHICLE MASS (GVM) SINGLE CAB | 3510KG | 3950KG / 4200KG |
| GROSS VEHICLE MASS (GVM) DUAL CAB | 3510KG | 3950KG / 4200KG |
| TOWING CAPACITY (BRAKED) | 3500KG | 3500KG |
| GROSS COMBINED MASS (GCM) SINGLE CAB | 6900KG | 6900KG |
| GROSS COMBINED MASS (GCM) DUAL CAB | 6800KG | 6800KG |

† a Minimum 'Tyre Load Rating Index' of 117 is required to achieve 4200KG GVM Upgrade.



LOGIN INTO THE DEALER PORTAL TO START YOUR GVM ORDER!

GVM UPGRADE



TOYOTA LANDCRUISER TROOPY 78 SERIES

V8 ENGINE ONLY, 09/2022 ON

3510_{KG}

3950_{KG}



The LandCruiser is still the King off the road, and the 78 Series is built for one specific purpose; hard work. Take the proven capabilities of your workhorse to the next level, with a Tough Dog GVM Upgrade!

WHAT YOU GET:

- EXTRA PAYLOAD 440KG
- UPGRADED SUSPENSION
- IMPROVED HANDLING & LOAD CARRYING

| DESCRIPTION | ORIGINAL EQUIPMENT | TOUGH DOG |
|---------------------------|--------------------|-----------|
| FRONT AXLE RATING | 1480KG | 1650KG |
| REAR AXLE RATING | 2300KG | 2430KG |
| GROSS VEHICLE MASS (GVM) | 3510KG | 3950KG |
| TOWING CAPACITY (BRAKED) | 3500KG | 3500KG |
| GROSS COMBINED MASS (GCM) | 6800KG | 6800KG |

Payload increase is based on model variant.



LOGIN INTO THE DEALER PORTAL TO START YOUR GVM ORDER!



ONT: 50MM | REAR: 50MM



FRONT FRONT SUSPENSION CHECK LIST You need to order the following items for the front end of your vehicle. Shock Absorber Ea Pr Coil Springs 1 Panhard Rod (Optional) Ea Castor Correction (Optional) Kt Steering Damper (Optional) 1 Ea

Offset King Pin (Optional)

1 Ea

| CONTENT | DESCRIPTION | QTY | PART NO | R | RP | | | |
|---------|----------------------------------|-----|-----------------|-----|----|--|--|--|
| F | FOAM CELL - SHOCK ABSORBER | | | | | | | |
| | Up to 50mm Lift | 2 | FC41002 | \$ | Ea | | | |
| | 40MM ADJUSTA | ABL | LE - SHOCK ABSO | RBI | ER | | | |
| | Up to 50mm Lift | 2 | BM401002 | \$ | Ea | | | |
| | 45MM ADJUSTABLE - SHOCK ABSORBER | | | | | | | |
| 8 | Only 50mm Lift | 2 | BMX1002/2 | \$ | Ea | | | |
| | RALPH - SHOCK ABSORBER | | | | | | | |
| | Up to 50mm Lift | 2 | TDR1002B | \$ | Ea | | | |

| | COIL SPRINGS | - 2 | 5MM LIFT | | | | |
|--------|---|-------|-------------------------|----|----|--|--|
| | 03/1990-1991 | 80 | Series | | | | |
| | No Bar or Alloy Bar - Petrol | 1 | TDC943S | \$ | Pr | | |
| | Steel Bar - Diesel | 1 | TDC948L | \$ | Pr | | |
| | Steel Bar & Winch - Petrol or Diesel | 1 | TDC948HL | \$ | Pr | | |
| | COIL SP | RII | NGS - 50MM LIFT | | | | |
| | 03/1 | 990 | -1991 80 Series | | | | |
| | Steel Bar - Diesel | 1 | TDC943 | \$ | Pr | | |
| | Steel Bar & Winch - Petrol or Diesel | 1 | TDC943H | \$ | Pr | | |
| | COIL SPRINGS - 25MM LIFT | | | | | | |
| MIAAAA | 9/91-98 80 Series & 3/98-07 105 Series | | | | | | |
| | No Bar or Alloy Bar - Petrol | 1 | TDC948SL | \$ | Pr | | |
| | Steel Bar - Diesel | 1 | TDC948HSL | \$ | Pr | | |
| | Steel Bar & Winch - Petrol or Diesel | 1 | TDC948L | \$ | Pr | | |
| | COIL SP | RII | NGS - 50MM LIFT | | | | |
| | | Serie | es & 3/98-07 105 Series | | | | |
| | No Bar or Alloy bar - 80 Series Only | 1 | TDC943S | \$ | Pr | | |
| | Steel Bar | 1 | TDC948L | \$ | Pr | | |
| | Steel Bar & Winch | 1 | TDC948HL | \$ | Pr | | |
| | Steel Bar, Winch & Dual Battery | 1 | TDC943H | \$ | Pr | | |

| REAR | | | | | | | |
|---|--------------------------------|---|----|--|--|--|--|
| REAR SUSPENSION CHECK LIST | | | | | | | |
| You need to order the following items for the rear end of your vehicle. | | | | | | | |
| ii 22 | Shock Absorber | 2 | Ea | | | | |
| | Coil Springs | 1 | Pr | | | | |
| ii ss | Panhard Rods (Optional) | 1 | Ea | | | | |
| | Coil Insert Airbags (Optional) | 1 | Kt | | | | |

| CONTENT | DESCRIPTION | QTY | PART NO | RR | Р | | | | |
|---------|------------------------|-----|----------------|--------|----|--|--|--|--|
| F | FOAM CELL - SHO | CK | ABSORBER | | | | | | |
| | Up to 50mm Lift | 2 | FC41111 | \$ | Ea | | | | |
| | 40MM ADJUSTA | ABL | E - SHOCK ABSO | RBE | R | | | | |
| | Up to 50mm Lift | 2 | BM401111 | \$ | Ea | | | | |
| 1 | 45MM ADJUSTA | ABL | E - SHOCK ABSO | SORBER | | | | | |
| 8 | Only 50mm Lift | 2 | BMX1111/2 | \$ | Ea | | | | |
| | RALPH - SHOCK ABSORBER | | | | | | | | |
| | Up to 50mm Lift | 2 | TDR1111 | \$ | Ea | | | | |

| | COIL SPRINGS | - 2 | 5MM LIFT | | | | | |
|--------|--|-----------|-------------------------|----|----|--|--|--|
| | 03/1990-1991 | 80 | Series | | | | | |
| | 0-300kg load | 1 | TDC945S | \$ | Pr | | | |
| | CONSTANT 300kg load | 1 | TDC949L | \$ | Pr | | | |
| | CONSTANT 500kg load | 1 | TDC949HL | \$ | Pr | | | |
| | COIL SP | RII | NGS - 50MM LIFT | | | | | |
| | 03/1 | 990 | -1991 80 Series | | | | | |
| | 0-300kg load | 1 | TDC945 | \$ | Pr | | | |
| | CONSTANT 300kg load | 1 | TDC945H | \$ | Pr | | | |
| | COIL SPRINGS - 25MM LIFT | | | | | | | |
| MIAAAA | 9/91-98 80 Series & 3/98-07 105 Series | | | | | | | |
| | 0-300kg load 1 TDC949SL | | | | Pr | | | |
| | CONSTANT 300kg load | TDC949HSL | \$ | Pr | | | | |
| | CONSTANT 500kg load 1 TDC949L | | | | Pr | | | |
| | COIL SP | RII | NGS - 50MM LIFT | | | | | |
| | 9/91-98 80 S | Serie | es & 3/98-07 105 Series | | | | | |
| | No Load | 1 | TDC945S | \$ | Pr | | | |
| | 0-300kg load | 1 | TDC949L | \$ | Pr | | | |
| | CONSTANT 300kg load | 1 | TDC949HL | \$ | Pr | | | |
| | CONSTANT 500kg load | 1 | TDC945H | \$ | Pr | | | |



80 & 105 SERIES 05/1990-2007 LIFT FRONT: 50MM | REAR: 50MM



TDAS-002

Kt

| FRONT | | | | | | | |
|-------------------------------|---------------------------------|---|--------------|--|----|--|--|
| CONTENT DESCRIPTION 💍 PART NO | | | | | | | |
| CASTER CORRECTION | | | | | | | |
| • | 2 Degree caster correction bush | 1 | 1 TDUK-054/2 | | Kt | | |

| FRO | FRONT | | | | RE | AR | | | |
|--|--------|------------|-------|----------|---------------------------------|-------|--------------|------|----|
| SCRIPTION | αTY | PART NO | RRP | CONTENT | DESCRIPTION | QTY | PART NO | R | RP |
| ASTER CORRECTION | | | | | AIR ASSIST - | COIL | INSERT | | |
| egree caster rection bush | 1 | TDUK-054/2 | \$ Kt | | Coil Insert bag - OEM Height | 1 | TDAA-021 | \$ | Kt |
| | | | | | Coil Insert bag - 25mm Lift | 1 | TDAA-010 | \$ | Kt |
| | | | | | Coil Insert bag - 50mm Lift | 1 | TDAA-011 | \$ | Kt |
| Note: Separate Air Assist components can be viewed on page 14. | | | | | | | | | |
| OFFSET H | (ING I | PINS | | AIR ASSI | ST - COIL INSER | T WIR | ELESS AIR SY | STEM | |
| | | | 1. | | | | | | |

| OFFSET KI | NG | PINS | |
|-------------|----|----------|----------|
| 0.5 Degree | 1 | TAK-8005 | \$ Ea |
| 0.75 Degree | 1 | TAK-8075 | \$ Ea |
| 1.0 Degree | 1 | TAK-8001 | \$ Ea |

| PANHARD RODS | | | | | | | |
|--------------|---------------------------------|---|----------|----|----|--|--|
| - | Adjustable panhard rod - rhd | 1 | TDPR-006 | \$ | Ea | | |
| ~ | Adjustable panhard rod - lhd | 1 | TDPR-001 | \$ | Ea | | |
| | Panhard rod bush kit | 1 | TDUK-043 | \$ | Kt | | |

| PANHARD RODS | | | | | | |
|---------------|---------------------------|---|----------|----|----|--|
| · | Adjustable panhard rod | 1 | TDPR-007 | \$ | Ea | |
| | Panhard rod bush kit | 1 | TDUK-047 | \$ | Kt | |

Wireless Air System Suits Coil Insert Airbags

| STEERING DAMPERS | | | | | | | |
|---------------------------------|-------------------------------------|---|------------|----|----|--|--|
| - | Heavy duty Steering Damper | 1 | EXT5001 | \$ | Ea | | |
| ~──₩₩₩₩ , ± , | Return to centre Steering Damper | 1 | SS5001-P/S | \$ | Ea | | |
| ○ ◎ | 9 Stage adjustable damper | 1 | SV5001 | \$ | Ea | | |

| FRONT INDIVIDUAL COMPONENTS | | | | | | | |
|-----------------------------|---|---|--------------|----|----|--|--|
| | Radius Rod to Chassis bush kit | 1 | TDUK-044 | \$ | Kt | | |
| | Radius Rod to Diff bush kit | 1 | TDUK-050 | \$ | Kt | | |
| | 20mm Urethane Coil spacer - 1 per coil | 1 | TDUK-1725/20 | \$ | Ea | | |
| | 30mm Urethane Coil spacer - 1 per coil | 1 | TDUK-1725/30 | \$ | Ea | | |

| F | REAR INDIVIDUAL | C | OMPONENTS | |
|---|---|---|--------------|----------|
| | Trailing Arm bush kit - Upper | 1 | TDUK-045 | \$ Kt |
| | Trailing Arm bush kit - Lower | 1 | TDUK-046 | \$ Kt |
| | 15mm Urethane Coil spacer - 1 per Coil | 1 | TDUK-1724/15 | \$ Ea |
| | 30mm Urethane Coil spacer - 1 per Coil | 1 | TDUK-1724/30 | \$ Ea |

| FRONT REPLACEMENT BUSHES (QTY PER SHOCK) | | | | | |
|--|------------------------|---|-------|----|----|
| | Fits top & bottom pins | 4 | TW957 | \$ | Ea |

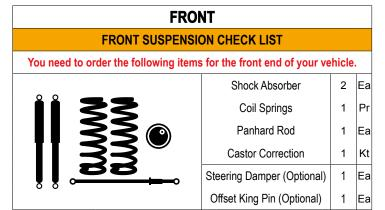
| REAR REPLACEMENT BUSHES (QTY PER SHOCK) | | | | | | | | |
|---|---------------------|---|--------|----|----|--|--|--|
| | Fits top pin | 2 | TW957 | \$ | Ea | | | |
| 8 | Fits bottom eyering | 1 | 415024 | \$ | Ea | | | |



TOYOTA
LANDCRUISER
80 & 105 SERIES (3")
05/1990-2007
EST. LIET FRONT: 75MM



EST. LIFT FRONT: 75MM | REAR: 75MM



| CONTENT | DESCRIPTION | QTY | PART NO | R | RP | | | | |
|----------------------------|----------------------------------|-----|----------------|-----|----|--|--|--|--|
| FOAM CELL - SHOCK ABSORBER | | | | | | | | | |
| | 75mm / 3" Lift | 2 | FC41002 | \$ | Ea | | | | |
| | 40MM ADJUSTA | ABI | E - SHOCK ABSO | RBI | ER | | | | |
| ٥ | 75mm / 3" Lift | 2 | BM401002 | \$ | Ea | | | | |
| | 45MM ADJUSTABLE - SHOCK ABSORBER | | | | | | | | |
| 8 | 75mm / 3" Lift | 2 | BMX1002/2 | \$ | Ea | | | | |
| | RALPH - | SH | OCK ABSORBER | | | | | | |
| | 75mm / 3" Lift | 2 | TDR1002B | \$ | Ea | | | | |

| COIL SPRINGS | | | | | | | | |
|--------------|---|---|----------|----|----|--|--|--|
| | 75mm / 3" Lift with no bar or alloy bar | 1 | TDC943 | \$ | Pr | | | |
| | 75mm / 3" Lift with Steel bar | 1 | TDC948/3 | \$ | Pr | | | |
| | 75mm / 3" Lift with Steel bar & Winch | 1 | TDC943H | \$ | Pr | | | |

| | CASTER COI | RRI | ECTION | |
|---|----------------------------------|-----|------------|----------|
| • | 2 Deg Castor correction bush kit | 1 | TDUK-054/2 | \$ Kt |

| PANHARD RODS | | | | | | | |
|--------------|----------------------|---|----------|----|----|--|--|
| ~ | Adjustable - RHD | 1 | TDPR-006 | \$ | Ea | | |
| ~ | Adjustable - LHD | 1 | TDPR-001 | \$ | Ea | | |
| | Panhard Rod bush kit | 1 | TDUK-043 | \$ | Kt | | |

| STEERING DAMPERS | | | | | | |
|------------------|--------------------|---|------------|----|----|--|
| - | Heavy Duty | 1 | EXT5001 | \$ | Ea | |
| ~~~~~~ ± | Return to Center | 1 | SS5001-P/S | \$ | Ea | |
| •••••• <u>±</u> | 9 Stage Adjustable | 1 | SV5001 | \$ | Ea | |

| REAR | | | | | | | | |
|---|----------------|---|----|--|--|--|--|--|
| REAR SUSPENSION CHECK LIST | | | | | | | | |
| You need to order the following items for the rear end of your vehicle. | | | | | | | | |
| | Shock Absorber | 2 | Ea | | | | | |
| | Coil Springs | 1 | Pr | | | | | |
| | Brake Hose Kit | 1 | Ea | | | | | |
| 1133 | Panhard Rods | 1 | Ea | | | | | |
| | | | | | | | | |
| | | | | | | | | |

| CONTENT | DESCRIPTION | QTY | PART NO | RRP | | | | | |
|---------|----------------------------|-----|----------------|------|----|--|--|--|--|
| F | FOAM CELL - SHOCK ABSORBER | | | | | | | | |
| | 75mm / 3" Lift | 2 | FC41111 | \$ 1 | Еа | | | | |
| | 40MM ADJUSTA | λBI | E - SHOCK ABSO | RBER | | | | | |
| | 75mm / 3" Lift | 2 | BM401111 | \$ 1 | Еа | | | | |
| | 45MM ADJUSTA | BI | E - SHOCK ABSO | RBER | | | | | |
| 8 | 75mm / 3" Lift | 2 | BMX1111/2 | \$ 1 | Ea | | | | |
| | RALPH - SHOCK ABSORBER | | | | | | | | |
| | 75mm / 3" Lift | 2 | TDR1111 | \$ 1 | Ea | | | | |

| COIL SPRINGS | | | | | | |
|--------------|---------------------------------------|---|----------|----|----|--|
| | 75mm / 3" Lift 0-300kg load | 1 | TDC949/3 | \$ | Pr | |
| | 75mm / 3" Lift CONSTANT 300kg load | 1 | TDC945 | \$ | Pr | |
| | 75mm / 3" Lift CONSTANT 500kg load | 1 | TDC945H | \$ | Pr | |

| PANHARD RODS | | | | | | |
|--------------|----------------------|---|----------|----|----|--|
| · - | Adjustable | 1 | TDPR-007 | \$ | Ea | |
| | Panhard Rod bush kit | 1 | TDUK-047 | \$ | Kt | |



TOYOTA LANDCRUISER 80 & 105 SERIES (3") 05/1990-2007 EST. LIFT FRONT: 75MM | REAR: 75MM



| FRONT | | | | | | | | |
|------------------|-------------|-----|----------|-----|----|--|--|--|
| CONTENT | DESCRIPTION | QTY | PART NO | RRP | | | | |
| OFFSET KING PINS | | | | | | | | |
| | 0.5 Degree | 1 | TAK-8005 | \$ | Ea | | | |
| | 0.75 Degree | 1 | TAK-8075 | \$ | Ea | | | |
| | 1.0 Degree | 1 | TAK-8001 | \$ | Ea | | | |

| REAR | | | | | | | |
|---|---------------------------------|-----|------------------|-----|----|--|--|
| CONTENT | DESCRIPTION | QTY | PART NO | RI | RP | | |
| BRAKE HOSE KITS - 80 & 105 SERIES NON ABS | | | | | | | |
| | Rubber | 1 | TDBH-003 | \$ | Ea | | |
| | Braided | 1 | TDBH-197 | \$ | Ea | | |
| | BRAKE HOSE KITS - 80 SERIES ABS | | | | | | |
| | Rubber | 1 | TDBH-300 | \$ | Ea | | |
| | Braided | 1 | TDBH-200 | \$ | Ea | | |
| | BRAKE HOSE | ĔΚ | ITS - 105 SERIES | ABS | | | |
| | Rubber | 1 | TDBH-398 | \$ | Ea | | |
| | Braided | 1 | TDBH-198 | \$ | Ea | | |

| F | FRONT INDIVIDUAL COMPONENTS | | | | | | |
|---|---|---|--------------|----|----|--|--|
| | Radius Rod to Chassis bush kit | 1 | TDUK-044 | \$ | Kt | | |
| | Radius Rod to Diff bush kit | 1 | TDUK-050 | \$ | Kt | | |
| | 20mm Urethane Coil spacer - 1 per coil | 1 | TDUK-1725/20 | \$ | Ea | | |
| | 30mm Urethane Coil spacer - 1 per coil | 1 | TDUK-1725/30 | \$ | Ea | | |

| F | REAR INDIVIDUAL COMPONENTS | | | | | | |
|---|---|---|--------------|----|----|--|--|
| _ | Trailing Arm bush kit - Upper | 1 | TDUK-045 | \$ | Kt | | |
| | Trailing Arm bush kit - Lower | 1 | TDUK-046 | \$ | Kt | | |
| | 15mm Urethane Coil spacer - 1 per Coil | 1 | TDUK-1724/15 | \$ | Ea | | |
| | 30mm Urethane Coil spacer - 1 per Coil | 1 | TDUK-1724/30 | \$ | Ea | | |

| FRONT REPLACEMENT BUSHES (QTY PER SHOCK) | | | | | |
|--|------------------------|---|-------|----|----|
| | Fits top & bottom pins | 4 | TW957 | \$ | Ea |

| REAR REPLACEMENT BUSHES (QTY PER SHOCK) | | | | | | |
|---|---------------------|---|--------|----|----|--|
| | Fits top pin | 2 | TW957 | \$ | Ea | |
| | Fits bottom eyering | 1 | 415024 | \$ | Ea | |



TOYOTA LANDCRUISER 80 & 105 SERIES (4", 5", 6") 05/1990-2007 EST. LIFT FRONT: 100MM | REAR: 100MM

Offset King Pin (Optional)

1 Ea



FRONT SUSPENSION CHECK LIST You need to order the following items for the front end of your vehicle. Shock Absorber 2 Ea Coil Springs 1 Pr Panhard Rod 1 Ea Castor Correction 1 Kt Steering Damper (Optional) 1 Ea

| CONTENT | DESCRIPTION | QTY | PART NO | RRP | | | | | |
|----------------------------------|-----------------|-----|-----------|-----|----|--|--|--|--|
| FOAM CELL - SHOCK ABSORBER | | | | | | | | | |
| ۵ | 100mm / 4" Lift | 2 | FC41002/4 | \$ | Ea | | | | |
| 45MM ADJUSTABLE - SHOCK ABSORBER | | | | | | | | | |
| | 100mm / 4" Lift | 2 | BMX1002/4 | \$ | Ea | | | | |
| | 125mm / 5" Lift | 2 | BMX1002/6 | \$ | Ea | | | | |
| 8 | 150mm / 6" Lift | 2 | BMX1002/6 | \$ | Ea | | | | |

| COIL SPRINGS | | | | | | | |
|--------------|---|---|-----------|----|----|--|--|
| | 100mm / 4" Lift - Up to Steel bar | 1 | TDC948/4 | \$ | Pr | | |
| | 100mm / 4" Lift - Up to Steel bar & Winch | 1 | TDC948/4H | \$ | Pr | | |
| | 125mm / 5" Lift - Up to Steel bar | 1 | TDC948/5 | \$ | Pr | | |
| | 125mm / 5" Lift - Up to Steel bar & Winch | 1 | TDC948/5H | \$ | Pr | | |
| | 150mm / 6" Lift - Up to Steel bar | 1 | TDC948/6 | \$ | Pr | | |
| | 150mm / 6" Lift - Up to Steel bar & Winch | 1 | TDC948/6H | \$ | Pr | | |

| CASTER CORRECTION | | | | | | |
|-------------------|---|---|------------|----|----|--|
| | 100mm / 4" Lift 3 Deg Castor Correction bush | 1 | TDUK-054/3 | \$ | Kt | |
| | 125mm / 4" Lift & 150mm / 6" Lifts 5 Deg Castor Correction Plate | 1 | TDCP-006 | \$ | Ea | |

| PANHARD RODS | | | | | |
|--------------|----------------------|---|----------|----|----|
| ~ | Adjustable - RHD | 1 | TDPR-006 | \$ | Ea |
| ~ | Adjustable - LHD | 1 | TDPR-001 | \$ | Ea |
| | Panhard Rod bush kit | 1 | TDUK-043 | \$ | Kt |

| REAR | | | | | | | |
|---|----------------------------|---|----|--|--|--|--|
| REAR SUSPENSIO | REAR SUSPENSION CHECK LIST | | | | | | |
| You need to order the following items for the rear end of your vehicle. | | | | | | | |
| | Shock Absorber | 2 | Ea | | | | |
| | Coil Springs | 1 | Pr | | | | |
| | Brake Hose Kit | 1 | Ea | | | | |
| 1133 | Panhard Rods | 1 | Ea | | | | |
| | | | | | | | |
| | | | | | | | |

| CONTENT | DESCRIPTION | QTY | PART NO | RR | Р | | |
|----------------------------|-----------------|-----|----------------|-----|----|--|--|
| FOAM CELL - SHOCK ABSORBER | | | | | | | |
| <u> </u> | 50mm Lift | 2 | FC41111/4 | \$ | Ea | | |
| | 45MM ADJUSTA | \BI | E - SHOCK ABSC | RBE | R | | |
| | 100mm / 4" Lift | 2 | BMX1111/4 | \$ | Ea | | |
| | 125mm / 5" Lift | 2 | BMX1111/6 | \$ | Ea | | |
| 8 | 150mm / 6" Lift | 2 | BMX1111/6 | \$ | Ea | | |

| COIL SPRINGS | | | | | | |
|--------------|--|---|-----------|----|----|--|
| | 100mm / 4" Lift 0-300kg load | 1 | TDC949/4 | \$ | Pr | |
| | 100mm / 4" Lift CONSTANT 300kg load | 1 | TDC949/4H | \$ | Pr | |
| | 125mm / 5" Lift 0-300kg load | 1 | TDC949/5 | \$ | Pr | |
| | 125mm / 5" Lift CONSTANT 300kg load | 1 | TDC949/5H | \$ | Pr | |
| | 150mm / 6" Lift 0-300kg load | 1 | TDC949/6 | \$ | Pr | |
| | 150mm / 6" Lift CONSTANT 300kg load | 1 | TDC949/6H | \$ | Pr | |

| PANHARD RODS | | | | | |
|-----------------|------------------------|---|----------|----|----|
| o o | Adjustable panhard rod | 1 | TDPR-007 | \$ | Ea |
| | Panhard rod bush kit | 1 | TDUK-047 | \$ | Kt |



TOYOTA LANDCRUISER 80 & 105 SERIES (4", 5", 6") 05/1990-2007



EST. LIFT FRONT: 100MM | REAR: 100MM

| FRONT | | | | | | | |
|------------------|-----------------------------|----|------------|----|-----|--|--|
| CONTENT | DESCRIPTION | ΩŢ | PART NO | | RRP | | |
| STEERING DAMPERS | | | | | | | |
| | Return to Center - RHD | 1 | SS5001-XHD | \$ | Ea | | |
| o | Return to Center - LHD | 1 | SS5002-XHD | \$ | Ea | | |
| O(2000) | 9 Stage Adjustable - RHD | 1 | SV5001/4 | \$ | Ea | | |
| O(| 9 Stage Adjustable - LHD | 1 | SV5002/4 | \$ | Ea | | |

| REAR | | | | | | |
|---------|-------------|-----|---------|-----|--|--|
| CONTENT | DESCRIPTION | QTY | PART NO | RRP | | |
| | | | | | | |

| OFFSET KING PINS | | | | | |
|------------------|-------------|---|----------|----|----|
| | 0.5 Degree | 1 | TAK-8005 | \$ | Ea |
| | 0.75 Degree | 1 | TAK-8075 | \$ | Ea |
| | 1.0 Degree | 1 | TAK-8001 | \$ | Ea |

| BRAKE HOSE KITS - 80 & 105 SERIES NON ABS | | | | | | |
|---|------------|----|--------------------|-----|----|--|
| | Rubber | 1 | TDBH-003 | \$ | Ea | |
| | Braided | 1 | TDBH-197 | \$ | Ea | |
| | BRAKE HOS | Εk | KITS - 80 SERIES A | BS | | |
| | Rubber | 1 | TDBH-300 | \$ | Ea | |
| | Braided | 1 | TDBH-200 | \$ | Ea | |
| | BRAKE HOSE | ΕK | ITS - 105 SERIES | ABS | | |
| | Rubber | 1 | TDBH-398 | \$ | Ea | |
| | Braided | 1 | TDBH-198 | \$ | Ea | |

| FRONT INDIVIDUAL COMPONENTS | | | | | | |
|-----------------------------|--|---|--------------|----|----|--|
| | Radius Rod to Chassis bush kit | 1 | TDUK-044 | \$ | Kt | |
| | Radius Rod to Diff bush kit | 1 | TDUK-050 | \$ | Kt | |
| | 20mm Urethane Coil spacer - 1 per coil | 1 | TDUK-1725/20 | \$ | Ea | |
| | 30mm Urethane Coil spacer - 1 per coil | 1 | TDUK-1725/30 | \$ | Ea | |

| REAR INDIVIDUAL COMPONENTS | | | | | | |
|----------------------------|--|---|--------------|----|----|--|
| | Trailing Arm bush kit - Upper | 1 | TDUK-045 | \$ | Kt | |
| | Trailing Arm bush kit - Lower | 1 | TDUK-046 | \$ | Kt | |
| | 15mm Urethane Coil spacer - 1 per Coil | 1 | TDUK-1724/15 | \$ | Ea | |
| | 30mm Urethane Coil spacer - 1 per Coil | 1 | TDUK-1724/30 | \$ | Ea | |

| FRONT REPLACEMENT BUSHES (QTY PER SHOCK) | | | | | |
|--|------------------------|---|-------|----|----|
| | Fits top & bottom pins | 4 | TW957 | \$ | Ea |

| REAR REPLACEMENT BUSHES (QTY PER SHOCK) | | | | | | |
|---|---------------------|---|--------|----|----|--|
| | Fits top pin | 2 | TW957 | \$ | Ea | |
| | Fits bottom eyering | 1 | 415024 | \$ | Ea | |





FRONT FRONT SUSPENSION CHECK LIST You need to order the following items for the front end of your vehicle. Shock Absorber 2 Ea Torsion Bar Pr 1 Torsion Bar Strengthing Kit Κt

(IFS)

| CONTENT | DESCRIPTION | QTY | PART NO | RRP |
|---------|-----------------|-----|---------------|----------|
| F | FOAM CELL - SHO | | | |
| | Up to 25mm Lift | 2 | FC41103 | \$ Ea |
| | RALPH - | SH | IOCK ABSORBER | |
| | Up to 25mm Lift | 2 | TDR1103 | \$ Ea |

| TORSION BAR | | | | | | |
|--------------|--|---|---------------|----|----|--|
| | 32mm/1160mm - Petrol models | 1 | 4WTB-1600 | \$ | Pr | |
| _ | 32mm/1210mm - Diesel models | 1 | 4WTB-1610 | \$ | Pr | |
| p | Strengthening kit - Must be fitted when fitting new torsion bars | 1 | 4WTB-1610/BKT | \$ | Kt | |

Torsion bars must only be adjusted so that the rim to guard measurements are not more than the measurements listed here. Lifting the vehicle higher than the specified measurement will result in the failure of front end components, including shock failure.

For 16" Rim - 740mm | For 17" Rim - 753mm

| REAR | | | | | | | |
|---------------------------------------|--------------------------------|--------|----|--|--|--|--|
| REAR SUSPENSION | N CHECK LIST | | | | | | |
| You need to order the following items | s for the rear end of your vel | hicle. | | | | | |
| | Shock Absorber | 2 | Ea | | | | |
| | Coil Springs | 1 | Pr | | | | |
| !! | Panhard Rods (Optional) | 1 | Ea | | | | |
| ∥≾≾ | Coil Insert Airbags (Optional) | 1 | Kt | | | | |
| | | | | | | | |

| CONTENT | DESCRIPTION | QTY | PART NO | R | RP |
|---------|-----------------|-----|-----------------|----|----|
| | FOAM CELL - SHO | Ck | ABSORBER | | |
| | Up to 25mm Lift | 2 | FC41114 | \$ | Ea |
| | 40MM ADJUSTA | ABI | LE - SHOCK ABSO | RB | ER |
| o I | Up to 25mm Lift | 2 | BM401114 | \$ | Ea |
| | 45MM ADJUSTA | ABI | E - SHOCK ABSO | RB | ER |
| 8 | Up to 25mm Lift | 2 | BMX1114/2 | \$ | Ea |
| | RALPH - | SH | OCK ABSORBER | | |
| | Up to 25mm Lift | 2 | TDR1114 | \$ | Ea |

| COIL SPRINGS | | | | | |
|--------------|----------------------------------|---|-----------|----|----|
| | OE height 0-300kg load | 1 | TDC949HSL | \$ | Pr |
| | 25mm Lift 0-300kg load | 1 | TDC949L | \$ | Pr |
| •••• | 25mm Lift CONSTANT 300kg load | 1 | TDC949HL | \$ | Pr |

| | | PANHARD | R | ODS | |
|---|---|------------|---|----------|----------|
| 0 | - | Adjustable | 1 | TDPR-003 | \$ Ea |

| AIR ASSIST - COIL INSERT | | | | | | |
|--------------------------|--------------------------------------|---|----------|----|----|--|
| | Coil Insert bag - OEM Height | 1 | TDAA-021 | \$ | Kt | |
| | Coil Insert bag - Up to 25mm lift | 1 | TDAA-010 | \$ | Kt | |
| | Coil Insert bag - Up to 50mm lift | 1 | TDAA-011 | \$ | Kt | |

Note: Separate Air Assist components can be viewed on page 14.

| AIR ASSIS | ST - COIL INSERT | WI | RELESS AIR SYS | ГЕМ | |
|-----------|--|----|----------------|-----|----|
| | Wireless Air System Suits Coil Insert Airbags | 1 | TDAS-002 | \$ | Kt |



TOYOTA
LANDCRUISER
100 SERIES (IFS)
1998-2007
EST. LIFT FRONT: 25MM | REAR: 25MM



| | FRO | ТИС | | |
|---------|-------------|-----|---------|-----|
| CONTENT | DESCRIPTION | ΩTΥ | PART NO | RRP |

| REAR | | | | | | | |
|----------------------------|------------------------------------|-----|--------------|----|-----|--|--|
| CONTENT | DESCRIPTION | QTY | PART NO | | RRP | | |
| REAR INDIVIDUAL COMPONENTS | | | | | | | |
| | Trailing arm bush kit - Upper | 1 | TDUK-025 | \$ | Kt | | |
| | Trailing arm bush kit - Lower | 1 | TDUK-026 | \$ | Kt | | |
| | Urethane spring spacer -15mm | 1 | TDUK-1724/15 | \$ | Ea | | |
| | Urethane spring spacer -30mm | 1 | TDUK-1724/30 | \$ | Ea | | |

| FRONT REPLACEMENT BUSHES (QTY PER SHOCK) | | | | | | | |
|--|---|---|------------|----|----|--|--|
| | Fits bottom of top pin | 1 | 404454A | \$ | Ea | | |
| | Fits top of top pin | 1 | 404454B | \$ | Ea | | |
| Î | Fits bottom eyering - FC shock only | 1 | TW040-14 | \$ | Ea | | |
| | Fits bottom eyering - TDR shock only | 1 | ADJ300/40A | \$ | Ea | | |

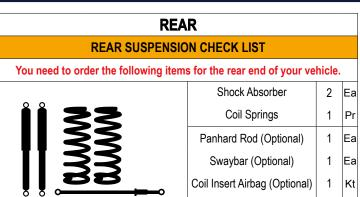
| REAR REPLACEMENT BUSHES (QTY PER SHOCK) | | | | | | | |
|---|------------------------|---|---------|----|----|--|--|
| | Fits bottom of top pin | 1 | 404454A | \$ | Ea | | |
| | Fits top of top pin | 1 | 404454B | \$ | Ea | | |
| 8 | Fits bottom eyering | 1 | 415024 | \$ | Ea | | |





FRONT FRONT SUSPENSION CHECK LIST You need to order the following items for the front end of your vehicle. 2 Ea Assembled struts OR 2 Struts Ea Coil Springs Pr 1 Strut Top (Optional) Ea Upper Control Arms (Optional) Pr 1

| CONTENT | DESCRIPTION | QTY | PART NO | RRP | | | | |
|---|--|-----|------------------------------|---------|--------|--|--|--|
| A | SSEMBLED STRU | TS | - FOAM CELL | | | | | |
| Assemble | Assembled struts are made up of: 1 x strut, 1 x coil 1 x strut top | | | | | | | |
| | OE Height Up to Steel bar | 2 | TOY-200/10 | \$ | Ea | | | |
| | OE Height With Steel bar & Winch | 2 | TOY-200/15 | \$ | Ea | | | |
| | 40mm Lift Up to Steel bar | 2 | TOY-200/04 | \$ | Ea | | | |
| | 40mm Lift With Steel bar & Winch | 2 | TOY-200/05 | \$ | Ea | | | |
| | ASSEMBLED ST | RU | TS - 40MM ADJUS | TAE | BLE | | | |
| | Assembled struts are ma | ade | up of: 1 x strut, 1 x coil 1 | L x str | ut top | | | |
| | OE Height Up to Steel bar | 2 | TOY-200/11 | \$ | Ea | | | |
| 444 | 40mm Lift Up to Steel bar | 2 | TOY-200/01 | \$ | Ea | | | |
| | 40mm Lift With Steel bar & Winch | 2 | TOY-200/02 | \$ | Ea | | | |
| • | ASSEMBLED ST | RU | TS - 45MM ADJUS | TAE | BLE | | | |
| | Assembled struts are ma | ade | up of: 1 x strut, 1 x coil 1 | L x str | ut top | | | |
| 8 | 25mm Lift Up to Steel bar | 2 | TOY-200/12 | \$ | Ea | | | |
| | 40mm Lift Up to Steel bar | 2 | TOY-200/07 | \$ | Ea | | | |
| | 40mm Lift With Steel bar & Winch | 2 | TOY-200/08 | \$ | Ea | | | |
| | ASSEMBLED STRUTS - RALPH | | | | | | | |
| | Assembled struts are ma | ade | up of: 1 x strut, 1 x coil 1 | L x str | ut top | | | |
| | 25mm Lift Up to Steel bar | 2 | TOY-200/18 | \$ | Ea | | | |
| | 40mm Lift Up to Steel bar | 2 | TOY-200/16 | \$ | Ea | | | |
| | 40mm Lift With Steel bar & Winch | 2 | TOY-200/17 | \$ | Ea | | | |
| | STRUT - FO | ΑM | CELL | | | | | |
| | Up to 40mm Lift | 2 | FC404900 | \$ | Ea | | | |
| 7 | STRUT - | 40I | MM ADJUSTABLE | | | | | |
| | Up to 40mm Lift | 2 | BM404900 | \$ | Ea | | | |
| • | STRUT - | 451 | MM ADJUSTABLE | | | | | |
| † | Up to 40mm Lift | 2 | BMX454900 | \$ | Ea | | | |
| P | ST | RL | JT - RALPH | | | | | |
| | Up to 40mm Lift | 2 | TDR4900 | \$ | Ea | | | |
| 45mm Adjustable & Ralph Strut does not suit factory coils | | | | | | | | |



| CONTENT | DESCRIPTION | QTY | PART NO | RRP |
|---------|-----------------|-----|----------------|-------|
| F | OAM CELL - SHO | CK | ABSORBER | |
| | Up to 20mm Lift | 2 | FC41114 | \$ Ea |
| | 40MM ADJUSTA | ABL | E - SHOCK ABSO | RBER |
| Å | Up to 20mm Lift | 2 | BM401114 | \$ Ea |
| | 45MM ADJUSTA | ABL | E - SHOCK ABSO | RBER |
| ŏ | Up to 20mm Lift | 2 | BMX1114/2 | \$ Ea |
| | RALPH - | SH | OCK ABSORBER | |
| | Up to 20mm Lift | 2 | TDR1114 | \$ Ea |



GX, GXL, VX 200 SERIES 11/2007 - 2021 LIFT FRONT: 40MM | REAR: 20MM



| FRONT | | | | | | | |
|---------|---|-----|-----------|----|-----|--|--|
| CONTENT | DESCRIPTION | ΩT≺ | PART NO | | RRP | | |
| | COIL SPF | RIN | IGS | | | | |
| | OE Height Up to Steel Bar | 1 | TDC930SL | \$ | Pr | | |
| | OE Height with Steel bar & Winch | 1 | TDC930HSL | \$ | Pr | | |
| | 40mm Lift Up to Steel Bar | 1 | TDC930L | \$ | Pr | | |
| | 40mm Lift with Steel bar & Winch | 1 | TDC930HL | \$ | Pr | | |
| | 25mm Lift Up to Steel bar - BMX & RALPH | 1 | TDC932SL | \$ | Pr | | |
| | 40mm Lift Up to Steel bar - BMX & RALPH | 1 | TDC932L | \$ | Pr | | |
| | 40mm Lift with Steel bar - BMX & RALPH | 1 | TDC932HL | \$ | Pr | | |

| REAR | | | | | | | | |
|--------------|----------------------------------|-----|-----------|-----|----|--|--|--|
| CONTENT | DESCRIPTION | ΩTΥ | PART NO | RRP | | | | |
| COIL SPRINGS | | | | | | | | |
| | OE Height 0-300kg load | 1 | TDC931SL | \$ | Pr | | | |
| MIAAAA | 20mm Lift 0-300kg load | 1 | TDC931L | \$ | Pr | | | |
| | 20mm Lift CONSTANT 300kg load | 1 | TDC931HL | \$ | Pr | | | |
| | 20mm Lift CONSTANT 500kg load | 1 | TDC931VHL | \$ | Pr | | | |

| UPPER CONTROL ARMS | | | | | | | |
|--------------------|--------------------|---|----------|----|----|--|--|
| UU | Upper Control Arms | 1 | TDCA-004 | \$ | Pr | | |

Fitment of Tough Dog Upper Control arms to vehicles that have lifts fitted greater than 50mm may suffer from premature ball joint failure due to droop lengths. The use of strut spacers may also affect the performance and longevity of the UCA ball joint due to the limitations of the spherical bearing housing being breached or bound at full suspension droop. There will be no warranty either expressed or implied if the vehicle is used out of legal driving conditions that will include, but is not limited to, jumping of the vehicle.

| AIR ASSIST - COIL INSERT | | | | | | | |
|---|------------------------------------|---|----------|----|----|--|--|
| | Coil insert bag kit OE Height | 1 | TDAA-021 | \$ | Kt | | |
| | Coil insert bag kit - 25mm lift | 1 | TDAA-010 | \$ | Kt | | |
| | Coil insert bag kit - 50mm lift | 1 | TDAA-011 | \$ | Kt | | |
| Note: Senarate Air Assist components can be viewed on page 14 | | | | | | | |

| UPP | ER CONTROL ARMS - REP | LA | ACEMENT COMPO | NEN | ΓS |
|-----|--|----|---------------|-----|----|
| | Bush Kit to fit one UCA - for TDCA-004 | 1 | TDSK-005 | \$ | Kt |
| | Ball joint kit to fit one UCA - for TDCA-004 | 1 | TDSK-006 | \$ | Kt |

| SWAY BAR | | | | | | | |
|----------|-----------------|---|----------|----|----|--|--|
| _ | Sway Bar (38mm) | 1 | TDSB-005 | \$ | Ea | | |

| FRONT INDIVIDUAL COMPONENTS | | | | | | | |
|-----------------------------|-----------|---|----------|----|----|--|--|
| ·E · O | Strut Ton | 2 | TOV-1020 | \$ | Fa | | |

| AIR ASSIS | ST - COIL INSERT | WI | RELESS AIR SYS | ГЕМ | |
|-----------|--|----|----------------|-----|----|
| | Wireless Air System Suits Coil Insert Airbags | 1 | TDAS-002 | \$ | Kt |

| PANHARD ROD | | | | | |
|-------------|---------------------------------------|---|----------|----|----|
| · | Adjustable | 1 | TDPR-200 | \$ | Ea |
| T | Rear Panhard rod replacement bush kit | 1 | TDUK-032 | \$ | Kt |

| FRONT INDIVIDUAL COMPONENTS | | | | | | |
|-----------------------------|-----------|---|----------|----|----|--|
| 1 0 | Strut Top | 2 | TOY-1020 | \$ | Ea | |

| REAR INDIVIDUAL COMPONENTS | | | | | | |
|---|--|---|----------|----|----|--|
| $\left\{ - \left(- \frac{1}{2} \right) \right\}$ | 33mm H/D Sway bar kit - non KDSS only | 1 | TDSB-006 | \$ | Ea | |
| 0 | Rear coil spacer - KDSS models | 1 | TDUK-087 | \$ | Kt | |

Note: Due to the nature of the KDSS, models fitted with KDSS may experience a 10-15mm lean resulting in the right hand side of the vehicle being lower.

Part number TDUK-087 can be fitted to the top of the right rear coil which will assist with this issue.

| FRONT RE | EPLACEMENT BU | SH | ES (QTY PER SHO | OCK) | |
|----------|----------------------|----|-----------------|------|----|
| Ì | Front bottom eyering | 1 | 4WAY-001 | \$ | Ea |

| REAR REPLACEMENT BUSHES (QTY PER SHOCK) | | | | | | | |
|---|---------------------|---|---------|----|----|--|--|
| | Rear top of pin | 1 | 404454B | \$ | Ea | | |
| | Rear bottom of pin | 1 | 404454A | \$ | Ea | | |
| | Rear bottom eyering | 1 | 415024 | \$ | Ea | | |

FOR GVM UPGRADES, SEE PAGE 278

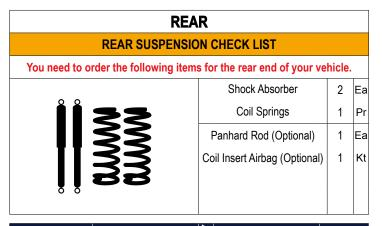


TOYOTA
LANDCRUISER
200 SERIES SAHARA
11/2007 - 2021
EST. LIFT FRONT: 40MM | REAR: 20MM



FRONT FRONT SUSPENSION CHECK LIST You need to order the following items for the front end of your vehicle. 2 Ea Assembled struts OR Ea Struts 2 Coil Springs 1 Pr Strut Top (Optional) Ea Upper Control Arms (Optional) Pr 1

| CONTENT | DESCRIPTION | QTY | PART NO | RRP | | | | |
|-----------|--|-----|------------------------------|--------------|--|--|--|--|
| A | SSEMBLED STRU | TS | - FOAM CELL | | | | | |
| Assemble | Assembled struts are made up of: 1 x strut, 1 x coil 1 x strut top | | | | | | | |
| | Up to 40mm Lift - Sahara All applications | 2 | TOY-200/05 | \$ Ea | | | | |
| | ASSEMBLED ST | RU | TS - 40MM ADJUS | STABLE | | | | |
| | Assembled struts are m | ade | up of: 1 x strut, 1 x coil 1 | Lx strut top | | | | |
| | Up to 40mm Lift - Sahara All applications | 2 | TOY-200/02 | \$ Ea | | | | |
| \$ | ASSEMBLED ST | RU | TS - 45MM ADJUS | STABLE | | | | |
| * | Assembled struts are m | ade | up of: 1 x strut, 1 x coil 1 | Lx strut top | | | | |
| 8 | Up to 40mm Lift - Sahara All applications | 2 | TOY-200/08 | \$ Ea | | | | |
| | ASSEMBLED STRUTS - RALPH | | | | | | | |
| | Assembled struts are m | ade | up of: 1 x strut, 1 x coil 1 | x strut top | | | | |
| | Up to 40mm Lift - Sahara All applications | 2 | TOY-200/17 | \$ Ea | | | | |
| | STRUT - FO | ΑN | CELL | | | | | |
| | Up to 40mm Lift - Strut only/ No coil/ No strut top | 2 | FC404900 | \$ Ea | | | | |
| | STRUT - | 40I | MM ADJUSTABLE | | | | | |
| Ī | Up to 40mm Lift - Strut only/ No coil/ No strut top | 2 | BM404900 | \$ Ea | | | | |
| | STRUT - | 45I | MM ADJUSTABLE | | | | | |
| | Up to 40mm Lift - Strut only/ No coil/ No strut top | 2 | BMX454900 | \$ Ea | | | | |
| | ST | RL | JT - RALPH | | | | | |
| | Up to 40mm Lift - Strut only/ No coil/ No strut top | 2 | TDR4900 | \$ Ea | | | | |



| CONTENT | DESCRIPTION | ΩT | PART NO | RRP | | | | | |
|---------|----------------------------|-----|----------------|------|----|--|--|--|--|
| F | FOAM CELL - SHOCK ABSORBER | | | | | | | | |
| | Up to 20mm Lift | 2 | FC41114 | \$ E | Ξa | | | | |
| | 40MM ADJUSTA | \ΒL | E - SHOCK ABSO | RBER | | | | | |
| Î | Up to 20mm Lift | 2 | BM401114 | \$ E | Ξa | | | | |
| | 45MM ADJUSTA | BL | E - SHOCK ABSO | RBER | | | | | |
| 8 | Up to 20mm Lift | 2 | BMX1114/2 | \$ E | Ξa | | | | |
| | RALPH - | SH | OCK ABSORBER | | | | | | |
| | Up to 20mm Lift | 2 | TDR1114 | \$ E | Ξа | | | | |



TOYOTA
LANDCRUISER
200 SERIES SAHARA
11/2007 - 2021
EST. LIFT FRONT: 40MM | REAR: 20MM



| FRONT | | | | | | | |
|---------------|---|-----|----------|----|-----|--|--|
| CONTENT | DESCRIPTION | QTY | PART NO | | RRP | | |
| | COIL SPF | RIN | IGS | | | | |
| | OE Height with Steel Bar & Winch with FC or BM shocks | 1 | TDC930L | \$ | Pr | | |
| | OE Height - Up to Steel Bar with BMX or RALPH shocks | 1 | TDC932L | \$ | Pr | | |
| WVVV V | 40mm lift - Up to Bar & Winch with FC or BM shocks | 1 | TDC930HL | \$ | Pr | | |
| | 40mm lift - Up to Bar & Winch with BMX or RALPH shocks | 1 | TDC932HL | \$ | Pr | | |

| REAR | | | | | | | |
|---------|----------------------------------|-----|-----------|----|-----|--|--|
| CONTENT | DESCRIPTION | QTY | PART NO | | RRP | | |
| | COIL SPF | RIN | IGS | | | | |
| | OE Height 0-300kg load | 1 | TDC931SL | \$ | Pr | | |
| amm | 20mm Lift 0-300kg load | 1 | TDC931L | \$ | Pr | | |
| WVVV | 20mm Lift CONSTANT 300kg load | 1 | TDC931HL | \$ | Pr | | |
| | 20mm Lift CONSTANT 500kg load | 1 | TDC931VHL | \$ | Pr | | |

| | UPPER CONT | RO | LARMS | |
|----|--------------------|----|----------|----------|
| UU | Upper Control Arms | 1 | TDCA-004 | \$ Pr |

Fitment of Tough Dog Upper Control arms to vehicles that have lifts fitted greater than 50mm may suffer from premature ball joint failure due to droop lengths. The use of strut spacers may also affect the performance and longevity of the UCA ball joint due to the limitations of the spherical bearing housing being breached or bound at full suspension droop. There will be no warranty either expressed or implied if the vehicle is used out of legal driving conditions that will include, but is not limited to, jumping of the vehicle.

| AIR ASSIST - C | | L INSERT | |
|------------------------------------|---|----------|----------|
| Coil insert bag kit OE Height | 1 | TDAA-021 | \$ Kt |
| Coil insert bag kit - 25mm lift | 1 | TDAA-010 | \$ Kt |
| Coil insert bag kit - 50mm lift | 1 | TDAA-011 | \$ Kt |
| | | | |

Note: Separate Air Assist components can be viewed on page 14.

| UPPER CONTROL ARMS - REPLACEMENT COMPONENTS | | | | |
|---|---------------------------------|----------|------|--|
| Bush Kit - for T | to fit one UCA 1 | TDSK-005 | \$ K | |
| Ball join UCA - fo | t kit to fit one or TDCA-004 | TDSK-006 | \$ K | |

| AIR ASSIST - COIL INSERT WIRELESS AIR SYSTEM | | | | | |
|--|--|---|----------|----|----|
| | Wireless Air System Suits Coil Insert Airbags | 1 | TDAS-002 | \$ | Kt |

| PANHARD ROD | | | | | |
|-------------|--|---|----------|----|----|
| · · · | Adjustable | 1 | TDPR-200 | \$ | Ea |
| | Rear Panhard rod replacement bush kit | 1 | TDUK-032 | \$ | Kt |

| FRONT INDIVIDUAL COMPONENTS | | | | | |
|-----------------------------|-----------|---|----------|----|----|
| 4. 0 | Strut Top | 2 | TOY-1020 | \$ | Ea |

| REAR INDIVIDUAL COMPONENTS | | | | | |
|----------------------------|-----------------------------------|---|----------|----|----|
| 0 | Rear coil spacer - KDSS models | 1 | TDUK-087 | \$ | Kt |

Note: Due to the nature of the KDSS, models fitted with kdss may experience a 10-15mm lean resulting in the right hand side of the vehicle being lower. Part number TDUK-087 can be fitted to the top of the right rear coil which will assist with this issue.

| FRONT R | EPLACEMENT BU | SH | ES (QTY PER SHO | CK) | |
|---------|----------------------|----|-----------------|-----|----|
| | Front bottom eyering | 1 | 4WAY-001 | \$ | Ea |

| REAR REPLACEMENT BUSHES (QTY PER SHOCK) | | | | | |
|---|---------------------|---|---------|----|----|
| | Rear top of pin | 1 | 404454B | \$ | Ea |
| | Rear bottom of pin | 1 | 404454A | \$ | Ea |
| | Rear bottom eyering | 1 | 415024 | \$ | Ea |

FOR GVM UPGRADES, SEE PAGE 279

GVM UPGRADE



TOYOTA LANDCRUISER 200 SERIES

GX SERIES 2011 - 08/2014 & 08/2014 - 2021

3350_{KG*}

3850_{KG*}



WHAT YOU GET:

- EXTRA PAYLOAD UP TO 500KG
- UPGRADED SUSPENSION
- IMPROVED HANDLING & LOAD CARRYING

| VEHICLE SPECIFICATIONS | | | | |
|--|--------------------|-----------|--|--|
| DESCRIPTION | ORIGINAL EQUIPMENT | TOUGH DOG | | |
| FRONT AXLE RATING | 1700KG* | 1700KG* | | |
| REAR AXLE RATING | 1950KG | 2200KG | | |
| GROSS VEHICLE MASS (GVM) | 3350KG | 3850KG** | | |
| TOWING CAPACITY (BRAKED) | 3500KG | 3500KG | | |
| GROSS COMBINED MASS (GCM) | 6850KG | 6850KG | | |
| Payload increase is based on model variant. *From 08/2014, **Pre 08/2014 GVM = 3830KG | | | | |



LOGIN INTO THE DEALER PORTAL TO START YOUR GVM ORDER!

GVM UPGRADE



TOYOTA LANDCRUISER 200 SERIES

GXL / VX / SAHARA SERIES 2007 - 08/2014 & 08/2014 - 2021

3350_{KG*}

3850_{KG*}



WHAT YOU GET:

- EXTRA PAYLOAD UP TO **500KG**
- UPGRADED SUSPENSION
- IMPROVED HANDLING & LOAD CARRYING

| VEHICLE SPECIFICATIONS | | | | | |
|-------------------------------------|--|-----------|--|--|--|
| DESCRIPTION | ORIGINAL EQUIPMENT | TOUGH DOG | | | |
| FRONT AXLE RATING | 1700KG* | 1700KG* | | | |
| REAR AXLE RATING | 1950KG | 2200KG | | | |
| GROSS VEHICLE MASS (GVM) | 3350KG | 3850KG** | | | |
| TOWING CAPACITY (BRAKED) | 3500KG | 3500KG | | | |
| GROSS COMBINED MASS (GCM) | 6850KG | 6850KG | | | |
| • Payload increa • *From 08/2014 | ase is based on model variant. , **Pre 08/2014 GVM = 3830KG | | | | |



LOGIN INTO THE DEALER PORTAL TO START YOUR GVM ORDER!



LANDCRUISER 300 SERIES 03/2021 ON

VX, GXL, GX, SAHARA, SAHARA ZX



EST. LIFT FRONT: 50MM | REAR: 35MM

FRONT FRONT SUSPENSION CHECK LIST You need to order the following items for the front end of your vehicle. Assembled struts 2 Ea OR Struts 2 Ea Coil Springs 1 Pr Strut Top (Optional) 2 Ea Upper Control Arms (Optional) 1 Pr

| | | Up | per Control Arms (Option | aı) | 1 Pr | | |
|----------|---|------|------------------------------|--------|---------|--|--|
| CONTENT | DESCRIPTION | QTY | PART NO | | RRP | | |
| A | SSEMBLED STRU | TS | - FOAM CELL | | | | |
| Assembl | ed struts are made up of | :1x | strut, 1 x coil 1 x strut to | р | | | |
| | OE Height Up to Steel Bar & Winch | 2 | TOY-010 | \$ | Ea | | |
| | 50mm Lift No Accessories | 2 | TOY-003 | \$ | Ea | | |
| | 50mm Lift Up to Steel Bar & Winch | 2 | TOY-004 | \$ | Ea | | |
| | ASSEMBLED ST | RU | TS - 40MM ADJU | STA | BLE | | |
| | Assembled struts are m | nade | up of: 1 x strut, 1 x coil : | L x st | rut top | | |
| * | OE Height Up to Steel Bar & Winch | 2 | TOY-009 | \$ | Ea | | |
| 1 | 50mm Lift No Accessories | 2 | TOY-001 | \$ | Ea | | |
| # | 50mm Lift Up to Steel Bar & Winch | 2 | TOY-002 | \$ | Ea | | |
| 8 | ASSEMBLED ST | RU | TS - 45MM ADJU | STA | BLE | | |
| | 50mm Lift No Accessories | 2 | TOY-005 | \$ | Ea | | |
| | 50mm Lift Up to Steel Bar & Winch | 2 | TOY-006 | \$ | Ea | | |
| | ASSEMBLED STRUTS - RALPH | | | | | | |
| | 50mm Lift No Accessories | 2 | TOY-007 | \$ | Ea | | |
| | 50mm Lift Up to Steel Bar & Winch | 2 | TOY-008 | \$ | Ea | | |
| | STRUT - FO | ΑM | I CELL | | | | |
| | Up to 50mm Lift - Strut Only/ No Coil/ No Strut top | 2 | FC404932 | \$ | Ea | | |
| | STRUT - | 401 | MM ADJUSTABLE | | | | |
| Ī | Up to 50mm Lift - Strut Only/ No Coil/ No Strut top | 2 | BM404932 | \$ | Ea | | |
| • | STRUT - | 45 | MM ADJUSTABLE | | | | |
| † | Up to 50mm Lift - Strut Only/ No Coil/ No Strut top | 2 | BMX454932 | \$ | Ea | | |
| O | | RL | JT - RALPH | | | | |
| | Up to 50mm Lift - Strut Only/ No Coil/ No Strut top | 2 | TDR4932 | \$ | Ea | | |
| 45mm | Adjustable & Ralph Stru | t do | es not suit factory coils | | | | |

| REAR | | | | | | |
|---|-------------------------------|---|----|--|--|--|
| REAR SUSPENSION | REAR SUSPENSION CHECK LIST | | | | | |
| You need to order the following items for the rear end of your vehicle. | | | | | | |
| <u> </u> | Shock Absorber | 2 | Ea | | | |
| 1155 | Coil Springs | 1 | Pr | | | |
| | Sway bar bracket | 1 | Kt | | | |
| 11334 | Panhard Rod (Optional) | 1 | Ea | | | |
| 1155 | Coil Insert Airbag (Optional) | 1 | Kt | | | |
| 88 — | | | | | | |

| CONTENT | DESCRIPTION | QΤΥ | PART NO | RRP | |
|---------|---|-----|----------------|------|----|
| F | FOAM CELL - SHO | CK | ABSORBER | | |
| | Up to 35mm Lift | 2 | FC43041 | \$ | Ea |
| | 35mm Lift - For use with 500kg springs Only | 2 | FC43043 | \$ | Ea |
| | 40MM ADJUSTA | \ΒL | E - SHOCK ABSO | RBER | |
| | Up to 35mm Lift | 2 | BM403041 | \$ | Ea |
| | 45MM ADJUSTA | BL | E - SHOCK ABSO | RBER | |
| | Up to 35mm Lift | 2 | BMX3041 | \$ | Ea |
| | RALPH - | SH | OCK ABSORBER | | |
| | Up to 35mm Lift | 2 | TDR3041 | \$ | Ea |

PRODUCT COMPATIBILITY

The OEM Adaptive Variable Suspension system fitted to Sahara ZX models will be lost when the front and rear shocks have been replaced with Tough Dog Suspension.



LANDCRUISER 300 SERIES 03/2021 ON

VX, GXL, GX, SAHARA, SAHARA ZX



EST. LIFT FRONT: 50MM | REAR: 35MM

| FRONT | | | | | | | | | | | |
|---------|---|----|---------|----|-----|--|--|--|--|--|--|
| CONTENT | DESCRIPTION | ۵T | PART NO | | RRP | | | | | | |
| | COIL SPRINGS | | | | | | | | | | |
| | OE Height with FC or BM shocks inc Bar/Winch | 1 | TDC1077 | \$ | Pr | | | | | | |
| | 50mm Lift with FC or BM shocks No Accessories | 1 | TDC1055 | \$ | Pr | | | | | | |
| | 50mm Lift with FC or BM shocks Bar or Bar & Winch | 1 | TDC1056 | \$ | Pr | | | | | | |
| | 50mm Lift No Accessories Fit BMX & Ralph Struts only | 1 | TDC1057 | \$ | Pr | | | | | | |
| | 50mm Lift Bar or Bar & Winch Fit BMX & Ralph Struts only | 1 | TDC1058 | \$ | Pr | | | | | | |

| REAR | | | | | | | | | | | |
|---------|----------------------------------|-----|---------|-----|----|--|--|--|--|--|--|
| CONTENT | DESCRIPTION | QTY | PART NO | RRP | | | | | | | |
| | COIL SPRINGS | | | | | | | | | | |
| | OE Height 0-300kg load | 1 | TDC1078 | \$ | Pr | | | | | | |
| | 35mm Lift 0-300kg load | 1 | TDC1059 | \$ | Pr | | | | | | |
| WVVVV | 35mm Lift CONSTANT 300kg load | 1 | TDC1060 | \$ | Pr | | | | | | |
| | 35mm Lift CONSTANT 500kg load | 1 | TDC1061 | \$ | Pr | | | | | | |

| UPPER CONTROL ARMS | | | | | | |
|--------------------|--------------------|---|----------|----|----|--|
| UU | Upper Control Arms | 1 | TDCA-011 | \$ | Pr | |

Fitment of Tough Dog Upper Control arms to vehicles that have lifts fitted greater than 50mm may suffer from premature ball joint failure due to droop lengths. The use of strut spacers may also affect the performance and longevity of the UCA ball joint due to the limitations of the spherical bearing housing being breached or bound at full suspension droop. There will be no warranty either expressed or implied if the vehicle is used out of legal driving conditions that will include, but is not limited to, jumping of the vehicle.

| AIR ASSIST - COIL INSERT | | | | | | | | |
|--|--------------------------------------|---|----------|----|----|--|--|--|
| | Coil insert bag - OEM Height | 1 | TDAA-030 | \$ | Kt | | | |
| | Coil insert bag - Up to 35mm lift | 1 | TDAA-031 | \$ | Kt | | | |
| Note: Separate Air Assist components can be viewed on page 14. | | | | | | | | |

| UPPER CONTROL ARMS - REPLACEMENT COMPONENTS | | | | | | | | |
|--|---|----------|----|----|--|--|--|--|
| Bush Kit to fit one UCA - for TDCA-011 | 1 | TDSK-015 | \$ | Ea | | | | |
| Ball joint kit to fit one UCA - for TDCA-011 | 1 | TDSK-016 | \$ | Ea | | | | |

| | SWAY | ВА | R | |
|-----------|-----------------|----|----------|----------|
| $\bigg\}$ | Sway Bar (42mm) | 1 | TDSB-017 | \$ Ea |

| AIR ASSIST - COIL INSERT WIRELESS AIR SYSTEM | | | | | | | | |
|--|--|---|----------|----|----|--|--|--|
| | Wireless Air System Suits Coil Insert Airbags | 1 | TDAS-002 | \$ | Kt | | | |

| SWAY | BA | R | |
|---------------------|----|----------|----------|
| Sway Bar (26mm) | 1 | TDSB-018 | \$ Ea |

| | | PANHARI |) F | ROD | |
|---|---------------|--|-----|----------|----------|
| • | - | Adjustable Panhard Rod | 1 | TDPR-027 | \$ Ea |
| 1 | | Rear Panhard rod replacement bush kit | 1 | TDUK-032 | \$ Kt |

| F | RONT INDIVIDUA | L C | OMPONENTS | |
|------------|----------------|-----|-----------|----------|
| 1 0 | Strut Top | 2 | TOY-4932 | \$ Ea |

| ı | REAR INDIVIDUAL | C | OMPONENTS | | |
|-------------------------------------|--------------------------|---|-----------|----|----|
| 4 | Rear Sway Bar bracket | 1 | TDSP-028 | \$ | Kt |
| Note: Must be fitted with every Kit | | | | | |

| FRONT REPLACEMENT BUSHES (QTY PER SHOCK) | | | | | |
|--|----------------------|---|----------|----|----|
| | Replacement bush kit | 1 | TDUK-057 | \$ | Ea |

| REAR REPLACEMENT BUSHES (QTY PER SHOCK) | | | | | |
|---|----------------------|---|----------|----|----|
| | Replacement bush kit | 1 | TDUK-058 | \$ | Ea |

FOR GVM UPGRADES, SEE PAGE 284





FRONT FRONT SUSPENSION CHECK LIST You need to order the following items for the front end of your vehicle. Assembled struts 2 Ea OR Struts 2 Ea Coil Springs 1 Pr Strut Top (Optional) 2 Ea Upper Control Arms (Optional) 1 Pr

| CONTENT | DESCRIPTION | QTY | PART NO | RRP | | | | |
|--|---|-------------|----------------------------|---------|---------|--|--|--|
| A | SSEMBLED STRU | TS | - FOAM CELL | | | | | |
| Assembled struts are made up of: 1 x strut, 1 x coil 1 x strut top | | | | | | | | |
| | OE Height Up to Steel Bar & Winch | 2 | TOY-010 | \$ | Ea | | | |
| | 50mm Lift No Accessories | 2 | TOY-003 | \$ | Ea | | | |
| | 50mm Lift Up to Steel Bar & Winch | 2 | TOY-004 | \$ | Ea | | | |
| | ASSEMBLED ST | RU | TS - 40MM ADJU | STA | BLE | | | |
| | Assembled struts are m | ade | up of: 1 x strut, 1 x coil | 1 x stı | rut top | | | |
| * | OE Height Up to Steel Bar & Winch | 2 | TOY-009 | \$ | Ea | | | |
| | 50mm Lift No Accessories | 2 | TOY-001 | \$ | Ea | | | |
| ₹ | 50mm Lift Up to Steel Bar & Winch | 2 | TOY-002 | \$ | Ea | | | |
| 8 | ASSEMBLED ST | RU | TS - 45MM ADJU | STA | BLE | | | |
| | 50mm Lift No Accessories | 2 | TOY-005 | \$ | Ea | | | |
| | 50mm Lift Up to Steel Bar & Winch | 2 | TOY-006 | \$ | Ea | | | |
| | ASSEMBLED STRUTS - RALPH | | | | | | | |
| | 50mm Lift No Accessories | 2 | TOY-007 | \$ | Ea | | | |
| | 50mm Lift Up to Steel Bar & Winch | 2 | TOY-008 | \$ | Ea | | | |
| | STRUT - FO | ΑM | CELL | | | | | |
| | Up to 50mm Lift - Strut Only/ No Coil/ No Strut top | 2 | FC404932 | \$ | Ea | | | |
| | STRUT - | 40ľ | MM ADJUSTABLE | | | | | |
| Ī | Up to 50mm Lift - Strut Only/ No Coil/ No Strut top | 2 | BM404932 | \$ | Ea | | | |
| • | STRUT - | 45 <u>l</u> | MM ADJUSTABLE | | | | | |
| • | Up to 50mm Lift - Strut Only/ No Coil/ No Strut top | 2 | BMX454932 | \$ | Ea | | | |
| Ŏ | | RU | IT - RALPH | | | | | |
| | Up to 50mm Lift - Strut Only/ No Coil/ No Strut top | 2 | TDR4932 | \$ | Ea | | | |
| 45mm | Adjustable & Ralph Stru | t do | es not suit factory coils | ; | | | | |

| REAR | | | | | | | | |
|---|-------------------------------|---|----|--|--|--|--|--|
| REAR SUSPENSION CHECK LIST | | | | | | | | |
| You need to order the following items for the rear end of your vehicle. | | | | | | | | |
| 88 — — | Shock Absorber | 2 | Ea | | | | | |
| | Coil Springs | 1 | Pr | | | | | |
| | Panhard Rod (Optional) | 1 | Ea | | | | | |
| 1133 | Coil Insert Airbag (Optional) | 1 | Kt | | | | | |
| 1133 | | | | | | | | |
| 0 0 | | | | | | | | |

| CONTENT | DESCRIPTION | QTY | PART NO | RRF |) |
|---------|---|-----|----------------|------|----|
| F | OAM CELL - SHO | CK | ABSORBER | | |
| | Up to 35mm Lift | 2 | FC43041 | \$ | Ea |
| | 35mm Lift - For use with 500kg springs Only | 2 | FC43043 | \$ | Ea |
| | 40MM ADJUSTA | BL | E - SHOCK ABSO | RBEF | 3 |
| | Up to 35mm Lift | 2 | BM403041 | \$ | Ea |
| | 45MM ADJUSTA | BL | E - SHOCK ABSO | RBEF | 3 |
| | Up to 35mm Lift | 2 | BMX3041 | \$ | Ea |
| | RALPH - | SH | OCK ABSORBER | | |
| | Up to 35mm Lift | 2 | TDR3041 | \$ | Ea |

PRODUCT COMPATIBILITY

The OEM Adaptive Variable Suspension system fitted to GR Sport models will be lost when the front and rear shocks have been replaced with Tough Dog Suspension.



| FRONT | | | | | | |
|---------|---|----|---------|------|----|--|
| CONTENT | DESCRIPTION | ۵T | PART NO | RRP | | |
| | COIL SPRINGS | | | | | |
| | OE Height with FC or BM shocks inc Bar/Winch | 1 | TDC1077 | \$ F | ⊃r | |
| | 50mm Lift with FC or BM shocks No Accessories | 1 | TDC1055 | \$ F | ⊃r | |
| | 50mm Lift with FC or BM shocks Bar or Bar & Winch | 1 | TDC1056 | \$ F | ⊃r | |
| | 50mm Lift No Accessories Fit BMX & Ralph Struts only | 1 | TDC1057 | \$ F | ⊃r | |
| | 50mm Lift Bar or Bar & Winch Fit BMX & Ralph Struts only | 1 | TDC1058 | \$ F | ⊃r | |

| REAR | | | | | | | |
|---------|----------------------------------|-----|---------|----|-----|--|--|
| CONTENT | DESCRIPTION | QΤΥ | PART NO | | RRP | | |
| | COIL SPRINGS | | | | | | |
| | OE Height 0-300kg load | 1 | TDC1078 | \$ | Pr | | |
| | 35mm Lift 0-300kg load | 1 | TDC1059 | \$ | Pr | | |
| | 35mm Lift CONSTANT 300kg load | 1 | TDC1060 | \$ | Pr | | |
| | 35mm Lift CONSTANT 500kg load | 1 | TDC1061 | \$ | Pr | | |

| UPPER CONTROL ARMS | | | | | | | |
|--------------------|--------------------|---|----------|----|----|--|--|
| UU | Upper Control Arms | 1 | TDCA-011 | \$ | Pr | | |

Fitment of Tough Dog Upper Control arms to vehicles that have lifts fitted greater than 50mm may suffer from premature ball joint failure due to droop lengths. The use of strut spacers may also affect the performance and longevity of the UCA ball joint due to the limitations of the spherical bearing housing being breached or bound at full suspension droop. There will be no warranty either expressed or implied if the vehicle is used out of legal driving conditions that will include, but is not limited to, jumping of the vehicle.

| AIR ASSIST - COIL INSERT | | | | | | |
|---|--------------------------------------|---|----------|----|----|--|
| | Coil insert bag - OEM Height | 1 | TDAA-030 | \$ | Kt | |
| | Coil insert bag - Up to 35mm lift | 1 | TDAA-031 | \$ | Kt | |
| Note: Separate Air Assist components can be viewed on page 14. | | | | | | |

| UPPER CONTROL ARMS - REPLACEMENT COMPONENTS | | | | | |
|--|---|----------|----|----|--|
| Bush Kit to fit one UCA - for TDCA-011 | 1 | TDSK-015 | \$ | Ea | |
| Ball joint kit to fit one UCA - for TDCA-011 | 1 | TDSK-016 | \$ | Ea | |

| AIR ASSIST - COIL INSERT WIRELESS AIR SYSTEM | | | | | | |
|--|--|---|----------|----|----|--|
| | Wireless Air System Suits Coil Insert Airbags | 1 | TDAS-002 | \$ | Kt | |

| PANHARD ROD | | | | | |
|-------------|---------------------------|---|----------|----|----|
| · | Adjustable Panhard Rod | 1 | TDPR-027 | \$ | Ea |
| | Rear Panhard rod | 1 | TDUK-032 | \$ | Kt |

| FRONT INDIVIDUAL COMPONENTS | | | | | | |
|-----------------------------|-----------|---|----------|----|----|--|
| Tro | Strut Top | 2 | TOY-4932 | \$ | Ea | |

| FRONT REPLACEMENT BUSHES (QTY PER SHOCK) | | | | | |
|--|----------------------|---|----------|----|----|
| | Replacement bush kit | 1 | TDUK-057 | \$ | Ea |

| REAR REPLACEMENT BUSHES (QTY PER SHOCK) | | | | | | |
|---|----------------------|---|----------|----|----|--|
| | Replacement bush kit | 1 | TDUK-058 | \$ | Ea | |

FOR GVM UPGRADES, SEE PAGE 284

GVM UPGRADE



TOYOTA LANDCRUISER 300 SERIES

GX / GXL / VX / SAHARA / SAHARA ZX / GR SPORT - 07/21 ON

3280_{KG*}

4139_{KG*}



WHAT YOU GET:

- EXTRA PAYLOAD UP TO 859**KG**
- UPGRADED SUSPENSION
- IMPROVED HANDLING & LOAD CARRYING

| VEHICLE SPECIFICATIONS | | | | | | | |
|---|--------------------|-----------|--|--|--|--|--|
| DESCRIPTION | ORIGINAL EQUIPMENT | TOUGH DOG | | | | | |
| FRONT AXLE RATING | 1630KG | 1900KG | | | | | |
| REAR AXLE RATING | 1930KG | 2239KG | | | | | |
| GROSS VEHICLE MASS (GVM) | 3280KG | 4139KG | | | | | |
| TOWING CAPACITY (BRAKED) | 3500KG | 3500KG | | | | | |
| GROSS COMBINED MASS (GCM) | 6750KG | 6750KG | | | | | |
| Payload increase is based on model variant. | | | | | | | |



LOGIN INTO THE DEALER PORTAL TO START YOUR GVM ORDER!



THIS PAGE IS INTENTIONALLY BLANK





FRONT FRONT SUSPENSION CHECK LIST You need to order the following items for the front end of your vehicle. Assembled struts 2 Ea OR Struts 2 Ea Coil Springs 1 Pr Strut Top (Optional) 2 Ea

| REAR | | | | | | | |
|---|----------------|---|----|--|--|--|--|
| REAR SUSPENSION CHECK LIST | | | | | | | |
| You need to order the following items for the rear end of your vehicle. | | | | | | | |
| | Shock Absorber | 2 | Ea | | | | |
| | Coil Springs | 1 | Pr | | | | |

| CONTENT | DESCRIPTION | QTY | PART NO | RRP | | | | |
|--|--|-----|------------------------------|---------------|--|--|--|--|
| ASSEMBLED STRUTS - FOAM CELL | | | | | | | | |
| Assembled struts are made up of: 1 x strut, 1 x coil 1 x strut top | | | | | | | | |
| | OE Height | 1 | TOY-095/05-LH | -\$ Ea | | | | |
| | OE Height - Up to Steel Bar | 1 | TOY-095/05-RH | ъ са | | | | |
| | 40mm Lift | 1 | TOY-095/03-LH | Ф Го | | | | |
| * | - Up to Steel Bar | 1 | TOY-095/03-RH | \$ Ea | | | | |
| | 40mm Lift - with Steel Bar & Winch | 1 | TOY-095/04-LH | ф Г- | | | | |
| | | 1 | TOY-095/04-RH | \$ Ea | | | | |
| * | ASSEMBLED STRUTS - 40MM ADJUSTABLE | | | | | | | |
| • | Assembled struts are m | ade | up of: 1 x strut, 1 x coil : | l x strut top | | | | |
| | OE Height | 1 | TOY-095/06-LH | -\$ Ea | | | | |
| | OE Height - Up to Steel Bar | 1 | TOY-095/06-RH | ъ са | | | | |
| | 40mm Lift | 1 | TOY-095/01-LH | ф Г- | | | | |
| | - Up to Steel Bar | 1 | TOY-095/01-RH | \$ Ea | | | | |
| | 40mm Lift | 1 | TOY-095/02-LH | ¢ [- | | | | |
| | - with Steel Bar & Winch | 1 | TOY-095/02-RH | \$ Ea | | | | |

| | CONTENT | DESCRIPTION | QTY | PART NO | RRF | |
|--|---------|----------------|-----|-----------------|------|----|
| | F | OAM CELL - SHO | CK | ABSORBER | | |
| | | OE Height | 2 | FC41108 | \$ | Ea |
| | | 40mm Lift | 2 | FC41113 | \$ | Ea |
| | | 40MM ADJUSTA | ιBL | LE - SHOCK ABSO | RBEF | ? |
| | 8 | OE Height | 2 | BM401108 | \$ | Ea |
| | | 40mm Lift | 2 | BM401113 | \$ | Ea |

| STRUT - FOAM CELL | | | | | | |
|-------------------|---|---|----------|----|----|--|
| Ī | Up to 40mm Lift - Strut Only/ No Coil/ No Strut top | 2 | FC404100 | \$ | Ea | |
| I | STRUT - 40MM ADJUSTABLE | | | | | |
| | Up to 40mm Lift - Strut Only/ No Coil/ No Strut top | 2 | BM404100 | \$ | Ea | |

| COIL SPRINGS | | | | | | |
|--------------|----------------------------------|---|---------|----|----|--|
| | OE height Up to steel bar | 1 | TDC971S | \$ | Pr | |
| | 40mm lift Up to steel bar | 1 | TDC971 | \$ | Pr | |
| | 40mm lift with steel bar & winch | 1 | TDC971H | \$ | Pr | |

| | COIL SPF | RIN | IGS | |
|--|----------------------------------|-----|---------|----------|
| | 25mm Lift 0-300kg load | 1 | TDC973S | \$ Pr |
| | 40mm Lift 0-300kg load | 1 | TDC973 | \$ Pr |
| | 40mm Lift CONSTANT 300kg load | 1 | TDC973H | \$ Pr |





| FRONT | | | | | | |
|-----------------------------|-------------|-----|----------|-----|----|--|
| CONTENT | DESCRIPTION | QTY | PART NO | RRP | | |
| FRONT INDIVIDUAL COMPONENTS | | | | | | |
| ·L·O | Strut Top | 2 | TOY-1081 | \$ | Ea | |

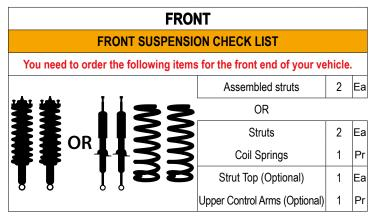
| REAR | | | | | | | |
|------|---------|-----|-------------|---------|--|--|--|
| RRP | PART NO | QTY | DESCRIPTION | CONTENT | | | |
| | PART NO | [A] | DESCRIPTION | CONTENT | | | |

| FRONT REPLACEMENT BUSHES (QTY PER SHOCK) | | | | | | |
|--|---------------------|---|------------|----|----|--|
| Ī | Fits bottom eyering | 1 | ADJ300/40A | \$ | Ea | |

| REAR REPLACEMENT BUSHES (QTY PER SHOCK) | | | | | |
|---|---------------------|---|----------|----|----|
| | Fits top pin | 2 | TW959 | \$ | Ea |
| | Fits bottom eyering | 1 | ADJ00191 | \$ | Ea |







| REAR | | | |
|---|-------------------------------|---|----|
| REAR SUSPENSION CHECK LIST | | | |
| You need to order the following items for the rear end of your vehicle. | | | |
| ii 33 | Shock Absorber | 2 | Ea |
| | Coil Springs | 1 | Pr |
| 0 0 | Coil Insert Airbag (Optional) | 1 | Kt |

REPLACING DAMPERS ONLY

The electronically controlled dampers on the 120 Series Prado can be replaced with Tough Dog Shock Absorbers without error indicators appearing on the instrument cluster. All four Shock Absorbers MUST BE replaced at the same time. If operating correctly, the electronically-adjustable height control of the rear air bags will not be affected.

CONVERTING FACTORY AIRBAGS TO COIL SPRINGS

When converting from factory airbags to conventional coil springs in the rear of the 120 Series Prado, the electronic workaround detailed in the instructions provided with the coil springs prevents the error indicator from being displayed in the instrument cluster. The electronic workaround will also disable the electronic dampering system, so all four electronically controlled dampers will need to be replaced with Tough Dog Shock Absorbers at the same time.

Once you remove the factory airbags, you need to install the genuine bump-stop coil retainer, part number 48302-60080, which can be ordered from Toyota.

| CONTENT | DESCRIPTION | QTY | PART NO | RRP | |
|----------|--|-----|------------------------------|-------|--|
| А | SSEMBLED STRU | TS | - FOAM CELL | | |
| Assemble | ed struts are made up of | :1x | strut, 1 x coil 1 x strut to | р | |
| | OE height - Up to Steel Bar | 1 | TOY-120/07-LH | | |
| | | 1 | TOY-120/07-RH | \$ Ea | |
| | 40mm lift - Up to Steel Bar | 1 | TOY-120/03-LH | Φ 5- | |
| | | 1 | TOY-120/03-RH | \$ Ea | |
| 141 | 40mm lift - With Steel Bar & Winch | 1 | TOY-120/04-LH | Φ Ε- | |
| | | 1 | TOY-120/04-RH | \$ Ea | |
| 3 | ASSEMBLED STRUTS - 40MM ADJUSTABLE | | | | |
| 7 | Assembled struts are made up of: 1 x strut, 1 x coil 1 x strut top | | | | |
| 8 | OE height - With Steel Bar | 1 | TOY-120/08-LH | \$ Ea | |
| | | 1 | TOY-120/08-RH | Ψ | |
| | 40mm lift - Up to Steel Bar | 1 | TOY-120/01-LH | Φ Ε- | |
| | | 1 | TOY-120/01-RH | \$ Ea | |
| | 40mm lift - With Steel Bar & Winch | 1 | TOY-120/02-LH | ¢ | |
| | | 1 | TOY-120/02-RH | \$ Ea | |

| CONTENT | DESCRIPTION | QTY | PART NO | RRP | |
|----------------------------|--------------|-----|-----------------|-------|--|
| FOAM CELL - SHOCK ABSORBER | | | | | |
| Å | 40mm Lift | 2 | FC41116 | \$ Ea | |
| | 40MM ADJUSTA | λBI | LE - SHOCK ABSO | RBER | |
| 8 | 40mm Lift | 2 | BM401116 | \$ Ea | |





| FRONT | | | | | | | |
|-------------------|---|-----|-----------------|----|-----|--|--|
| CONTENT | DESCRIPTION | QTY | PART NO | | RRP | | |
| FOAM CELL - STRUT | | | | | | | |
| | Up to 40mm Lift - Strut Only/ No Coil/ No Strut top | 2 | FC404400 | \$ | Ea | | |
| I | 40MM AD | JU | ISTABLE - STRUT | | | | |
| | Up to 40mm Lift - Strut Only/ No Coil/ No Strut top | 2 | BM404400 | \$ | Ea | | |

| | REAR | | | | | | |
|-------------|-------------|-----------------|-------------------------|--|--|--|--|
| DESCRIPTION | QTY | PART NO | RRP | | | | |
| | | | | | | | |
| | | | | | | | |
| | DESCRIPTION | DESCRIPTION 등 | DESCRIPTION PART NO | | | | |

| COIL SPRINGS | | | | | | |
|--------------|----------------------------------|---|---------|----|----|--|
| | OE height Up to steel bar | 1 | TDC974S | \$ | Pr | |
| | 40mm lift Up to steel bar | 1 | TDC974 | \$ | Pr | |
| | 40mm lift with steel bar & winch | 1 | TDC974H | \$ | Pr | |

| | COIL SPRIN | GS | - LWB | |
|-------|----------------------------------|----|--------------|----------|
| | OE Height 0-300kg load | 1 | TDC975S | \$ Pr |
| | 40mm Lift 0-300kg load | 1 | TDC975 | \$ Pr |
| | 40mm Lift CONSTANT 300kg load | 1 | TDC975H | \$ Pr |
| WVVVY | COIL | SF | PRINGS - SWB | |
| | 40mm Lift 0-300kg load | 1 | TDC975S | \$ Pr |
| | 40mm Lift CONSTANT 300kg load | 1 | TDC975 | \$ Pr |
| | | | · | |

| COIL SPRINGS - AIRBAG CONVERSION | | | | | |
|---|----------------------------------|---|-----------|----|----|
| MIAAAA | 40mm Lift 0-300kg load | 1 | TDC975AB | \$ | Pr |
| | 40mm Lift CONSTANT 300kg load | 1 | TDC975HAB | \$ | Pr |
| Note: Separate Air Assist components can be viewed on page 14. | | | | | |

| UPPER CONTROL ARMS | | | | | | | |
|--------------------|--------------------|---|----------|----|----|--|--|
| UU | Upper Control Arms | 1 | TDCA-005 | \$ | Pr | | |

Fitment of Tough Dog Upper Control Arms to vehicles that have lifts fitted greater than 50mm may suffer from premature ball joint failure due to droop lengths. The use of strut spacers may also affect the performance and longevity of the UCA ball joint due to the limitations of the spherical bearing housing being breached or bound at full suspension droop. There will be no warranty either expressed or implied if the vehicle is used out of legal driving conditions that will include, but is not limited to, jumping of the vehicle.

| AIR ASSIST - COIL INSERT | | | | | | |
|--------------------------|----------------------------------|---|----------|----|----|--|
| | OE height Coil insert bag kit | 1 | TDAA-020 | \$ | Kt | |
| | 40mm lift Coil insert bag kit | 1 | TDAA-009 | \$ | Kt | |
| | _ | | | | | |

Note: Separate Air Assist components can be viewed on page 14.

| UPPER CONTROL ARMS - REPLACEMENT COMPONENTS | | | | | | |
|--|-----------------|----------|----|----|--|--|
| Bush Kit to fit one UC - for TDCA-005 | ^{CA} 1 | TDSK-007 | \$ | Kt | | |
| Ball joint kit to fit on UCA - for TDCA-009 | e 5 1 | TDSK-008 | \$ | Kt | | |

| FRONT INDIVIDUAL COMPONENTS | | | | | | |
|-----------------------------|--------------------------------------|---|----------|----|----|--|
| Æ.O | Strut Top | 2 | TOY-1084 | \$ | Ea | |
| • | 76mm Hole Spacing Sway Bar Spacer | 1 | TDSP-011 | \$ | Ea | |

| AIR ASSI | AIR ASSIST - COIL INSERT WIRELESS AIR SYSTEM | | | | | | | |
|----------|--|---|----------|----|----|--|--|--|
| | Wireless Air System Suits Coil Insert Airbags | 1 | TDAS-002 | \$ | Kt | | | |

| FRONT REPLACEMENT BUSHES (QTY PER SHOCK) | | | | | | |
|--|----------------------|---|------------|----|----|--|
| Ĩ | Front bottom eyering | 1 | ADJ300/40A | \$ | Ea | |

| REAR REPLACEMENT BUSHES (QTY PER SHOCK) | | | | | | |
|---|---------------------|---|--------|----|----|--|
| | Rear top pin | 2 | TW967 | \$ | Ea | |
| 8 | Rear bottom eyering | 1 | 415024 | \$ | Ea | |



PRADO 150 SERIES (EXCLUDES KAKADU MODELS) 2010 ON

LIFT FRONT: 40MM | REAR: 40MM



FRONT FRONT SUSPENSION CHECK LIST You need to order the following items for the front end of your vehicle. 2 Ea Assembled struts OR Struts 2 Ea Coil Springs Pr Strut Top (Optional) Ea Upper Control Arms (Optional) 1 Pr

| You need to order the following items for the rear end of your vehicle. | | | | | | |
|---|----------------------------|---------------------------------|--|--|--|--|
| You need to order the following items for the rear end of your vehi | | | | | | |
| hock Absorber | 2 | Ea | | | | |
| Coil Springs | 1 | Pr | | | | |
| sert Airbag (Optional) | 1 | Kt | | | | |
| | hock Absorber Coil Springs | chock Absorber 2 Coil Springs 1 | | | | |

| CONTENT | DESCRIPTION | QTY | PART NO | RF | RP | | |
|----------------------------------|--|--|------------------------------|-------------|----|--|--|
| А | SSEMBLED STRU | TS | - FOAM CELL | | | | |
| Assemble | ed struts are made up of | :1 x | strut, 1 x coil 1 x strut to | ор | | | |
| | Up to 40m Lift With Steel Bar - SWB | 1 | TOY-150/05-LH | -\$ | Ea | | |
| | With Steel Bar - SWB | 1 | TOY-150/05-RH | Ψ | La | | |
| | Up to 40m Lift With Steel Bar | 1 | TOY-150/06-LH | \$ | Ea | | |
| | & Winch - SWB | 1 | TOY-150/06-RH | φ | La | | |
| | 40mm Lift | 1 | TOY-150/07-LH | - \$ | Ea | | |
| Up to Steel Bar - LWB 40mm Lift | 1 | TOY-150/07-RH | Ф | ⊏a | | | |
| | With Steel Bar & Winch - LWB | 1 | TOY-150/08-LH | -\$ | | | |
| | | 1 | TOY-150/08-RH | Ф | Ea | | |
| | ASSEMBLED ST | RU | TS - 40MM ADJUS | STAB | LE | | |
| • | Assembled struts are m | Assembled struts are made up of: 1 x strut, 1 x coil 1 x strut top | | | | | |
| | OE height | 1 | TOY-150/01-LH | | | | |
| Ū | With Steel Bar - SWB | 1 | TOY-150/01-RH | \$ | Ea | | |
| | Up to 40m Lift | 1 | TOY-150/02-LH | | | | |
| | With Steel Bar & Winch - SWB | 1 | TOY-150/02-RH | \$ | Ea | | |
| | 40mm lift | 1 | TOY-150/03-LH | • | | | |
| | With Steel Bar - LWB | 1 | TOY-150/03-RH | \$ | Ea | | |
| | 40mm lift | 1 | TOY-150/04-LH | • | _ | | |
| | With Steel Bar & Winch - LWB | 1 | TOY-150/04-RH | \$ | Ea | | |

| CONTENT | DESCRIPTION | QTY | PART NO | RRP |
|---------|-----------------|-----|----------------|-------|
| F | FOAM CELL - SHC | CK | ABSORBER | |
| å | 40mm Lift | 2 | FC41118 | \$ Ea |
| | 40MM ADJUSTA | \BI | E - SHOCK ABSC | RBER |
| 8 | 40mm Lift | 2 | BM401118 | \$ Ea |

| STRUT - FOAM CELL | | | | | |
|-------------------|---|---|----------|----|----|
| I | Up to 40mm Lift - Strut Only/ No Coil/ No Strut top | 2 | FC404400 | \$ | Ea |
| | STRUT - 40MM ADJUSTABLE | | | | |
| | Up to 40mm Lift - Strut Only/ No Coil/ No Strut top | 2 | BM404400 | \$ | Ea |

| | COIL SPRING | GS | - SWB | |
|--------|---------------------------------------|----|---------|----------|
| MIAAAA | 40mm lift - Up To Steel Bar | 1 | TDC974S | \$ Pr |
| | 40mm Lift - With Steel Bar & Winch | 1 | TDC974 | \$ Pr |

| | COIL SPRING | GS | - SWB | |
|--------|----------------------------------|----|---------|----------|
| MIAAAA | 40mm Lift 0-300kg load | 1 | TDC975S | \$ Pr |
| | 40mm Lift CONSTANT 300kg load | 1 | TDC975 | \$ Pr |



PRADO 150 SERIES (EXCLUDES KAKADU MODELS) 2010 ON



EST. LIFT FRONT: 40MM | REAR: 40MM

| FRONT | | | | | | |
|--------------------|--|-----|----------|----|-----|--|
| CONTENT | DESCRIPTION | QΤΥ | PART NO | | RRP | |
| | - LWB | | | | | |
| M 1 A A A A | 40mm Lift - Up to Steel Bar | 1 | TDC974H | \$ | Pr | |
| | 40mm Lift - With Steel Bar & Winch | 1 | TDC974HH | \$ | Pr | |

| REAR | | | | | |
|---------|----------------------------------|-----|---------|----|-----|
| CONTENT | DESCRIPTION | ΩTΥ | PART NO | | RRP |
| | COIL SPRING | GS | - LWB | | |
| | OE Height 0-300kg load | 1 | TDC975S | \$ | Pr |
| | 40mm Lift 0-300kg load | 1 | TDC975 | \$ | Pr |
| | 40mm Lift CONSTANT 300kg load | 1 | TDC975H | \$ | Pr |

| UPPER CONTROL ARMS | | | | | | |
|--------------------|--------------------|---|----------|----|----|--|
| こと | Upper Control Arms | 1 | TDCA-005 | \$ | Pr | |

Fitment of Tough Dog Upper Control Arms to vehicles that have lifts fitted greater than 50mm may suffer from premature ball joint failure due to droop lengths. The use of strut spacers may also affect the performance and longevity of the UCA ball joint due to the limitations of the spherical bearing housing being breached or bound at full suspension droop. There will be no warranty either expressed or implied if the vehicle is used out of legal driving conditions that will include, but is not limited to, jumping of the vehicle.

| AIR ASSIST - COIL INSERT | | | | | | |
|---|----------------------------------|---|----------|----|----|--|
| | OE height Coil insert bag kit | 1 | TDAA-020 | \$ | Kt | |
| | 40mm lift Coil insert bag kit | 1 | TDAA-009 | \$ | Kt | |
| Note: Separate Air Assist components can be viewed on page 14. | | | | | | |

| UPPER CONTROL ARMS - REF | PL/ | ACEMENT COMPO | NE | NTS |
|--|-----|---------------|----|-----|
| Bush Kit to fit one UCA - for TDCA-005 | 1 | TDSK-007 | \$ | Kt |
| Ball joint kit to fit one UCA - for TDCA-005 | 1 | TDSK-008 | \$ | Kt |

| FRONT INDIVIDUAL COMPONENTS | | | | | | |
|-----------------------------|--------------------------------------|---|----------|----|----|--|
| | Strut Top | 2 | TOY-1083 | \$ | Ea | |
| ⊙ ○ | 83mm Hole Spacing Sway Bar Spacer | 1 | TDSP-012 | \$ | Kt | |

| <u>∞</u> 0 0⊛ | Sway Bar Spacer 1 | 1D5P-012 | \$ | Kt |
|---------------|-------------------|----------------|------|----|
| | | | | |
| FRONT R | EPLACEMENT BUSHE | ES (QTY PER SI | носк |) |

Front bottom eyering

| AIR ASSIS | or - COIL INSERT | VVI | RELESS AIR SYS | IEW | |
|-----------|--|-----|----------------|-----|----|
| | Wireless Air System Suits Coil Insert Airbags | 1 | TDAS-002 | \$ | Kt |

| REAR RE | PLACEMENT BUS | H | ES (QTY PER SHO | CK) | |
|---------|---------------------|---|-----------------|-----|----|
| | Rear top pin | 2 | TW967 | \$ | Ea |
| 8 | Rear bottom eyering | 1 | 415024 | \$ | Ea |

\$

EΑ

ADJ300/40A





FRONT FRONT SUSPENSION CHECK LIST You need to order the following items for the front end of your vehicle. Assembled struts Ea OR Struts 2 Ea Coil Springs 1 Pr Strut Top (Optional) Ea Upper Control Arms (Optional) Pr

| REA | .R | | |
|---------------------------------------|--------------------------------|-------|----|
| REAR SUSPENSION | N CHECK LIST | | |
| You need to order the following items | s for the rear end of your vel | hicle | |
| ii 33 | Shock Absorber | 2 | Ea |
| | Coil Springs | 1 | Pr |
| 0 0 | Coil Insert Airbag (Optional) | 1 | Kt |

REPLACING DAMPERS ONLY

The electronically controlled dampers on the 150 Series Prado can be replaced with Tough Dog Shock Absorbers without error indicators appearing on the instrument cluster. All four Shock Absorbers MUST BE replaced at the same time. If operating correctly, the electronically-adjustable height control of the rear air bags will not be affected.

CONVERTING FACTORY AIRBAGS TO COIL SPRINGS

When converting from factory airbags to conventional coil springs in the rear of the 150 Series Prado, the electronic workaround detailed in the instructions provided with the coil springs prevents the error indicator from being displayed in the instrument cluster. The electronic workaround will also disable the electronic dampering system, so all four electronically controlled dampers will need to be replaced with Tough Dog Shock Absorbers at the same time.

Once you remove the factory airbags, you need to install the genuine bump-stop coil retainer, part number 48302-60110 or 48302-60080, which can be ordered from Toyota.

| CONTENT | DESCRIPTION | QTY | PART NO | RR | Р | | |
|------------------------------|----------------------------------|-------|------------------------------|-----------|-----|--|--|
| ASSEMBLED STRUTS - FOAM CELL | | | | | | | |
| Assemble | ed struts are made up of | : 1 x | strut, 1 x coil 1 x strut to | р | | | |
| | Up to 40m Lift | 1 | TOY-150/05-LH | \$ | Ea | | |
| | With Steel Bar - SWB | 1 | TOY-150/05-RH | Ф | Ea | | |
| | Up to 40m Lift With Steel Bar | 1 | TOY-150/06-LH | e | Ea | | |
| | & Winch - SWB | 1 | TOY-150/06-RH | \$ | ⊏a | | |
| | 40mm Lift | 1 | TOY-150/07-LH | \$ | Ea | | |
| | Up to Steel Bar - LWB | 1 | TOY-150/07-RH | Φ | La | | |
| _ | 40mm Lift With Steel Bar & | 1 | TOY-150/08-LH | . | Ea | | |
| | Winch - LWB | 1 | TOY-150/08-RH | \$ | La | | |
| | ASSEMBLED ST | RU | TS - 40MM ADJUS | TABI | .E | | |
| • | Assembled struts are m | ade | up of: 1 x strut, 1 x coil 1 | L x strut | top | | |
| | OE height With Steel Bar | 1 | TOY-150/01-LH | \$ | | | |
| | - SWB | 1 | TOY-150/01-RH | Ф | Ea | | |
| | Up to 40m Lift With Steel Bar | 1 | TOY-150/02-LH | e | Ea | | |
| | & Winch - SWB | 1 | TOY-150/02-RH | \$ | ⊏a | | |
| | 40mm lift | 1 | TOY-150/03-LH | \$ | Ea | | |
| | With Steel Bar - LWB | 1 | TOY-150/03-RH | Φ | Ea | | |
| | 40mm lift With Steel Bar | 1 | TOY-150/04-LH | \$ | Ea | | |
| | With Steel Bar & Winch - LWB | 1 | TOY-150/04-RH | Ψ | La | | |

| CONTENT | DESCRIPTION | QTY | PART NO | RRP |
|---------|----------------|-----|-----------------|-------|
| F | OAM CELL - SHO | CK | ABSORBER | |
| | 40mm Lift | 2 | FC41116 | \$ Ea |
| | 40MM ADJUSTA | ABI | LE - SHOCK ABSO | RBER |
| 8 | 40mm Lift | 2 | BM401116 | \$ Ea |



PRADO 150 SERIES (KAKADU MODELS ONLY) 2010 ON

EST. LIFT FRONT: 40MM | REAR: 40MM



| | FROI | T | | |
|---------|---|-----|---------------|----------|
| CONTENT | DESCRIPTION | QΤ | PART NO | RRP |
| | STRUT - FO | ΑN | I CELL | |
| | Up to 40mm Lift - Strut Only/ No Coil/ No Strut top | 2 | FC404400 | \$ Ea |
| I | STRUT - | 40I | MM ADJUSTABLE | |
| | Up to 40mm Lift - Strut Only/ No Coil/ No Strut top | 2 | BM404400 | \$ Ea |

| | RE | AR | | |
|---------|-------------|-----|---------|-----|
| CONTENT | DESCRIPTION | QTY | PART NO | RRP |
| | | | | |
| | | | | |

| | COIL SPRIN | GS | - LWB | |
|----------------------|--|----|----------|----------|
| M 1 1 1 1 1 1 | 40mm Lift - Up to Steel Bar | 1 | TDC974H | \$ Pr |
| | 40mm Lift - With Steel Bar & Winch | 1 | TDC974HH | \$ Pr |

| | | COIL SPRING | GS | - LWB | |
|------------------|------------|----------------------------------|----|---------|----------|
| M 1 A A A | . . | 40mm Lift 0-300kg load | 1 | TDC1095 | \$ Pr |
| | A | 40mm Lift CONSTANT 300kg load | 1 | TDC1096 | \$ Pr |

| | UPPER CONT | RO | LARMS | |
|----|--------------------|----|----------|----------|
| とり | Upper Control Arms | 1 | TDCA-005 | \$ Pr |

| Fitment of Tough Dog Upper Control Arms to vehicles that have lifts fitted |
|---|
| greater than 50mm may suffer from premature ball joint failure due to droop |
| lengths. The use of strut spacers may also affect the performance and longevity |
| of the UCA ball joint due to the limitations of the spherical bearing housing |
| being breached or bound at full suspension droop. There will be no warranty |
| either expressed or implied if the vehicle is used out of legal driving |
| conditions that will include, but is not limited to, jumping of the vehicle. |

| | AIR ASSIST - C | OI | L INSERT | | | |
|------------|--|----|----------|----|----|--|
| | OE height Coil insert bag kit | 1 | TDAA-020 | \$ | Kt | |
| | 40mm lift Coil insert bag kit | 1 | TDAA-009 | \$ | Kt | |
| Note: Sepa | Note: Separate Air Assist components can be viewed on page 14. | | | | | |

| UPPER CONTROL ARMS - REPLACEMENT COMPONENTS | | | | | | |
|---|--|---|----------|----|----|--|
| | Bush Kit to fit one UCA - for TDCA-005 | 1 | TDSK-007 | \$ | Kt | |
| | Ball joint kit to fit one UCA - for TDCA-005 | 1 | TDSK-008 | \$ | Kt | |

| AIR ASSIST - COIL INSERT WIRELESS AIR SYSTEM | | | | | | | |
|--|--|---|----------|----|----|--|--|
| | Wireless Air System Suits Coil Insert Airbags | 1 | TDAS-002 | \$ | Kt | | |

| F | RONT INDIVIDUA | AL C | OMPONENTS | |
|---|----------------|------|-----------|----------|
| Ī | Strut Top | 2 | TOY-1083 | \$ Ea |

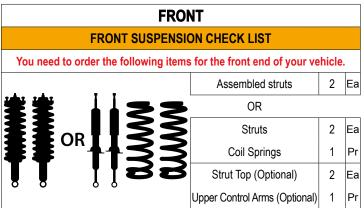
| FRONT REPLACEMENT BUSHES (QTY PER SHOCK) | | | | | |
|--|----------------------|---|------------|----|----|
| | Front bottom eyering | 1 | ADJ300/40A | \$ | EA |

| REAR REPLACEMENT BUSHES (QTY PER SHOCK) | | | | | | | |
|---|---------------------|---|--------|----|----|--|--|
| | Rear top pin | 2 | TW967 | \$ | Ea | | |
| 8 | Rear bottom eyering | 1 | 415024 | \$ | Ea | | |



2011-2016 EST. LIFT FRONT: 40MM | REAR: 40MM





| | FRONT SUSPENSI | ON CHECK LIST | | | | REAR SUSPENSIO | N CHECK LIST | | |
|-----------------|-------------------------|-------------------------------------|-------|----|-----------------|-------------------------|-------------------------------|-------|----|
| You need to or | der the following item | s for the front end of your ve | hicle |). | You need to ord | der the following items | s for the rear end of your ve | hicle | |
| _ | | Assembled struts | 2 | Ea | a | | Shock Absorber | 2 | Го |
| 宝宝 | 1122 | OR | | | | 22 | SHOCK ADSORDER | 2 | Ea |
| ₹ 3 OR | 1133 | Struts | 2 | Ea | a | | Cail Caringa | 1 | Dr |
| \$ \$ Un | ₩ 3 | Coil Springs | 1 | Pr | | ⊰ ⊰ | Coil Springs | ' | Pr |
| | 33 | Strut Top (Optional) | 2 | Ea | a I I | せ | | | |
| | | Upper Control Arms (Optional) | 1 | Pr | r Co | | Coil Insert Airbag (Optional) | 1 | Kt |
| CONTENT | DESCRIPTION | PART NO | RRI | P | CONTENT | DESCRIPTION | PART NO | RRI | P |
| A: | SSEMBLED STRU | TS - FOAM CELL | | | F | OAM CELL - SHO | CK ABSORBER | | |
| Assamble | od struts are made un o | f. 1 v strut 1 v soil 1 v strut ton | | | | | | | |

| CONTENT | DESCRIPTION | QTY | PART NO | RRP | | | | |
|------------------------------|--|-----|-------------------------------------|-------------|--|--|--|--|
| ASSEMBLED STRUTS - FOAM CELL | | | | | | | | |
| Assemble | Assembled struts are made up of: 1 x strut, 1 x coil 1 x strut top | | | | | | | |
| | Up to stool bar | 1 | TOY-150/07-LH | \$ Ea | | | | |
| | Up to steel bar | 1 | TOY-150/07-RH | р Еа | | | | |
| | With steel bar | 1 | TOY-150/08-LH | \$ Ea | | | | |
| * | & winch | 1 | TOY-150/08-RH | \$ Ea | | | | |
| 3 | ASSEMBLED ST | RU | TS - 40MM ADJUS | TABLE | | | | |
| • | Assembled struts are | mad | de up of: 1 x strut, 1 x coi top | l 1 x strut | | | | |
| | Up to stool bor | 1 | TOY-150/03-LH | \$ Ea | | | | |
| Ü | Up to steel bar | 1 | TOY-150/03-RH | Ф Еа | | | | |
| | With steel bar | 1 | TOY-150/04-LH | ¢ | | | | |
| | & winch | 1 | TOY-150/04-RH | \$ Ea | | | | |

| CONTENT | DESCRIPTION | ď | PART NO | RRP | |
|---------|-----------------|-----|-----------------|-------|--|
| F | FOAM CELL - SHO | Ck | ABSORBER | | |
| Š | 40mm Lift | 2 | FC41116 | \$ Ea | |
| • | 40MM ADJUSTA | \BI | LE - SHOCK ABSO | RBER | |
| ð | 40mm Lift | 2 | BM401116 | \$ Ea | |

REAR

| | STRUT - FO | ΑN | CELL | |
|---|---|-----|---------------|----------|
| I | Up to 40mm Lift - Strut Only/ No Coil/ No Strut top | 2 | FC404400 | \$ Ea |
| I | STRUT - | 40I | MM ADJUSTABLE | |
| | Up to 40mm Lift - Strut Only/ No Coil/ No Strut top | 2 | BM404400 | \$ Ea |

| | COIL SPF | RIN | IGS | |
|----------|---------------------------------------|-----|----------|----------|
| MILLAAAA | 40mm lift - Up To Steel Bar | 1 | TDC974H | \$ Pr |
| | 40mm Lift - With Steel Bar & Winch | 1 | TDC974HH | \$ Pr |

| | COIL SPF | RIN | igs | |
|---------|---------------------------|-----|---------|----------|
| MILLAAA | 40mm Lift 0-300kg load | 1 | TDC975 | \$ Pr |
| | 40mm Lift | 1 | TDC975H | \$ Pr |



EST. LIFT FRONT: 40MM | REAR: 40MM



TDAS-002

\$ 1700 Kt

| FRONT | | | | | | | | |
|---------|--------------------|-----|----------|--------|----|--|--|--|
| CONTENT | DESCRIPTION | QTY | PART NO | RRP | | | | |
| | UPPER CONTROL ARMS | | | | | | | |
| UU | Upper Control Arms | 1 | TDCA-005 | \$ 645 | Pr | | | |

Fitment of Tough Dog Upper Control arms to vehicles that have lifts fitted greater than 50mm may suffer from premature ball joint failure due to droop lengths. The use of strut spacers may also affect the performance and longevity of the UCA ball joint due to the limitations of the spherical bearing housing being breached or bound at full suspension droop. There will be no warranty either expressed or implied if the vehicle is used out of legal driving conditions that will include, but is not limited to, jumping of the vehicle.

| REAR | | | | | | | | | |
|---|----------------------------------|-----|----------|--------|----|--|--|--|--|
| CONTENT | DESCRIPTION | QTY | PART NO | RRF | • | | | | |
| | AIR ASSIST - COIL INSERT | | | | | | | | |
| | OE height Coil insert bag kit | 1 | TDAA-020 | \$ 440 | Kt | | | | |
| ij | 40mm lift Coil insert bag kit | 1 | TDAA-009 | \$ 440 | Kt | | | | |
| Note: Separate Air Assist components can be viewed on page 14. | | | | | | | | | |

AIR ASSIST - COIL INSERT WIRELESS AIR SYSTEM

Wireless Air System Suits Coil Insert Airbags

| UPPER CONTROL ARMS - REPLACEMENT COMPONENTS | | | | | | | | | |
|---|--|---|----------|----|-----|----|--|--|--|
| | Bush Kit to fit one UCA - for TDCA-005 | 1 | TDSK-007 | \$ | 70 | Kt | | | |
| | Ball joint kit to fit one UCA - for TDCA-005 | 1 | TDSK-008 | \$ | 115 | Kt | | | |

| FRONT INDIVIDUAL COMPONENTS | | | | | | | | | |
|-----------------------------|--|---|----------|----|----|----|--|--|--|
| Æ.O | Strut Top | 2 | TOY-1083 | \$ | 90 | Ea | | | |
| •• •• | Swaybar spacer kit - 76mm spacing - 2006-2009 vehicles | 1 | TDSP-011 | \$ | 75 | Ea | | | |
| 00 00 | Swaybar spacer kit - 83mm spacing - 2010 on vehicles | 1 | TDSP-012 | \$ | 75 | Ea | | | |

| FRONT REPLACEMENT BUSHES (QTY PER SHOCK) | | | | | | | | |
|--|----------------------|---|------------|----|---|----|--|--|
| | Front bottom eyering | 1 | ADJ300/40A | \$ | 6 | Ea | | |

| REAR REPLACEMENT BUSHES (QTY PER SHOCK) | | | | | | | | | | |
|---|---------------------|---|--------|----|---|----|--|--|--|--|
| | Rear top pin | 2 | TW967 | \$ | 3 | Ea | | | | |
| 8 | Rear bottom eyering | 1 | 415024 | \$ | 4 | Ea | | | | |



RAV 4 SXA, 10, 11 05/1994-2000 EST. LIFT FRONT: 30MM | REAR: 30MM



FRONT SUSPENSION CHECK LIST You need to order the following items for the front end of your vehicle. Shock Absorber 2 Ea Coil Springs 1 Pr

| REAR | | | | | | | | | | |
|---|------------------|---|----|--|--|--|--|--|--|--|
| REAR SUSPENSION CHECK LIST | | | | | | | | | | |
| You need to order the following items for the rear end of your vehicle. | | | | | | | | | | |
| اً ا | Shock Absorber | 2 | Ea | | | | | | | |
| | Coil Springs 1 F | | | | | | | | | |
| 0 0 | 88 - | | | | | | | | | |

| FRONT | | | | | | | | | |
|----------------------|-----------------|-----|---------|-------|--|--|--|--|--|
| CONTENT | DESCRIPTION | QTY | PART NO | RRP | | | | | |
| NITROGEN GAS - STRUT | | | | | | | | | |
| | Up to 30mm lift | 2 | BDS4001 | \$ Ea | | | | | |

| REAR | | | | | | | | | |
|---------|-----------------|-----|-----------------|-------|--|--|--|--|--|
| CONTENT | DESCRIPTION | QTY | PART NO | RRP | | | | | |
| NIT | ROGEN GAS - SH | 100 | CK ABSORBER | | | | | | |
| Î | Up to 30mm lift | 2 | BD1106TB | \$ Ea | | | | | |
| | 40MM ADJUSTA | ιBl | LE - SHOCK ABSC | RBER | | | | | |
| 8 | 30mm lift | 2 | BM401106 | \$ Ea | | | | | |

| COIL SPRINGS | | | | | | | |
|--------------|-----------|---|--------|----|----|--|--|
| | 30mm lift | 1 | TDC981 | \$ | Pr | | |

| COIL SPRINGS | | | | | | | | |
|--------------|-----------|---|--------|----|----|--|--|--|
| | 30mm lift | 1 | TDC982 | \$ | Pr | | | |

| REAR INDIVIDUAL COMPONENTS | | | | | | | | |
|----------------------------|---------------------|--|----------|----|----|--|--|--|
| | Fits top pin | | TW959 | \$ | Ea | | | |
| 8 | Fits bottom eyering | | ADJ00191 | \$ | Ea | | | |





FRONT SUSPENSION CHECK LIST You need to order the following items for the front end of your vehicle. Struts Coil Springs 1 Pr

| FRONT | | | | | | |
|---------|---|-------------|---------------|-------|--|--|
| CONTENT | DESCRIPTION | QTY | PART NO | RRP | | |
| | STRUT - FO | ΑN | CELL | | | |
| Ī | Up to 45mm lift - Strut Only/ No Coil/ No Strut top | 2 | FC404910 | \$ Ea | | |
| I | STRUT - | 40 I | MM ADJUSTABLE | | | |
| | Up to 45mm lift - Strut Only/ No Coil/ No Strut top | 2 | BM404910 | \$ Ea | | |

| | COIL SPE |) IN | les | |
|------------|---|------|----------|----------|
| MILAAAA | 45mm lift - No bar or alloy bullbar | 1 | TDC930L | \$ Pr |
| amm | 45mm lift - With steel bar or bar & winch | 1 | TDC930HL | \$ Pr |

| REAR | | | | | |
|---------------------------------------|-------------------------------|--------|----|--|--|
| REAR SUSPENSION CHECK LIST | | | | | |
| You need to order the following items | s for the rear end of your ve | hicle. | | | |
| a a a | Shock Absorber | 2 | Ea | | |
| 0 | Leaf Spring | 2 | Ea | | |
| | Chassis Mount Bushes | 1 | Kt | | |
| | U-Bolts Kits | 2 | Kt | | |
| | | | | | |

| REAR | | | | | | | |
|---------|-----------------|-----|-----------------|-------|--|--|--|
| CONTENT | DESCRIPTION | QTY | PART NO | RRP | | | |
| F | FOAM CELL - SHC | Ck | ABSORBER | | | | |
| Å | Up to 45mm lift | 2 | FC41117 | \$ Ea | | | |
| | 40MM ADJUSTA | \BI | LE - SHOCK ABSC | RBER | | | |
| 8 | 45mm lift | 2 | BM401117 | \$ Ea | | | |

| | LEAF SP | RIN | IGS | |
|---|--|-----|-------|----------|
| 0 | 0-300kg load 45mm Lift - Includes bushes in spring | 2 | FS701 | \$ Ea |

| REAR INDIVIDUAL COMPONENTS | | | | | |
|--|---|---|------------|----|----|
| | Urethane chassis mount bush kit - Required for fitting FS701 springs | 1 | TDUK-076 | \$ | Kt |
| \bigcap | U-Bolt kit | 2 | TDUB-016HD | \$ | Kt |
| | Urethane shackle bush kit - Not required when ordering FS701 | 1 | TDUK-074 | \$ | Kt |
| Note: TDUK-074 not required when ordering rear suspension, as the bushes are already fitted to springs. | | | | | |



UAZ, HUNTER, PATRIOT

EST. LIFT FRONT: 40MM | REAR: 40MM



| FRONT | | | | | | |
|--------------|-------------------------|-----------------------|-------------------------|-------|----|--|
| CONTENT | DESCRIPTION | ΩŢ | PART NO | R | RP | |
| F | FOAM CELL - SHO | CK | ABSORBER | | | |
| Suit UAZ 452 | (1965-1972), UAZ 469 (1 | 1972 | -1985), UAZ 3151 (1985- | 2003) | | |
| | Up to 40mm lift | 2 | FC41382 | \$ | Ea | |
| | 40MM ADJUSTA | \BI | LE - SHOCK ABSO | RBI | ER | |
| | Up to 40mm lift | 2 | BM401382 | \$ | Ea | |
| | FOAM CEL | L - | SHOCK ABSORBI | ≣R | | |
| <u> </u> | Su | Suit hunter (2003 on) | | | | |
| | Up to 40mm lift | 2 | FC41391 | \$ | Ea | |
| | 40MM ADJUSTA | \BI | LE - SHOCK ABSO | RBI | ΕR | |
| | Up to 40mm lift | 2 | BM401391 | \$ | Ea | |
| 8 | FOAM CEL | L - | SHOCK ABSORBI | ≣R | | |
| | Suit Patriot (2005 on) | | | | | |
| | Up to 40mm lift | 2 | FC41150 | \$ | Ea | |
| | 40MM ADJUSTA | \BI | E - SHOCK ABSO | RBI | ER | |
| | Up to 40mm lift | 2 | BM 401150 | \$ | Ea | |

| REAR | | | | | | |
|--------------|----------------------------|------------------------|-------------------------|-------|----|--|
| CONTENT | DESCRIPTION | QTY | PART NO | RRP | | |
| F | FOAM CELL - SHO | CK | ABSORBER | | | |
| Suit UAZ 452 | (1965-1972), UAZ 469 (1 | 972 | -1985), UAZ 3151 (1985- | 2003) | | |
| | Up to 40mm lift | 2 | FC41382 | \$ | Ea | |
| | 40MM ADJUSTA | BL | E - SHOCK ABSC | RBER | | |
| | Up to 40mm lift | 2 | BM401382 | \$ | Ea | |
| | FOAM CELL - SHOCK ABSORBER | | | | | |
| <u> </u> | Sui | t hu | ınter (2003 on) | | | |
| | Up to 40mm lift | 2 | FC41389 | \$ | Ea | |
| | 40MM ADJUSTA | BL | LE - SHOCK ABSO | RBER | 2 | |
| | Up to 40mm lift | 2 | BM401389 | \$ | Ea | |
| 8 | FOAM CELI | | SHOCK ABSORBE | ER | | |
| | Sui | Suit Patriot (2005 on) | | | | |
| | Up to 40mm lift | 2 | FC41389 | \$ | Ea | |
| | 40MM ADJUSTA | BL | E - SHOCK ABSC | RBER | 2 | |
| | Up to 40mm lift | 2 | BM 401389 | \$ | Ea | |

| COIL SPF | RIN | igs | |
|----------------------------------|-----|----------|----------|
| OE height | 1 | TDC150SL | \$ Pr |
| 40mm lift Up to steel bar | 1 | TDC150L | \$ Pr |
| 40mm lift with steel bar & winch | 1 | TDC150HL | \$ Pr |

| LEAF SPRINGS | | | | | |
|--------------|---------------------|---|---------|----|----|
| <u> </u> | 0-300kg load | 2 | FS160H | \$ | Ea |
| | CONSTANT 300kg load | 2 | FS160HH | \$ | Ea |



VOLKSWAGEN

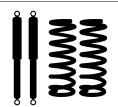
2010-2022 EST. LIFT FRONT: 20MM | REAR: 20MM



FRONT

FRONT SUSPENSION CHECK LIST

You need to order the following items for the front end of your vehicle.



| • | | |
|-------------------------------|---|----|
| Shock Absorber | 2 | Ea |
| Coil Springs | 1 | Pr |
| Upper Control Arms (Optional) | 1 | Pr |

| FRONT | | | | | | |
|---------|--|-----|-------------|-------|--|--|
| CONTENT | DESCRIPTION | ΩT | PART NO | RRP | | |
| F | FOAM CELL - SHO | CK | ABSORBER | | | |
| | Note: Not suitable | wit | h OE coils. | | | |
| å | 20mm lift | 2 | FC404730 | \$ Ea | | |
| | 40MM ADJUSTABLE - SHOCK ABSORBER | | | | | |
| I | Note: Not suitable with OE coils. | | | | | |
| 8 | 20mm lift | 2 | BM404730 | \$ Ea | | |

| COIL SPRINGS - 2.0L ENGINE ONLY | | | | | | | |
|---------------------------------|---|---|----------|----|----|--|--|
| | Note: Only suitable with TD shocks | | | | | | |
| | 20mm lift Up to steel bar | 1 | TDC110L | \$ | Pr | | |
| | 20mm lift with steel bar & winch | 1 | TDC110HL | \$ | Pr | | |
| | COIL SPRINGS - 3.0L V6 ENGINE ONLY | | | | | | |
| | Note: Only suitable with TD shocks | | | | | | |
| | 20mm lift Up to steel bar | 1 | TDC120L | \$ | Pr | | |
| | 20mm lift with steel bar & winch | 1 | TDC120HL | \$ | Pr | | |

| UPPER CONTROL ARMS | | | | | | |
|--------------------|--------------------|---|----------|----|----|--|
| UU | Upper Control Arms | 1 | TDCA-008 | \$ | Pr | |

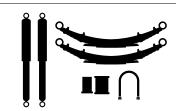
Fitment of Tough Dog Upper Control arms to vehicles that have lifts fitted greater than 50mm may suffer from premature ball joint failure due to droop lengths. The use of strut spacers may also affect the performance and longevity of the UCA ball joint due to the limitations of the spherical bearing housing being breached or bound at full suspension droop. There will be no warranty either expressed or implied if the vehicle is used out of legal driving conditions that will include, but is not limited to, jumping of the vehicle.

| UPPER CONTROL ARMS - REPLACEMENT COMPONENTS | | | | | |
|---|--|---|----------|----|----|
| | Bush Kit to fit one UCA - for TDCA-008 | 1 | TDSK-013 | \$ | Kt |
| | Ball joint kit to fit one UCA - for TDCA-008 | 1 | TDSK-014 | \$ | Kt |



REAR SUSPENSION CHECK LIST

You need to order the following items for the rear end of your vehicle



| To the real end of your vernicle. | | | | | |
|-----------------------------------|---|----|--|--|--|
| Shock Absorber | 2 | Εá | | | |
| Leaf Spring | 2 | Εá | | | |
| Urethane Shackle Bushes | 1 | K | | | |
| U-Bolts Kits | 1 | K | | | |
| Bellows Airbag (Optional) | 1 | K | | | |

| REAR | | | | | | |
|---------|-----------------|-----|----------------|-------|--|--|
| CONTENT | DESCRIPTION | QTY | PART NO | RRP | | |
| F | FOAM CELL - SHO | CK | ABSORBER | | | |
| | Up to 20mm lift | 2 | FC41390 | \$ Ea | | |
| | 40MM ADJUSTA | \BI | E - SHOCK ABSO | RBER | | |
| ò | Up to 20mm lift | 2 | BM401390 | \$ Ea | | |

| LEAF SPRINGS | | | | | |
|--------------|---------------------|---|---------|----|----|
| م یہ | 0-300kg load | 2 | FS710M | \$ | Ea |
| | CONSTANT 300kg load | 2 | FS710HM | \$ | Ea |

| REAR INDIVIDUAL COMPONENTS | | | | | | |
|---|-------------------------------------|---|----------|----|----|--|
| | Urethane shackle bush kit (leaf) | 1 | TDUK-072 | \$ | Kt | |
| | Urethane shackle bush kit (chassis) | 1 | TDUK-075 | \$ | Kt | |
| Note: Amarok chassis bush has two thicknesses - TDUK-075 includes both sizes. Please install the correct set. | | | | | | |
| \cap | U-bolt kit | 2 | TDUB-005 | \$ | KT | |

| AIR ASSIST - BELLOWS | | | | | | |
|---|--|---|----------|----|----|--|
| | Bellows bag kit Up to Up to 20mm lift | 1 | TDAA-114 | \$ | Kt | |
| Note: Separate Air Assist components can be viewed on page 14. | | | | | | |

| AIR ASSIST - BELLOWS WIRELESS AIR SYSTEM | | | | | | |
|--|--|---|----------|----|----|--|
| | Wireless Air System Suits Bellows Airbags | 1 | TDAS-001 | \$ | Kt | |



VOLKSWAGEN AMAROK

F CYL ENGINES & 3.0L V6 TD ENGINES

FT FRONT: 45MM | REAR: 45MM

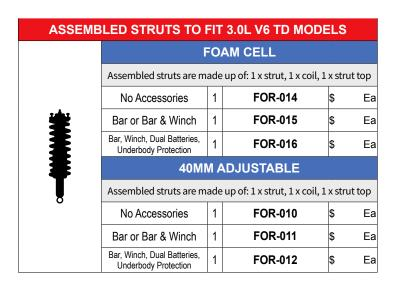


FRONT FRONT SUSPENSION CHECK LIST You need to order the following items for the front end of your vehicle. 2 Ea Assembled struts OR 2 Struts Ea Coil Springs 1 Pr Strut Top (Optional) 2 Ea Pr Upper Control arms (Optional) 1

| REAR | | | | | | | |
|--------------------------------------|---|-------|----|--|--|--|--|
| REAR SUSPENSION | REAR SUSPENSION CHECK LIST | | | | | | |
| You need to order the following item | s for the rear end of your vel | hicle | | | | | |
| | Shock Absorber | 2 | Ea | | | | |
| | Leaf Springs | 2 | Ea | | | | |
| | Leaf Spring Fitment Kit (Based on leaf spring choice) | 1 | Kt | | | | |
| | Bellows Airbags (Optional) | 1 | Kt | | | | |
| ▎▕▋▋ ▃ █▗▁▗▎▝▀▀▀ | | | | | | | |
| | | | | | | | |
| | | | | | | | |

| CONTENT | DESCRIPTION | QTY | PART NO | | RRP | | |
|--------------------------------------|---|-----|-------------------------------|------|---------|--|--|
| ASSEMBLED STRUTS TO FIT 4 CYL MODELS | | | | | | | |
| | | FO, | AM CELL | | | | |
| | Assembled struts are m | ade | up of: 1 x strut, 1 x coil, 1 | x st | rut top | | |
| | No Accessories | 1 | FOR-013 | \$ | Ea | | |
| | Bar or Bar & Winch | 1 | FOR-014 | \$ | Ea | | |
| • | Bar, Winch, Dual Batteries, Underbody Protection | 1 | FOR-015 | \$ | Ea | | |
| • | 40MI | M A | DJUSTABLE | | | | |
| | Assembled struts are m | ade | up of: 1 x strut, 1 x coil, 1 | x st | rut top | | |
| · · | No Accessories | 1 | FOR-009 | \$ | Ea | | |
| | Bar or Bar & Winch | 1 | FOR-010 | \$ | Ea | | |
| | Bar, Winch, Dual Batteries, Underbody Protection | 1 | FOR-011 | \$ | Ea | | |

| CONTENT | DESCRIPTION | QTY | PART NO | RRP | | | |
|----------------------------|-----------------|-----|----------------|-------|--|--|--|
| FOAM CELL - SHOCK ABSORBER | | | | | | | |
| ů | Up to 45mm Lift | 2 | FC43044 | \$ Ea | | | |
| | 40MM ADJUSTA | BI | E - SHOCK ABSO | RBER | | | |
| 8 | Up to 45mm Lift | 2 | BM403044 | \$ Ea | | | |



| | STRUT - FO | ΑN | I CELL | |
|---|---|-----|---------------|----------|
| | Up to 45mm Lift - Strut Only/ No Coil/ No Strut top | 2 | FC404934 | \$ Ea |
| I | STRUT - | 40I | MM ADJUSTABLE | |
| | Up to 45mm Lift - Strut Only/ No Coil/ No Strut top | 2 | BM404934 | \$ Ea |



KSWAGEN

/L ENGINES & 3.0L V6 TD ENGINES





| FRONT | | | | | | | | | |
|-----------------------------|---|-----|---------|-----|----|--|--|--|--|
| CONTENT | DESCRIPTION | QTY | PART NO | RRP | | | | | |
| COIL SPRINGS - 4 CYL MODELS | | | | | | | | | |
| | No Accessories | 1 | TDC1063 | \$ | Pr | | | | |
| | Bar or Bar & Winch | 1 | TDC1064 | \$ | Pr | | | | |
| ~~~~ | Bar, Winch, Dual Batteries, Underbody Protection | 1 | TDC1065 | \$ | Pr | | | | |

| REAR | | | | | | | | | | |
|---------|---------------------|-----|---------|-----|----|--|--|--|--|--|
| CONTENT | DESCRIPTION | QTY | PART NO | RRP | | | | | | |
| | LEAF SPRINGS | | | | | | | | | |
| | 0-300kg load | 2 | T88C | \$ | Ea | | | | | |
| | CONSTANT 300kg load | 2 | T88L | \$ | Ea | | | | | |
| | CONSTANT 500kg load | 2 | T88LL | \$ | Ea | | | | | |

| COIL SPRINGS - 3.0L V6 TD | | | | | | |
|---------------------------|---|---|---------|----|----|--|
| | No Accessories | 1 | TDC1064 | \$ | Pr | |
| | Bar or Bar & Winch | 1 | TDC1065 | \$ | Pr | |
| | Bar, Winch, Dual Batteries, Underbody Protection | 1 | TDC1066 | \$ | Pr | |

| LEA | LEAF SPRING FITMENT KIT - FITS T88C | | | | | | | |
|---------|-------------------------------------|---|----------|--|----|----|--|--|
| | Urethane Shackle bushes | | | | | | | |
| | U-Bolts | | | | | | | |
| | Greaseable Shackles | 1 | TDFK-035 | | \$ | Kt | | |
| | Greaseable Pins | | | | | | | |
| TT88888 | Transmission Spacer | | | | | | | |

PRODUCT COMPATIBILITY

TDCA-013 UCAs suit LIFE, STYLE, PANAMERICANA, & AVENTURA Models.

They do not fit CORE models

| LEAF SPRING FITMENT KIT - FITS T88L & T88LL | | | | | | | | |
|---|-------------------------|---|----------|--|----|----|--|--|
| | Urethane Shackle bushes | | | | | | | |
| | U-Bolts | | | | | | | |
| | Greaseable Shackles | 1 | TDFK-036 | | \$ | Kt | | |
| <u>-</u> | Greaseable Pins | | | | | | | |
| TT88888 | Transmission Spacer | | | | | | | |

| UPPER CONTROL ARMS | | | | | | | | |
|--------------------|--------------------|---|----------|----|----|--|--|--|
| UU | Upper Control Arms | 1 | TDCA-013 | \$ | Pr | | | |

Fitment of Tough Dog Upper Control arms to vehicles that have lifts fitted greater than 50mm may suffer from premature ball joint failure due to droop lengths. The use of strut spacers may also affect the performance and longevity of the UCA ball joint due to the limitations of the spherical bearing housing being breached or bound at full suspension droop. There will be no warranty either expressed or implied if the vehicle is used out of legal driving conditions that will include, but is not limited to, jumping of the vehicle.

| AIR ASSIST - BELLOWS AIR BAGS | | | | | | | | |
|--|--------------------------------------|---|----------|----|----|--|--|--|
| 22 | Bellows Bag kit - Standard Height | 1 | TDAA-135 | \$ | Kt | | | |
| | Bellows Bag kit - 45mm lift | 1 | TDAA-136 | \$ | Kt | | | |
| Note: Separate Air Assist components can be viewed on page 14. | | | | | | | | |

| UPPER CONTROL ARMS - REPLACEMENT COMPONENTS | | | | | | | |
|---|--|---|----------|----|----|--|--|
| | Bush Kit to fit one UCA - for TDCA-013 | 1 | TDSK-028 | \$ | Ea | | |
| | Ball joint kit to fit one UCA - for TDCA-013 | 1 | TDSK-029 | \$ | Ea | | |

| UPPER CONTROL ARMS - REPLACEMENT COMPONENTS | | | | | | |
|---|--|---|----------|----|----|--|
| | Bush Kit to fit one UCA - for TDCA-013 | 1 | TDSK-028 | \$ | Ea | |
| | Ball joint kit to fit one UCA - for TDCA-013 | 1 | TDSK-029 | \$ | Ea | |

| FRONT INDIVIDUAL COMPONENTS | | | | | | | |
|-----------------------------|---|---|----------|----|----|--|--|
| Æ 0 | Strut Top excluding Bump Stop & Boot | 2 | FOR-4934 | \$ | Ea | | |
| | Bumpstop & Boot | 2 | DB190/B | \$ | Ea | | |

Note: Fitting the Strut Top (FOR-4934) will require use of the original bumpstop and boot, or purchase of a replacement bumpstop and boot (DB-190B). Contact 4Way Suspension to discuss.

| AIR ASSIST - BELLOWS WIRELESS AIR SYSTEM | | | | | | | | | |
|--|--|---|----------|----|----|--|--|--|--|
| | Wireless Air System Suits Bellows Airbags | 1 | TDAS-001 | \$ | Kt | | | | |

REAR INDIVIDUAL COMPONENTS

| | Urethane Shackle Bush kit | 1 | TDUK-070 | \$ | Kt | |
|--|---|---|------------|----|----|--|
| \cap | U-Bolt kit - Suits T88C only | 2 | TDUB-016 | \$ | Kt | |
| \cap | U-Bolt kit - Suits T88L & LL only | 2 | TDUB-016HD | \$ | Kt | |
| | Greaseable Shackle kit | 1 | TDGS-390 | \$ | Kt | |
| | Greaseable Pin kit | 1 | TDGP-668 | \$ | Kt | |
| T 88888 | Transmission Spacer kit | 1 | TDSP-030 | \$ | Kt | |
| Note: Must be fitted to all lift kits. | | | | | | |
| | Relocation Bracket - IQ. Light LED-Matrix Headlamp Module | 1 | TDSP-031 | \$ | Kt | |

IQ. Light LED-Matrix Headlamp Module

Relocation Bracket must be fitted to STYLE, PANAMERICANA, & AVENTURA models with auto-levelling headlights.

ROCK DOG



ROCK CRAWLING COMPETITION COILOVERS

COILOVER SETUP CAN BE COMPLEX - PLEASE CALL (02) 9672 8899 TO TAILOR A SOLUTION

| COILOVER SETUPS | | | | | |
|-----------------|---|---|---------------------------------|----------|--|
| CONTENT | T PART NO E | | | RRP | |
| | | | SHOCK ABSORBER | | |
| | BMX45305 | 2 | 12" Travel Shock (505/810mm) | \$415 ea | |
| | BMX45356 | 2 | 14" Travel Shock (565/910mm) | \$415 ea | |
| | BMX45406 | 2 | 16" Travel Shock (610/1015mm) | \$415 ea | |
| | COIL SPRINGS | | | | |
| | TDC-BMX160 | 1 | 160lbs Spring | \$250 ea | |
| | TDC-BMX180 | 1 | 180lbs Spring | \$250 ea | |
| | TDC-BMX100 | 1 | 100lbs Tender Coil Springs | \$250 ea | |
| | TDC-BMX180T | 1 | 180lbs Dual Rate (Tapered) Coil | \$250 ea | |
| | Custom Coil Design Available - Contact us on (02) 9672 8899 | | | | |
| COMPONENTS | | | | | |
| | TDUK-2000 | 1 | Urethane Spring Connector | \$43 ea | |
| | TDUK-2001 | 1 | Urethane Protector Sleeve | \$35 ea | |
| | 361321 | 2 | QA1 Heim Joints | \$59 ea | |



THIS PAGE IS INTENTIONALLY BLANK

PROMOTIONAL ITEMS

BROCHURES CORFLUTE SIGNS



BROCHURES



COMPLETE SUSPENSION: CAT-006



FLEET: CAT-001



GVM UPGRADES: CAT-005



AIR ASSIST: CAT-003



ARMOURED: CAT-002

CORFLUTE SIGNS



SUSPENSION: MER-007/3



PRODUCT: MER-007/4



GVM: MER-007/5

PROMOTIONAL ITEMS

OUTDOOR FLAGS IN-STORE DISPLAYS



OUTDOOR FLAGS



IN-STORE DISPLAYS







MDS KIT/WIDE 2



MDS KIT/SLIM 1

FITTING SHEET



PLEASE COMPLETE THIS FORM FOR ALL WARRANTY AND PART RETURN REQUESTS. RETURNED ITEMS NOT ACCOMPANIED BY A FORM WILL EXPERIENCE EXTENSIVE DELAYS IN PROCESSING

| CUSTOMER DETAILS | | | | | | |
|--|----------|--|-----------|--|--|--|
| FITTED BY: | | | DATE | | | |
| OWNER'S NAME | | | YEAR | | | |
| ADDRESS | | | MAKE | | | |
| SUBURB | POSTCODE | | MODEL | | | |
| PHONE NUMBER | | | ODOMETER: | | | |
| EMAIL: | | | COMMENTS: | | | |
| Measurements should be taken from the bottom of the rim to the wheel arch on each corner. In the case of a tray, measure to the same point each time | | | | | | |

BEFORE & AFTER MEASUREMENTS AFTERMARKET FITMENTS BEFORE & AFTER MEASUREMENTS PASSENGER FRONT SIDE DRIVERS FRONT SIDE ORIGINAL HEIGHT HEIGHT AFTER LIFT HEIGHT 500KM SERVICE Yes SHOCK FITTED (P/N) Alloy Steel SPRING FITTED (P/N) Winch......Yes 🗌 No 🔲 Siderails......Yes 🗌 No 🔲 Dual Battery...Yes 🗌 No 🔲 **COMMENTS** Petrol Diesel T/Diesel Manual 🗌 Auto 🗌 Roof Rack....Yes No Steel Alloy **PASSENGER REAR SIDE** Roof Accessories: **DRIVERS REAR SIDE ORIGINAL HEIGHT** Main Fuel Tank Std L/Range **HEIGHT AFTER LIFT** Capacity____ litres
Auxilliary Tank: Yes \[\int No \[\] HEIGHT 500KM SERVICE Rear Accessories Fitted: SHOCK FITTED (P/N) SPRING FITTED (P/N) COMMENTS Total Rear Constant Kg:

CLAIM FORM



WARRANTY & RETURNS

PLEASE COMPLETE THIS FORM FOR ALL WARRANTY AND PART RETURN REQUESTS. RETURNED ITEMS NOT ACCOMPANIED BY A FORM WILL EXPERIENCE **EXTENSIVE DELAYS IN PROCESSING**

| CUSTOMER DETAILS | | | | | |
|------------------|-----|--------------------|----------|------------|--------------|
| NAME: | | | | | |
| ADDRESS: | | | | | |
| SUBURB: | | POS | STCODE: | | |
| | | PURCHASE DET | AILS | | |
| DEALER NAME: | | | | | |
| PURCHASE DATE: | | INV | OICE NO: | | |
| | | VEHICLE DETA | ILS | | |
| YEAR: | | MAKE: | | MODEL: | |
| | | , | | | |
| | | | | | |
| | | ITEM FOR WARRANT | Y/RETURN | | |
| PART NO | ОТА | REASONS FOR RETURN | ı | CREDIT AC. | REPLACE ITEM |
| | | | | | |
| | | | | | |
| | | | | | |
| | | | | | |
| | | | | | |
| | | | | | |
| | | | | | |
| | | | | | |
| | | | | | |
| | | | | | |
| | | | | | |
| | | | | | |
| | | | | | |
| | | | | | |
| | | | | | |
| | | | | | |
| | | | | | |
| | | | | | |
| | | | | | |
| | | | | | |
| | | | | | |
| I | 1 | | | | |

DISCLAIMER FORM



VEHICLES LIFTED MORE THAN 50MM

VEHICLES FITTED WITH A LIFT KIT GREATER THAN 50MM OVER ORIGINAL EQUIPMENT HEIGHT MAY REQUIRE ADDITIONAL CERTIFICATION TO REMAIN FIT FOR REGISTERED USE. CONSULT WITH YOUR DEALER ON THE STEPS TO OBTAIN ENGINEERING CERTIFICATION IN YOUR STATE / TERRITORY.

| CUSTOMER DETAILS | | | | | | |
|------------------|----------|--|-----------|--|--|--|
| FITTED BY: | | | DATE | | | |
| OWNER'S NAME | | | YEAR | | | |
| ADDRESS | | | MAKE | | | |
| SUBURB | POSTCODE | | MODEL | | | |
| PHONE NUMBER | | | ODOMETER: | | | |
| EMAIL: | | | COMMENTS: | | | |

DECLARATION

The suspension components fitted to this vehicle (Registration______) are designed to lift the vehicle by more than 50mm. Vehicles with lifts greater than 50mm may require engineer's approval to continue to be used as a road-registered vehicle. Information on the certification process differs by jurisdiction.

Ensuring continuing compliance with the requirements of registration is the responsibility of the owner or operator of the vehicle and no liability shall be accepted by any other person. Compliance of the vehicle may be undertaken with the assistance of a qualified certifying engineer, at the expense of the vehicle owner.

| SCHEDULE OF PARTS FITTED | | | | | | |
|--------------------------|-------|------|--|--|--|--|
| | FRONT | REAR | | | | |
| SHOCK ABSORBER | | | | | | |
| COIL SPRINGS | | | | | | |
| STEERING STABILIZER | | | | | | |
| PANHARD RODS | | | | | | |
| CASTOR BUSHES/ PLATES | | | | | | |
| TRANSMISSION SPACERS | | | | | | |
| BRAKE HOSES | | | | | | |
| | | | | | | |

| Signed: | Date: |
|---------------|-------|
| Name (Print): | |

DISCLAIMER

4 Way Suspension Products Pty Ltd markets a range of off road products that may require certification from a qualified engineer prior to driving on public roads. The fitment of these items and the operation of the vehicle on public roads or road related areas prior to certification may render the vehicle unroadworthy, and may affect the status of your registration. Please check with the relevant ADR authorities in your state or territory and a qualified engineer.

Details of suitable engineers are provided by the state/territory authority.

PURCHASE ORDER FORM



PLEASE COMPLETE THIS FORM FOR ALL WARRANTY AND PART RETURN REQUESTS. RETURNED ITEMS NOT ACCOMPANIED BY A FORM WILL EXPERIENCE EXTENSIVE DELAYS IN PROCESSING

CUSTOMER DETAILS

| NAME: | | | | DATE: | | |
|------------------|-----------------|---------------------|---------------|---------------------|--------------|---------------|
| ABN NO | | | | STAFF MEMBER: | | |
| ADDRESS: | | | | PHONE NUMBER | | |
| SUBURB | | POSTCODE | | FAX NUMBER: | | |
| PHONE NUMBER | | | | EMAIL | | |
| ; | SHIPPING DETA | AILS - NOTE: MUS | T BE A BUSINI | ESS ADDRESS - NO DR | ROP SHIPPING | |
| ADDRESS | | | | ORDER NUMBER: | | |
| | | | | FREIGHT SERVICE: | STANDARD | AIR / EXPRESS |
| FREIGHT (CIRCLE) | 4WAY DEFAULT | OTHER (SPECIFY): | | FREIGHT A/C NO: | | |
| | | | | | | |
| | SEND | ORDER BY EMAIL | . TO SALES@4 | WAYSUSPENSION.CO | M.AU | |
| | | | | | | |
| | | | | | | |
| | | | | | | |
| | | | | | | |
| | | | | | | |
| | | | | | | |
| | | | | | | |
| | | | | | | |
| | | | | | | |
| | | | | | | |
| | | | | | | |
| | | | | | | |
| | | | | | | |
| | | | | | | |
| | | | | | | |
| | | | | | | |
| | | | | | | |
| | | | | | | |
| | | | | | | |
| | | | | | | |
| | | | | | | |
| | | | | | | |
| | | | | | | |

JOIN THE PACK

READY FOR THE NEXT ADVENTURE!



WWW.TOUGHDOG.COM.AU